

# **SCRUTINY COMMITTEE**

# **AGENDA**

Meeting to be held in the Civic Centre (Committee Room No. 1) on Thursday, 13<sup>th</sup> February, 2014 at 5.30 p.m.

#### Membership

Cllrs, Bonallie, Howe, Kay, T. Martin, Shattock, Tate, Waller and N. Wright

Co-opted Members - Ms A. Blakey, Ms R. Elliott and Ms. H. Harper

ITEM		PAGE
1.	Apologies for Absence	-
2.	Minutes of the last Meeting of the Committee held on 16 <sup>th</sup> January, 2014 (copy attached).	1
3.	Declarations of Interest (including Whipping Declarations)	-
	Part A – Cabinet Referrals and Responses	
4.	Reference from Cabinet 12 <sup>th</sup> February, 2014 – Budget and Service Reports:-	8
	<ul> <li>(A) Collection Fund 2013/2014</li> <li>(B) (i) Capital Programme 2014/15 and Treasury Management Policy and Strategy 2014/2015, including Prudential Indicators for 2014/2015 to 2016/2017</li> </ul>	10 16
	(B) (ii) Revenue Budget and Proposed Council Tax 2014/2015 and Medium Term Financial Strategy 2014/2015 to 2016/2017	112
	Report of the Head of Law and Governance (copy attached).	

Contact: David Noon Principal Governance Services Officer Tel: 561 1008 Email: david.noon@sunderland.gov.uk

Information contained in this agenda can be made available in other languages and formats on request

# Part B – Scrutiny Business

5.	2013 - 2014 School Performance	222
	Report of the Head of Service: Educational Attainment and Lifelong Learning (copy attached).	
6.	Building Participation in Physical Activity, Leisure and Sport	224
	Report of the Executive Director of People Services (copy attached).	
7.	Scrutiny Policy Reviews 2013/14	226
	Report of the Chief Executive (copy attached).	
8.	Member Development Opportunity	277
	Report of the Chief Executive (copy attached).	
9.	Notice of Key Decisions	280
	Report of the Chief Executive (copy attached).	
10.	Annual Work Programme 2013/14	287
	Report of the Chief Executive (copy attached).	
	Part C – Scrutiny Lead Member Update	
11.	Lead Scrutiny Member Update: February 2014	291
	Joint Report of the Lead Scrutiny Members (copy attached).	
	Part D – Health Substantial Variations to Service	
	No items	

### Part E -CCFA/Members Items/Petitions

# 12. Request for Inclusion of Item

298

Report of the Chief Executive (copy attached).

E. WAUGH, Head of Law and Governance, Civic Centre, SUNDERLAND.

5<sup>th</sup> February, 2014.

# At a meeting of the SCRUTINY COMMITTEE held in the CIVIC CENTRE on THURSDAY, 16<sup>TH</sup> JANUARY, 2014 at 5.30 p.m.

#### Present:-

Councillor Tate in the Chair

Councillors Bonallie, Kay, T. Martin, Shattock and N. Wright.

#### Also Present:-

Mr Kevin Morris – Chair of Health Watch

#### Welcome

The Chairman welcomed everyone to the meeting and wished them all a Happy New Year.

#### **Apologies for Absence**

Apologies for absence were submitted to the meeting on behalf of Councillors Howe and Waller.

# Minutes of the last Meeting of the Committee held on 5<sup>th</sup> December, 2013

1. RESOLVED that the minutes of the last meeting of the Scrutiny Committee held on 5<sup>th</sup> December, 2013 (copy circulated), be confirmed and signed as a correct record.

#### **Declarations of Interest (including Whipping Declarations)**

There were no interests declared.

# Reference from Cabinet 15<sup>th</sup> January, 2014 – Revenue Budget 2014/2015 Proposals and Provisional Revenue Support Settlement 2014/2015

The Head of Law and Governance submitted a report (copy circulated), setting out for the advice and consideration of the Committee a report considered by the Cabinet at its meeting held on 15<sup>th</sup> January, 2014, on the provisional budget proposals and Revenue Support Settlement, as the basis for consultation, prior to the receipt of the final Local Government Finance Settlement. Members' views were requested in accordance with the Budget and Policy Framework Procedure Rules.

(For copy reports – see original minutes).

 $Y:\label{thm:committee} Y:\label{thm:committee} Y:\label{thm:comm:committee} Y:\label{thm:comm:committee} Y:\label{thm:comm:comm:comm:comm:comm:comm$ 

Ms. Sonia Tognarelli Head of Financial Resources presented the report and drew member's attention to the stark statistics outlined in paragraph 4.5 which showed that the revenue support grant for Sunderland would reduce by 17.4% for 2014/15 and 27.7% for 2015/16. The funding gap being faced by the Council over the next two financial years was detailed in the table highlighted in paragraph 7 of the report.

In response to an enquiry from Councillor Wright regarding the freeze grant, Ms Tognarelli advised that the grant was made available to Local Authorities who wished to freeze council tax based on a 1% increase. The funding would be built into the spending review baseline for 2014/15 and 2015/16 however there was no clarity as to whether the funding would be made available thereafter.

Councillor Wright noted that cuts were continuing to be made to support services and asked how this would be managed in the context of the massive cuts that had already been made. Ms Tognarelli replied that it was now extremely difficult to make savings in these areas as they had already been heavily targeted. A decision had been made to make proportionate cuts across the board once the issue of business continuity across the whole of the Council had been assessed.

There being no further questions for Ms Tognarelli, the Chairman thanked her for her report and it was :-

2. RESOLVED that the Council be advised that the Scrutiny Committee was satisfied with the information provided on the Revenue Budget proposals and Revenue Support Settlement and had no additional comments to make.

# Reference from Cabinet – 15<sup>th</sup> January, 2014 – Capital Programme – Third Capital Review 2013/2014, Provisional Resources 2014/2015 and Treasury Management Review 2013/2014

The Head of Law and Governance submitted a report (copy circulated) setting out for the advice and consideration of the Committee an extract from the report of the Capital Programme Third Review 2013/2014 including Provisional Resources available for 2014/2015 and Treasury Management Review 2013/14 which detailed two new projects that had been added to the capital programme, which the Cabinet had referred to Council for approval.

(For copy report – see original minutes).

Ms. Sonia Tognarelli, Head of Financial Resources referred the Committee to Appendix A of the report which provided details of the schemes namely the Clean Bus Technology Fund and the Trans Sunderland Cycle Route.

Ms Tognarelli advised that the report was referred to the Scrutiny Committee, for advice and consideration in the context of the inclusion of the two additional schemes for 2013/2014 which were over the £250,000 threshold.

In response to an enquiry from Councillor T. Martin, Ms Tognarelli advised that liabilities in respect of equal pay claims had been fully accounted for and earmarked in the reserves and would not impact on the budget.

 $Y:\label{thm:committee} Y:\label{thm:committee} Y:\label{thm:comm:committee} Y:\label{thm:comm:committee} Y:\label{thm:comm:comm:comm:comm:comm:comm$ 

In response to a query from Councillor Kay in relation to borrowing strategies and the re shaping of debt, Ms Tognarelli informed members that there had been no need to undertake new borrowing as cash balances had been utilised instead. Investments had been made in various areas where rates of return were good.

In reply to a further enquiry from Councillor Kay regarding the condition of the highways and speculation that the budget in this area may be at risk, Ms Tognarelli advised that this would not be the case. Extra government funding had been released with regard to pot holes and it was also a priority for the Council in its Capital programme. Accordingly additional capital resources would be made available for the highway maintenance programme however there would be a rationalisation of revenue expenditure in this area.

Councillor Kay commended members and officers on the Council's track record of financial management. He feared to think what the present position would look like had the Council not had such a fine heritage of treasury management.

Consideration having been given to the Capital Budget scheme variations, it was:-

3. RESOLVED that the Council be advised that the Scrutiny Committee was satisfied with the Capital Budget scheme variations and had no additional comment to make.

#### **Complaints and Feedback**

The Head of Law and Governance submitted a report (copy circulated) which introduced Margaret Douglas, Complaints and Feedback Team Manager who presented the key aspects arising from the Complaints and Feedback Annual Report (a copy of which had been circulated to members under separate cover).

(For copy report – see original minutes)

The joint report was the first since the Council's three complaints functions (Health & Social Care, Corporate and Children's Services) had merged into a single team based within the Commercial and Corporate Services Directorate. Marie Johnston and Beverley Boal were present to assist with any technical questions from members in relation to Adult Services and Children Services respectively. Ms Douglas was pleased to advise Member's that the Council had maintained its unblemished record with regard to Ombudsman complaints which had lasted for over a decade, the only Local Authority in the North East to have done so.

The Complaints and Feedback Team were currently migrating their complaints management system onto Microsoft dynamics which would make the reporting of complaints information easier and make the presentation of the data more meaningful for Members.

Councillor T. Martin welcomed the annual report and was also pleased to read the compliments section. He referred to the growing turn over time in processing the complaints received and asked if this reflected increased pressures on staff following cuts made to Council services. Ms Douglas replied that this was the case. Although

Y:\Governance\Committee\Holding files for email reports etc\Scrutiny Committee\14.02.13\Item 02 - Minutes of the last meeting.doc

the Team continued to seek timely responses from Directorates, if Officers were faced with tackling a complaint or addressing a child protection issue, they would have an easy choice to make.

Councillor N. Wright referred to the sharp increase in the amount of compensation payments made in relation to adult social care and asked if this was a trend or a one off incident. Ms Douglas was confident that it was not a trend. Each year could prove to be very different from the last. This year only £200 had been paid out in compensation however in a previous year, a single complaint had led to a £44,000 pay out.

There being no further questions for Ms. Douglas the Chairman thanked her for her report and it was:-

4. RESOLVED that the report be received and noted.

#### Children and Young People Plan Refresh.

The Executive Director of People's Services submitted a report (copy circulated) which briefed the Committee on work being undertaken to refresh the Children and Young People's Plan (CYPP) together with the consultation process being carried out prior to its submission to the Children's Trust and Council for adoption.

(For copy report – see original minutes).

The Chairman welcomed and introduced Beverley Scanlon, Head of Educational Attainment and Lifelong Learning who outlined the current position of the refresh, the consultation process and how the performance management of the Plan would be undertaken.

Consideration having been given to the mater, it was:-

- RESOLVED that:
  - i) the report and the draft CYPP Refresh be received and noted and;
  - the Children's Scrutiny Panel be commissioned to be consulted on the Committee's behalf in the development of the CYPP refresh.

# Children's Services Scrutiny Panel Referral: Child and Adolescent Mental Health Services (CAMHS) Update.

The Chief Executive submitted a report of the Children's Services Scrutiny Panel (copy circulated) which provided members with the panel's findings and recommendations following its investigation into concerns regarding waiting times for CAMHS Tier 2 and Tier 3 support.

(For copy report – see original minutes).

Nigel Cummings, Scrutiny Officer presented the report advising members that as commissioned by the Scrutiny Committee, the Children's Services Scrutiny Panel,

 $Y:\label{thm:committee} Y:\label{thm:committee} Y:\label{thm:comm:committee} Y:\label{thm:comm:committee} Y:\label{thm:comm:comm:comm:comm:comm:comm$ 

had robustly monitored and challenged officers and partners around the waiting times. This had taken place over a period of 15 months and it has been demonstrated that a number of practices and measures had been put in place to not only tackle the waiting lists but also to ensure that targets were met and service performance enhanced. The members of the panel acknowledged the improvement and progress made by North of Tyne and Wear Foundation Trust (NTW) and the commitment to continued improvement through the initiation of Commissioning for Quality and Innovation target incentives. The Clinical Commissioning Group, NTW and the Council had worked together to ensure that the newly designed service was fit for purpose and robust enough to ensure a consistent level of performance.

Councillor Shattock stated that she found the report really heartening and provided evidence that Scrutiny still worked. She welcomed that NTW appear to be getting on top of the issue but feared that the number of referrals would start to increase as vulnerable families struggled to cope with the changes to the benefits system.

Councillor N. Wright endorsed Councillor Shattock's comments and commended her for bringing the problem to the attention of the Committee in the first instance. She also paid tribute to the Members and Officers of the Children's Services Scrutiny Panel for their work in investigating the Committee's concerns.

Mr Morris highlighted that the report made no mention of how children's experiences of the service had been taken into account as part of the service re design. Mr Cummings reassured Mr Morris that NTW had consulted young people in this regard and that this would be reflected in the annual report prepared by NTW.

6. RESOLVED the report be received and noted and that future monitoring of the CAMHS services be undertaken by the Scrutiny Committee on an annual basis.

#### **Effective Health Scrutiny in Sunderland**

The Chief Executive submitted a report (copy circulated) providing Members with an opportunity to consider the role of the Council's Scrutiny Function in light of the Francis Inquiry into the failure of care at the Mid Staffordshire NHS Foundation Trust.

(For copy report – see original minutes).

Helen Lancaster, Scrutiny Coordinator presented the report and in particular drew members attention to paragraph 3 which highlighted the recommendations in the Francis report relating directly to Health Scrutiny.

Councillor Shattock highlighted as extremely important, the reference in the report that "Scrutiny can be better conducted at arms length rather than as a critical friend"

Councillor Kay commented that despite having the hospital and a walk in centre in his ward, he and members in general remained wholly in the dark about Health Service delivery. This had been a historical situation and he welcomed that members were now in a position to make a mark proactively. He referred to the Health and Social Care Integrated Transformation Fund and suggested that the Scrutiny Committee was involved in the shaping of any bid to use monies from the Fund. Nonnie Crawford, Director of Public Health advised that there was a whole range of

 $Y:\label{lem:committee} Y:\label{lem:committee} Y:\l$ 

work currently being undertaken at the Health and Wellbeing Board including work around the use of pooled monies. It was important to note that the fund did not represent new money.

Ms Tognarelli drew member's attention to the table on page 35 of the agenda papers which showed the allocation of the fund as part of the Provisional Revenue Support Settlement.

Mr Morris suggested that there was a need to improve the flow of information and ensure the reports of individual organisations were readily available so that no one was operating in isolation. Councillor N. Wright asked if there was a simple mechanism for keeping members updated on the matter. Helen Lancaster advised that it was all about a two way flow of information and added that Members would be welcome to attend meetings of the Health and Wellbeing Board or receive an electronic link to the agenda papers. Councillor N. Wright replied that it was not always possible for Scrutiny Committee members to get to the meetings of the Board, given their other commitments. She asked if it was possible to adopt a simple procedure where members received a very brief update on a regular basis.

#### RESOLVED that:-

- i) the report be received and noted;
- ii) the proposed actions for improvement to the scrutiny of health services in Sunderland as outlined in Appendix 1 to the report be endorsed; and
- iii) investigations be made into the most effective way of providing and exchanging information.

#### **Notice of Key Decisions**

The Chief Executive submitted a report (copy circulated) providing Members with an opportunity to consider those items on the Executive's Notice of Key Decisions for the 28 day period from 17<sup>th</sup> December, 2013. A copy of the most recent 28 day notice issued on 14<sup>th</sup> January, 2014, following the publication of the agenda was also tabled for members information.

(For copy report – see original minutes).

The Chairman asked any Members requiring further detail on any of the items included in the notices, to contact the Scrutiny Co-ordinator, Ms. Helen Lancaster for initial assistance. Ms Lancaster advised that following on from discussion at the Scrutiny development day, investigations would be made into providing more information on the notice about the decisions to be made. Where Members had specific queries they should contact her in advance of the Scrutiny Committee in order that further detail could be provided at the meeting which would allow for a better informed view of whether Members needed a report or further information.

8. RESOLVED that the Notice of Key Decisions be received and noted.

#### **Annual Work Programme 2013/14**

The Chief Executive submitted a report (copy circulated) attaching for Members' information, the work programme for the Committee's work being undertaken during the 2013/14 council year.

(For copy report – see original minutes).

9. RESOLVED that the information contained in the work programme be received and noted.

#### **Lead Scrutiny Member Update**

The Lead Scrutiny Members submitted a joint report (copy circulated) providing an update to the Scrutiny Committee regarding the work of each of the six Lead Scrutiny Members and supporting Panels.

Councillor N. Wright referred to the dedicated scrutiny committee budget and suggested that consideration was given as to how the budget was best utilised to commission specific pieces of work, perhaps in conjunction with partners.

(For copy report – see original minutes).

Consideration having been given to the report it was:-

10. RESOLVED that the update of the Lead Scrutiny Members be received and noted.

The Chairman then closed the meeting having thanked Members and Officers for their attendance and contributions to the meeting.

(Signed) R.D. TATE, Chairman.

#### **SCRUTINY COMMITTEE**

#### REFERENCE FROM CABINET – 12 FEBRUARY 2014

#### **BUDGET AND SERVICE REPORTS:**

- (A) COLLECTION FUND 2013/2014
- (B) (i) Capital Programme 2014/2015 and Treasury Management Policy and Strategy 2014/2015, including Prudential Indicators for 2014/2015 to 2016/2017
  - (ii) Revenue Budget and Proposed Council Tax for 2014/2015 and Medium Term Financial Strategy 2014/2015 to 2016/2017

#### Report of the Head of Law and Governance

#### 1. Purpose of Report

- 1.1 To seek the advice and consideration of this Committee on a number of reports considered by Cabinet on 12 February 2014 on the Revenue Budget and Capital Programme for 2014/2015.
- 1.2 Members' views will assist the Council with its service and financial planning arrangements.

# 2. Background and Current Position

- 2.1 The Cabinet, at its meeting on 12 February 2014, gave consideration to a report of the Head of Financial Resources on:
  - (A) The estimated balance of the Collection Fund in respect of Council Tax for 2013/2014 and the amounts available to the Council and its major precepting authorities for use in setting Council Tax levels for 2014/2015 (attached at Appendix A).

and joint reports of the Chief Executive and Head of Financial Resources on:

- (B) (i) Capital Programme 2014/2015 and Treasury Management Policy and Strategy 2014/2015, including Prudential Indicators for 2014/2015 to 2016/2017 (attached at Appendix B).
  - (ii) Revenue Budget and Proposed Council Tax for 2014/2015 and Medium Term Financial Strategy 2014/2015 to 2016/2017 (attached at Appendix C).

- 2.2 Copies of the 12 February 2014 Cabinet agenda have been circulated to all Members of the Council. Recommendations from the meeting will be reported orally to the Scrutiny Committee.
- 2.3 In accordance with the Council's Budget and Policy Framework the reports are referred to this Committee for further advice and consideration.
- 2.4 Members will recall that at their meeting on 10 October 2013 the Scrutiny Committee endorsed the budget consultation strategy and framework as set out in a report to Cabinet on the 9 October 2013.

#### 3. Conclusion

3.1 The report is referred to this Committee for advice and consideration. The comments of this Committee will be reported to the Council meeting on 5 March 2014.

#### 4. Recommendation

4.1 The Scrutiny Committee is invited to give further advice and consideration to Council on the budget and service reports set out in this report.

#### 5. **Background Papers**

- 5.1 Cabinet Agenda, 12 February 2014.
- 5.2 Copies of the Cabinet Agenda are available for inspection from the Head of Law and Governance or can be viewed on-line at:-

Officer:

Contact Dave Smith 0191 561 1112

Sonia Tognarelli 0191 561 1851

Dave.smith@sunderland.gov.uk Sonia.tognarelli@sunderland.gov.uk Elaine.waugh@sunderland.gov.uk

Elaine Waugh 0191 561 1053

## **CABINET MEETING – 12 FEBRUARY 2014**

#### **EXECUTIVE SUMMARY SHEET- PART 1**

#### Title of Report:

Collection Fund 2013/2014

#### Author(s):

Head of Financial Resources

#### **Purpose of Report:**

This report advises Cabinet of the estimated balance on the Collection Fund in respect of Council Tax, for 2013/2014 and the amounts available to the Council and its major precepting authorities for use in setting Council Tax levels for 2014/2015.

#### **Description of Decision:**

Members are requested to note the overall positive position in relation to the Council Tax element of the Collection Fund for 2013/2014, and the surplus of £500,000 which will be taken into account when setting the Council Tax level for the Council for 2014/2015.

**Is the decision consistent with the Budget/Policy Framework?** No, the decision forms part of the budget setting process for 2013/2014.

# If not, Council approval is required to change the Budget/Policy Framework Suggested reason(s) for Decision:

Estimating the Collection Fund balance in respect of Council tax, available at the end of 2013/2014 for use in setting the Council Tax for 2014/2015 is a legal requirement, which the Council must fulfil, based on information available to it as at 15<sup>th</sup> January, each year.

The Council also has an obligation to notify its major precepting authorities of the estimated surplus or deficit on the Collection Fund in respect of Council Tax, within 7 working days of when this calculation has been made.

Alternative options to be considered and recommended to be rejected: Not applicable as the report is for information only.

Is this a "Key Decision" as defined in the Constitution? Yes	Scrutiny Committee
Is it included in the 28 Day Notice of Decisions? Yes	

# Cabinet Meeting – 12<sup>th</sup> February 2014

#### Collection Fund 2013/2014

#### **Report of the Head of Financial Resources**

# 1. Purpose of Report

1.1 This report advises Cabinet of the estimated balance on the Collection Fund, in respect of Council Tax, for 2013/2014 and the amounts available to the Council and its major precepting authorities for use in setting Council Tax levels for 2014/2015.

## 2. Description of Decision (Recommendation)

2.1 Members are requested to note the position in relation to the Council Tax element of the Collection Fund for 2013/2014 and the surplus of £500,000 which will be taken into account when setting the Council Tax level for the Council for 2014/2015.

#### 3. Background Information

3.1 Following the introduction of the Retained Business Rates mechanism for funding local government from April 2013, the Collection Fund comprises two elements - Council Tax element and Business Rates element.

#### 3.2 Council Tax

- 3.2.1 The Local Authorities (Funds) (England) Regulations 1992 made under Section 99 of the Local Government Act 1988, require that billing authorities inform their relevant major precepting authorities of the amount of any estimated surplus or deficit on the Council tax element of their Collection Fund at 31st March.
- 3.2.2 The estimate is to be made on 15th January or if that is not a working day, the next such day, in accordance with prescribed rules.
- 3.2.3 Major precepting authorities are to be notified of the estimated surplus or deficit within 7 working days of the estimate being made.
- 3.2.4 The amount of any surplus or deficit, which the billing authority estimates on its Collection Fund in respect of Council Tax, as at 31st March is shared by the billing authority and the major precepting authorities in proportion to their respective demands upon the Collection Fund. The amount which is estimated will be taken into account by those authorities in calculating their basic amounts of Council Tax for the following year. The estimated surplus or deficit at 31st March 2014 will therefore be taken into account in setting the Council Tax for 2014/2015.

- 3.2.5 The sums calculated in accordance with paragraphs 3.2.1 to 3.2.4 above are not to be taken into account by authorities in calculating their budget levels, but are to be taken into account when calculating the basic amounts of Council Tax for 2014/2015.
- 3.2.6 Details in respect of the forecast surplus on the Council Tax element of the collection fund are set out at section 4.1.
- 3.3 Business Rates
- 3.3.1 The Non Domestic Rating (Rates Retention) Regulations 2013, requires the estimated surplus or deficit in respect to the Business Rates element of the Collection Fund to be calculated and submitted to Government by the 31<sup>st</sup> January each year. This calculation, and the allocation of respective shares to central government, the Council and the Tyne and Wear Fire and Rescue Authority forms part of the NNDR1 form which was submitted to Government on 31<sup>st</sup> January 2014 in accordance with the regulations.
- 3.3.2 The final NNDR1 form is included within the Revenue Budget and Proposed Council Tax for 2014/2015 report set out elsewhere on this agenda.

#### 4. Collection Fund 2013/2014 - Council Tax Element

- 4.1 The surplus on the Council Tax element of the Collection Fund as at 31st March 2013, reported as part of the Statement of Accounts for 2012/2013, was £2.339m.
- 4.2 It was agreed, in a report to Cabinet on the 13th February 2013, that the Council would use some of the projected surplus on the Council Tax element of the Collection Fund at 31st March 2013 as follows:

	~
Council Tax	
Sunderland City Council	500,000
Police and Crime Commissioner for Northumbria (PCCN)	35,280
Tyne and Wear Fire and Rescue Authority	30,844
·	566,124

These sums were consequently taken into account when setting the Council Tax for 2013/2014 by the Council and its precepting authorities.

4.3 On the basis of current collection rates and the recovery of Council Tax arrears, it is estimated that the surplus on the Collection Fund, in respect of Council Tax, as at 31st March 2014 will be £2.120m. The sum of £567,359 is therefore proposed to be used in 2014/2015 as a prudent measure with any remaining actual surplus to be used in future years. The amount of £567,359 is to be shared as follows:

	£
Sunderland City Council, (Billing Authority)	500,000
Precepting Authorities:	
Police and Crime Commissioner for Northumbria (PCCN)	36,515
Tyne and Wear Fire and Rescue Authority	30,844
	567,359

The major precepting authorities have been informed of the position.

- 4.4 The sum of £500,000 has been taken into consideration in resourcing the Council's Revenue Budget for 2014/2015.
- 4.5 This positive position reflects the continued strong focus on Council Tax collection, continuous improvement in systems and processes and wider proactive initiatives to address Welfare Reform challenges.

#### 5. Reasons for Decision

- 5.1 Estimating the Collection Fund balance, in respect of Council tax, available in 2013/2014 for use in setting the Council Tax for 2014/2015 is a legal requirement, which the Council must carry out, based on information available to it as at 15<sup>th</sup> January of each year.
- 5.2 The Council also has an obligation to notify its major precepting authorities of the estimated surplus or deficit on the Collection Fund, in respect of Council tax, within 7 working days of when this calculation has been made.
- 6. Alternative options to be considered and recommended to be rejected
- 6.1 Not applicable as the report is for information only.

#### 7. Background Papers

Council Report 29<sup>th</sup> January 2014 – Business Rates Income Forecast 2014/2015 and Projected Business Rates Income Outturn 2013/2014.

Page 15 of 299

#### **CABINET MEETING – 12 FEBRUARY 2014**

#### **EXECUTIVE SUMMARY SHEET – PART I**

### Title of Report:

Capital Programme 2014/2015 and Treasury Management Policy and Strategy 2014/2015, including Prudential Indicators for 2014/2015 to 2016/2017.

#### Author:

Chief Executive and Head of Financial Resources

#### Purpose of Report:

To update Cabinet on the level of capital resources and commitments for the forthcoming financial year and seek a recommendation to Council to the overall Capital Programme 2014/2015 and the Treasury Management Policy and Strategy (including both borrowing and investment strategies) for 2014/2015 and to approve the Prudential Indicators for 2014/2015 to 2016/2017.

# **Description of Decision:**

Cabinet is requested to recommend to Council approval of:

- the proposed Capital Programme for 2014/2015
- the Treasury Management Policy and Strategy for 2014/2015 (including specifically the Annual Borrowing and Investment Strategies)
- the Prudential Indicators for 2014/2015 to 2016/2017
- the Minimum Revenue Provision Statement for 2014/2015.

# Is the decision consistent with the Budget/Policy Framework?

No – this report is integral in reviewing and amending the Budget and Policy Framework.

#### If not, Council approval is required to change the Budget/Policy Framework

#### Suggested reason(s) for Decision:

To comply with statutory requirements.

#### Alternative options to be considered and recommended to be rejected:

No alternatives are submitted for Cabinet consideration.

# Impacts analysed:

**Privacy** Sustainability Χ Χ **Equality** Χ **Crime and Disorder** 

Is this a "Key Decision" as defined in the Constitution? Yes

Is it included in the 28 day Notice of

Decisions? Yes **Scrutiny Committee** 

F	Page 17 of 299
	-

#### Cabinet - 12th February 2014

Capital Programme 2014/2015 and Treasury Management Policy and Strategy 2014/2015, including Prudential Indicators for 2014/2015 to 2016/2017.

# Report of the Chief Executive and Head of Financial Resources

#### 1. Purpose of the Report

1.1 To update Cabinet on the level of capital resources and commitments for the forthcoming financial year and seek a recommendation to Council to the overall Capital Programme 2014/2015 and the Treasury Management Policy and Strategy for 2014/2015 (including both borrowing and investment strategies) and to set the Prudential Indicators for 2014/2015 to 2016/2017.

#### 2. **Description of Decision**

- 2.1 Cabinet is requested to recommend to Council approval of:
  - the proposed Capital Programme for 2014/2015
  - the Treasury Management Policy and Strategy for 2014/2015 (including specifically the Annual Borrowing and Investment Strategies)
  - the Prudential Indicators for 2014/2015 to 2016/2017
  - the Minimum Revenue Provision Statement for 2014/2015.

#### 3. **Capital Programme 2014/2015**

#### General

3.1 The proposed Capital Programme for 2014/2015 reflects both the drive to deliver on the aims and priorities set out in the Economic Master Plan as well as the Council's increasingly commercial approach to secure capital investment in the City in order to secure growth and jobs. The total programme proposed amounts to £80.722m as set out below:

	Capital Programme 2014/2015
	£m
Children's Services	6.287
Transport	22.943
Health, Housing and Adult Services (HHA)	6.257
Other Services	45.235
Total	80.722

3.2 Members will be aware that the Council has committed resources towards a substantial capital programme spanning a five year period. Therefore the 2014/2015 programme reflects ongoing capital scheme commitments from previous years of £63.011m as set out in Appendix 1 and new starts of £17.711m.

The details of the full Capital Programme for 2014/2015 are included as Appendix 3 and the proposed new starts are set out in Appendix 2. The rest of this section of the report covers proposals for new starts in more detail.

#### 3.3 Local Asset Backed Vehicle

In addition to the above directly funded capital schemes the Council has also approved the creation of a Local Asset Backed Vehicle and has recently approved the preferred bidder for the Sunderland Delivery Vehicle (SDV) partner. This will utilise the Council's asset base, the partner's equity funding, capacity and expertise plus proposed third party finance, and is a substantial long term financial commitment by the Council, to deliver major economic and regeneration benefits to the City in accordance with the key objectives of the Economic Masterplan.

#### **Resources Available for new Starts**

#### **Resources - Grants**

3.4 As reported to Cabinet in January 2014 resources have been allocated regarding Education, Transport, Communities and Local Government, and Health Government Grants on the basis of their specific government funding approvals and other service specific resources.

The table below details Government Grants announced for 2013/2014 onwards.

	2013-14	2014-15	2015-16
	£000s	£000s	£000s
Highways Capital Maintenance *	3,397	3,052	
Highways Integrated Transport	2,141	3,011	
Local Pinch Point		1,169	
Regional Growth Fund		5,440	1,700
Nexus - Public Transport	187	450	
Total Transport	5,725	13,122	1,700
Education Capital Maintenance	2,541	2,225	
Education Basic Need	805	805	508
Schools Devolved Funding	597	504	
Two Year Old Offer	553		
Universal Infant Free School Meals		443	
Total Education**	4,496	3,977	508
Department of Health***	843	860	873
CLG – Disabled Facilities Grant***	1,422	1,467	1,787
Total Government Grants	12,486	19,426	4,868

<sup>\*</sup> The Highways Capital Maintenance Grant includes additional one off funding of £0.804m (£0.520m in 2013/2014 and £0.284m in 2014/2015) allocated in the Chancellor's Autumn Statement on 5<sup>th</sup> December 2012, for which the Council must publish a short statement on its website at the end of each financial year setting out what and where this additional funding has been spent and how it has complemented planned highways capital expenditure.

#### Resources - Capital Receipts and Reserves

3.5 There has been a significant drop in value and market interest since the economic downturn. To mitigate this impact the Council has adopted an incremental (but prudent) approach of undertaking more prudential borrowing to fund capital schemes where ongoing costs are affordable and sustainable.

As part of its property rationalisation programme the Council is marketing sites when it is felt to be the appropriate time in order to achieve best value to and help support operational efficiencies. Following a review of capital receipts and existing reserves at this stage it is proposed that £0.580m capital receipts and £3.580m reserves are used to support the capital programme (£2.190m in 2014/2015 and £1.970m in future years).

Any further capital receipts from asset sales will be used to support the Council's capital programme in future years as appropriate.

#### Resources – Revenue Budget

3.6 Revenue resources available to support new starts in 2015/2016 amount to £0.570m which will be used to support the Council's Disabled Facilities Grants programme.

#### Resources – Borrowing

3.7 In addition to the above the Council has some flexibility in funding its capital programme through the use of prudential borrowing.

The budget includes prudent provision for capital financing charges that may arise from an additional £4.770m of prudential borrowing (£1.270m in 2014/2015 and £3.500m from 2015/2016) and a further provision is made within capital financing charges for further schemes that may progress subject to development of a detailed business case. However, it is important to note that much of this investment is anticipated to be recouped through commercial arrangements over time and some investments are linked to the generation of savings to support the revenue budget.

#### Detailed Proposals for New Starts and Capital Programme 2014/2015

3.8 Since the January 2014 Cabinet meeting, consultation with the appropriate Cabinet Portfolio Holders has been undertaken on priorities for new starts taking into consideration available resources. The table below sets out a summary position for 2014/2015 in respect of new starts, and continuing commitments are detailed in Appendix 1. Full details of all proposed new capital projects to be included in the Council's 2014/2015 capital programme are detailed in Appendix 2. Part of Education capital funding for 2014/2015 onwards has not yet been allocated by Government and therefore actual grant awarded will be added to the capital programme and reported to Cabinet once details become known.

<sup>\*\*</sup> In addition the Department for Education had announced funding of £0.797m in 2013/2014 for which Voluntary Aided schools will have direct responsibility.

<sup>\*\*\*</sup> From 2015/2016 Department of Health Grant and Disabled Facilities Grant will be part of the Better Care Fund following transfer of responsibilities from the NHS to local authorities .

In drawing up the Other Services capital programme new starts for 2014/2015 account was taken of the investment priorities to support meeting Economic Masterplan aims which support regeneration, service and community priorities whilst harnessing commercial opportunities. The following major schemes are proposed as new starts in respect of the capital programme for 2014/2015 with further details set out in Appendix 2.

	Total Capital	Spend
	Programme	2014/2015
Project		
	£m	£m
Children's Services Schemes	5.018	0.750
Transport Schemes	12.322	10.622
Health, Housing & Adults Schemes	5.856	2.496
Strategic Land Acquisitions	2.000	1.000
Community Infrastructure Improvements	2.500	0.000
Port Dock Gates	0.270	0.270
IT Developments	1.000	1.000
Flood & Extreme Weather Mitigation Works	0.500	0.500
Fleet Replacement	1.560	0.490
Replacement of Cremators	0.900	0.000
Safety Fencing Replacement	0.200	0.200
Play Schemes	0.383	0.383
Total New Starts	32.509	17.711

It is important to note that some capital schemes included in the table above will be subject to funding bids which are being developed. Planned funding sources for individual capital schemes may be altered but funding will be allocated to projects in order to achieve best value to the Council and the capital programme will continue to be prudent, affordable, and sustainable into future years and within overall borrowing limits whilst still retaining flexibility.

The recommended Capital Programme is included in full as Appendix 3 to this report.

#### **Further Reports**

3.9 In accordance with the Council's Constitution, prior to commencement of projects, details of all new schemes must be subject to a full capital investment appraisal. Those schemes with an estimated cost in excess of £0.250m must be reported for approval to Cabinet whilst for those schemes below £0.250m consultation must take place with the relevant Cabinet Portfolio Holder in advance of delegated decisions being taken to implement these schemes.

#### 4. Prudential Framework and Code

4.1 One of the principal features of the Local Government Act 2003 is to provide the primary legislative framework to introduce a prudential regime for the control of Local Authority capital expenditure. The regime relies upon both secondary legislation in the form of regulations, and a prudential code issued

- and maintained by the Chartered Institute of Public Finance and Accountancy (CIPFA). The Prudential Code was reported to Council in March 2004.
- 4.2 Under the prudential framework local authorities are free to borrow without specific government consent if they can afford to service the debt without extra government support. The basic principle is that authorities are free to invest as long as their capital spending plans are affordable, sustainable and prudent. This allows the Council the freedom to manage and control its capital programme and how it is financed. The key elements of control and management of capital finance are through:
  - capital expenditure plans the Council's Capital Programme;
  - external debt how the Council proposes to fund its Capital Programme;
  - treasury management the management of the Council's investments, cash flows, banking, money market and capital market transactions, the effective control of risks associated with those activities and the pursuit of optimum performance consistent with those risks.
- 4.3 All authorities must follow the latest prudential code published by CIPFA. This involves setting various prudential limits and indicators that must be approved by the Council before the start of the relevant financial year as part of their budget setting process. The prudential and treasury management indicators have been prepared for the financial year 2014/2015, taking into account all matters specified in the code. Regular monitoring will take place during the year and reports made to Cabinet to show the council's performance and compliance with these indicators as part of the quarterly capital review reports as appropriate.
- 4.4 All of the indicators together with background information to these indicators and what they are seeking to assess, are detailed in Appendix 4 in full compliance with the code.
- 4.5 Regulations came into force on 31<sup>st</sup> March 2008 revoking secondary legislation to make a Minimum Revenue Provision (MRP) charge to the revenue account for the repayment of debt associated with expenditure incurred on capital assets. The legislation was replaced with a new duty for local authorities to set, each year, an amount of MRP it considers prudent. It also recommends that an annual statement of its policy on making a MRP in respect of the following financial year is submitted to full Council for approval.
- 4.6 The recommended Minimum Revenue Provision Statement for 2014/2015 for the Council is set out in Section 1.9 a) to d) of Appendix 5.

#### 5. Treasury Management

#### 5.1 **General**

Treasury Management is defined as "the management of the local authority's investments and cash flows, its banking, money market and capital market transactions; the effective control of the risks associated with those activities; and the pursuit of optimum performance consistent with those risks."

#### 5.2 **Statutory requirements**

The Local Government Act 2003 (the Act) requires the Council to adopt a Treasury Management Policy Statement (detailed in Appendix 6) and to set out its Treasury Management Strategy comprising the Council's strategy for borrowing and the Council's policies for managing its investments, and giving priority to the security and liquidity of those investments (set out in Appendix 7).

The Department of Communities and Local Government issued revised investment guidance which came into effect from 1 April 2010 and the Chartered Institute of Public Finance and Accountancy (CIPFA) updated its Treasury Management in the Public Services Code of Practice in November 2011.

#### 5.3 CIPFA Code of Practice requirements

The Council continues to fully adopt and to re-affirm annually its adhererance to the updated CIPFA Code of Practice on Treasury Management..

The primary requirements of the Code include:

- The Council will create and maintain, as the cornerstones for effective treasury management:
  - a treasury management policy statement, stating the policies, objectives and approach to risk management of its treasury management activities;
  - suitable treasury management practices (TMP's), setting out the manner in which the organisation will seek to achieve those policies and objectives, and prescribing how it will manage and control those activities.
     The content of the policy statement is detailed in Appendix 6 and the TMP's follow the recommendations contained in Sections 6 and 7 of the Code, subject only to minor variations where necessary to reflect the particular circumstances of the Council and these do not result in the Council deviating from the Code's key principles.
- 2. The Council will receive reports on treasury management policies, practices and activities, including, as a minimum, an annual strategy and plan in advance of the year ahead, a mid-year review and an annual report after its close, in the form prescribed in its TMP's.
- 3. The Council delegates responsibility for the implementation and regular monitoring of its treasury management policies and practices to Cabinet, and for the execution and administration of treasury management decisions to the Head of Financial Resources, who acts in accordance with the organisation's Policy Statement, TMP's and CIPFA's Standard of Professional Practice on Treasury Management.
- 4. The Council's Audit and Governance Committee is responsible for ensuring effective scrutiny of the treasury management strategy and policies.

# 5.4 Treasury Management Strategy Statement for 2014/2015

- 5.4.1 The Treasury Management Strategy Statement comprises a Borrowing and an Investment Strategy. These set out the Council's policies for managing its borrowing and investments in 2014/2015.
- 5.4.2 There are however no major changes being proposed to the overall Treasury Management Strategy in 2014/2015 which maintains the careful and prudent approach adopted by the Council in previous years. Particular areas that inform the strategy include the extent of potential borrowing included in the Council's capital programme, the availability of borrowing, and the current and forecast global and UK economic positions, in particular forecasts relating to interest rates and security of investments.
- 5.4.3 The proposed Treasury Management Strategy Statement for 2014/2015 is set out in Appendix 7 and is based upon the views of the Head of Financial Resources, supplemented with money market data, market information and leading market forecasts and views provided by the Council's treasury adviser, Capita Asset Services.
- 5.4.4 The strategy is subject to regular review to ensure compliance to the agreed treasury management strategy and that the strategy adapts to changing financial markets as appropriate. The Council's performance for 2013/2014 using the prudent treasury management strategy adopted shows that the current average rate of borrowing at 3.48% is low in comparison with other local authorities whilst the current rate earned on investments at 1.05% is higher than the benchmark rate of 0.36%. Market conditions are also under constant review so that the Council can take a view on the optimum time to carry out further borrowing or debt rescheduling.

#### 6. Reasons for Decision

6.1 To comply with statutory requirements.

#### 7. Alternative Options

7.1 No alternative options are proposed.

#### 8. Impact Analysis

8.1 Impact assessments will be undertaken by Directorates to ensure programmes are delivered within budget.

#### 9. List of Appendices

9.1 Appendix 1 – Capital Commitments into 2014/2015

Appendix 2 - Capital Programme 2014/2015 New Starts

Appendix 3 – Capital Programme 2013/2014 to 2017/2018

Appendix 4 – Prudential and Treasury indicators 2014/2015 to 2016/2017

Appendix 5 – Minimum Revenue Provision Policy Statement 2014/2015

Appendix 6 - Treasury Management Policy Statement

Appendix 7 – Treasury Management Strategy Statement for 2014/2015

Appendix 1

Appendix		
	Capital Commitments into 2014/2015	
	£m	
Children's Services Schemes	5.537	
Transport Schemes	12.321	
Health, Housing & Adults Schemes	3.761	
St Mary's Boulevard & City Square	3.935	
Seafront Developments	1.880	
Roker Pier and Lighthouse	0.938	
Washington Leisure Centre	8.052	
Port Infrastructure & Invest to save works	1.513	
Parks Improvement Programme	0.925	
St Peter's Public Realm	1.218	
Enterprise Zone Infrastructure	5.873	
Investment Corridors	2.442	
Property Planned Capital Maintenance	1.400	
Provision for Economic Development	0.690	
Flood & Extreme Weather Mitigation Works	0.530	
Community Infrastructure Improvements	2.500	
Sunderland Railway Station Contribution	3.000	
Other Schemes	6.496	
Total	63.011	

#### 1.0 Children's Services Capital Proposals 2014/2015

1.1

The table below details the Children's Services Government Grants announced for 2013/2014 onwards.

	2013-14 £'000	2014-15 £'000	2015-16 £'000	2016-17 £'000
Education Capital Maintenance	2,541	2,225		
Education Basic Need	805	805	508	533
Schools Devolved Funding	603	504		
Two Year Old Offer	553			
Universal Infant Free School Meals		443		
Total Children's Services	4,502	3,977	508	533

# 1.2 Proposals for Children's Services Capital Programme New Starts 2014/2015

There is projected to be £9.003m Education Capital grants funding (Capital Maintenance and Basic Needs) that will be available from 2014/2015 for School Asset Management Priorities. This consists of £5.973m from allocations projected to be brought-forward from 2013/2014, and £3.030m new 2014/2015 allocations. In addition, there is Basic Needs allocations confirmed for 2015/2016 and 2016/2017 totalling £1.041m. The voluntary-aided sector is allocated a share of grant funding based on pupil numbers, and reflecting the governors' 10 per cent contribution and eligibility for VAT for Capital Maintenance. Funding is held back centrally for academies which mean that there is no call on the capital maintenance funds allocated to Local Authority schools. Details below show current proposals from the new grant allocations as well as the projected grant allocation brought forward from previous years, but excluding the Schools Devolved Capital grant from which schools will determine their own priorities from their allocations. Further proposals may arise during the year as other essential works emerge to meet key priorities.

#### Priority Schools Building Programme (PSBP) - £0.850m

1.2.2 In October 2011 the Council submitted bids for five schools (2 secondary and 3 primary schools) to the Priority Schools Build Programme (PSBP). Cabinet approved the submission on 5<sup>th</sup> October 2011. Schools in the programme can be funded in one of two ways. Either through Direct Grant or through a Private Finance Initiative (PFI) with the schools split into 'Batches' to reflect the funding stream they are to access. Sunderland has two schools (Usworth Grange Primary School and St Anthony's RC VA Academy) to be funded through the Direct Grant with the remaining three schools (Shiney Row Primary School, Hylton Castle Primary School and Hetton School) funded through PFI. These schools have been identified as in the worst condition and in greatest need of capital redevelopment. All schools will be new builds.

- 1.2.3 For those schools in the PFI 'Batch', there is a requirement that Schools must accept being part of a long-term (approximately 27 year) private finance arrangement including Hard / Soft Facilities Management (FM). This includes a requirement for schools to make a contribution to the annual revenue payment. The cost per square metre is to be determined but it is currently estimated that the increased facilities management requirement involved in the programme is likely to cost an additional £0.2m per annum for a secondary school and for an average sized primary school £0.060m revenue spend per annum (there will be no additional contractual FM requirement made of Usworth Grange Primary School). As it would be extremely difficult for individual schools to meet this additional cost pressure an alternative way of funding the shortfall for the schools involved would be an increased allocation from the overall Dedicated Schools Grant (DSG). This would be an additional call on the DSG which would be effectively 'top-sliced' before schools receive their individual allocations. The Schools Forum agreed this proposal in principle at its 15<sup>th</sup> September 2011 meeting. Proposed changes to the schools funding formula means that the mechanism to do this must be revisited, although the principle is still in place.
- 1.2.4 It is proposed that 'setting up allowances' for furniture and ICT infrastructure are provided to the maintained schools in the programme through the Children's Services Capital Programme. These are not covered through PFI funding and will be funded by Capital Maintenance and/or Basic Need grants. The amount proposed is £0,325m for Hetton School and £0.175m for each of the three primary schools within the programme, or £0.850m in total.
- 1.2.5 This represents an overall increase of £0.1m in the amount approved in 2013/2014. It is in response to unforeseen costs involved with the overall build of the school, such as at Usworth Grange Primary where the school has been required to fund elements of the build that were considered desirable by the school to facilitate management and delivery of the curriculum but considered out of scope by the DFE.
- 1.2.6 Development of the PSBP schools is progressing following a period of delay. The build at Usworth Grange has now commenced, with SRM the appointed contractor, while Hetton School has been selected as a 'First School' and will lead the development of the schools in the PFI batch. Three firms are currently under consideration for the city's PFI batch of schools.

#### **Basic Need**

- 1.2.7 Sunderland City Council remains the responsible body for the city's Basic Need funding. This funding is for all publicly funded schools in the city (including Academies and VA schools). Basic Need funding, although not ring fenced, is intended to ensure additional school places can be provided where needed.
- 1.2.8 Cabinet has already agreed proposed works at Easington Lane Primary School of £0.650m and Biddick Primary School of £0.450m that respond to the need for additional primary school places in Hetton and Washington. These works will be completed in 2013/2014. The Council, working with partners, has identified the following additional works as priority for the 2013/2014 – 2014/2015 funding cycle.

#### Lambton Primary School - £0.350m in 2013/2014 -2014/2015

- 1.2.9 The increase in primary aged pupil numbers in Washington has required the local authority, working with local schools in the planning area, to seek a number of additional places in order to ensure there are sufficient school places to meet demand in coming years.
- 1.2.10 In March 2013, following a temporary PAN increase at Biddick Primary School, the PAN at the school for reception aged children was raised permanently from 30 to 45. This came in to place in September 2013. This increase has mitigated the undersupply of places in Washington and forms part of the local authority's strategy to ensure there are sufficient school places in the area.
- 1.2.11 Long term projections identify further increase in the demand for places in Washington. It is anticipated that as many as 50 additional places could be required to accommodate demand for the 2014/2015 reception cohort. This will be further exacerbated as the housing developments at Teal Farm and Emerson House mature. For this reason the local authority, following consultation with Washington Schools, has proposed a PAN increase at Lambton Primary School for 2014/2015 from 30 to 60 reception places. Additional sufficiency review is ongoing as the 2014/2015 primary preference period for primary school places continues.
- 1.2.12 As a result of the agreed pupil admission number increase it will be necessary to increase the current school capacity to 420. Work has already been successfully completed to increase the capacity of the Key Stage 1 accommodation. A further phase of development is now needed to increase the accommodation requirements in Key Stage 2 and be completed by September 2014.
- 1.2.13 The required works are estimated to cost in the region of £0.350m. Costs will be met from Children's Services Basic Need allocation provided by the Department for Education to the local authority to address its need for additional school places.

#### Barbara Priestman Special School - £0.850m in 2013/2014 - 2014/2015

- 1.2.14 Barbara Priestman Special School has been identified as having significant capacity issues. The Council has evaluated the capacity required by the school to house the current number of pupils on roll (120) against both the PSBP floor space ratio and the previous net capacity evaluation tools used under BSF. On both occasions the class space available has been identified as insufficient to meet the current needs of the school.
- 1.2.15 To increase the school footprint to meet current space standards the existing school footprint will need to undergo both extension and alteration. The Council is proposing that this occurs in three phases. Phase 1 involves the creation of a new teaching block for pupils aged 16-19. Phase 2 and 3 would involve a series of internal alterations and adaptations to the existing estate in order to provide

- additional class bases and greater teaching space for up to 80 pupils aged 11 16.
- 1.2.16 The estimated value for the full scale of works at Barbara Priestman is £1.8m £1.95m. Given the impact that this would have on the wider Basic Need budget it was agreed in 2012/2013 that Phase 1 was to be completed during 2013/2014 through Basic Need funding with further discussions with the Ascent Academies Trust identifying the funding relationship and process for any additional phases of the programme. The value of Phase 1 is estimated at £0.65m
- 1.2.17 Procurement has now commenced on the Phase 1 development. Following discussions between the academy trust and local authority officers the Academy has agreed to submit a bid of £1m to the DfE's Academy Capital Maintenance Fund. This allows for Academies to submit bids of up to £4m for capital to resolve identified priorities relating to condition and overcrowding. Any development would need to be completed by 2014/2015. Given that the additional floor space from the development would contribute to the potential to increase the overall capacity of the Academy, and that the assessment criteria published by the DfE gives priority to bids demonstrating the ability to draw on alternative funding, it is proposed that the local authority contribute a further £0.2m to this project, with the Academy Trust contributing £0.1m with total funding at £1.3m for the remaining phases of the project. It is recognised that the £0.2m provided by the council is dependent on the Academy Trust securing the remaining £1.1m from the DfE or an alternative source.

### SEN Provision - Columbia Grange School - £0.150m - £0.300m

- 1.2.18 Pressure on primary school places for young people with ASD for whom a mainstream school placement is deemed unsuitable has increased across Sunderland. In recent years the local authority, working with local primary and secondary schools, has increased the range of provision available to pupils with special educational needs through the development of resourced provision at Farringdon Academy, Biddick Sports Academy and Oxclose Village Primary School but there is still demand for additional resource within the specialist primary sector.
- 1.2.19 The creation of additional capacity at Columbia Grange Primary School would mitigate the undersupply of specialist ASD places in the primary sector. Discussions with the school and governing body are at an initial stage but a proposal is under development for cabinet consideration that would see between 10 20 primary places created across all age ranges at the school. Previous works indicate that an estimated £0.150m £0.300m will be required to carry out the required works. This will be funded through Basic Need Funding.
- 1.2.20 Smaller works have also been planned at Farringdon Academy (£0.120m for ASD commissioned places) and Usworth Colliery (£0.010m-£0.015m to refresh existing teaching space for ASD delivery).

#### **Pupil Planning**

1.2.21 In addition to the proposed works the Council is assessing those localities where pupil projections have indicated potential capacity problems. Particular focus remains on primary places in parts of the Coalfields and Washington areas. There is currently no identified need for further secondary investment using Basic Need funding.

#### **Capital Maintenance**

- 1.2.22 The Council is committed to carrying out an ongoing set of improvements across the maintained educational estate in the City. Academies and Voluntary Aided Schools are not eligible for Capital Maintenance funding held by the Council.
- 1.2.23 The priority for Children's Services is health and safety, keeping buildings wind and watertight, and thereby avoiding school closures. A contingency sum is therefore also required to address the numerous ad-hoc situations that arise in schools year on year. To achieve this an ongoing refurbishment programme is in place focusing on the following areas:
  - Window replacement
  - Fire detection systems
  - Boiler/ heating replacement
  - Roofing works
  - Asbestos removal
  - Lighting renewals
- 1.2.24 The Council's Capital Allocation for 2014/2015 has decreased as a consequence of the number of the city's secondary schools who have now converted to academy status. To that end it has been estimated that a minimum of £1m will be allocated against the ongoing improvement to the Sunderland's maintained sector capital estate.

#### Pupil Referral Centre – Move to Pallion Skills Centre - £0.170m

- 1.2.25 The PRU currently occupy premises at Cheadle Centre and Tudor Grove. Due to restrictions on space and ability to develop further teaching space at the Cheadle Centre, as well as the opportunity to utilise the existing academic and vocational facilities at the Pallion Skills Centre, the PRU will move a proportion of their delivery from the Cheadle Centre to the Pallion Centre. Sandhill View School, who own a proportion of the capital assets at the Pallion Skills Centre, have agreed that assets required to facilitate vocational delivery at Pallion can remain for use for the PRU's use.
- 1.2.26 However, further capital investment will be required to modify the internal teaching space. This has been estimated at £0.170m and will be funded through Capital Maintenance. Work includes the development of classrooms, modification of transition areas in the school and remedial work required before occupation. Work is anticipated to be complete by October 2014.

#### Universal Infant Free School Meals £0.750m

- 1.2.27 In December 2013 the Secretary of State announced capital funding grants for a Universal Free School Meals Capital Grant aimed at improving facilities in school kitchens and dining rooms for reception, year one and year two pupils. Of this grant Sunderland has been allocated £0.443m for maintained schools with a further £0.120m allocated the Sunderland's maintained VA schools.
- 1.2.28 Local investment is yet to be finalised with options including the replacement of equipment across the city or the development of production kitchens in the 3 maintained schools that do not produce meals onsite. The maintained schools with either no kitchen facility on site or schools where the existing kitchen facilities are insufficient in size to meet the needs of the cohort. Schools without kitchen facilities are JFK Primary School, Bernard Gilpin Primary School and Grindon Infant School. The three schools identified currently have meals prepared at other kitchens and then delivered to the sites. By giving the above schools the facility to prepare and serve meals on site the schools will be able to make long term cost efficiencies and increase the range of meals available to young pupils (encouraging more people to take up school meals). Once completed all maintained schools in Sunderland will have onsite kitchen facilities.
- 1.2.29 The local authority, working with Up North has identified outline costs to provide kitchen facilities in JFK, Bernard Gilpin Primary and Grindon Infant Schools. At £0.750m this exceeds the £0.443m allocated to Sunderland Council by the DfE. It is proposed that the shortfall in funding of £0.307m is met through the local authority's capital maintenance budget.
- 1.2.30 Further to the above Capital proposals, the School Meals Consortium has agreed a minimum of £0.150m to be drawn from the Consortium's trading surplus. This will be allocated to the remaining schools who continue to make up the local authorities school meals consortium to purchase heavy equipment for those members in order to increase the quality of existing facilities providing school meals to reception, year one and year two students.

#### 2.0 Highways Capital Funding 2014/2015

- 2.1 The Department for Transport (DfT) announced LTP allocations on 29<sup>th</sup> March 2012 for 2013/2014 and 2014/2015 which are set out below. The DfT also announced on 18<sup>th</sup> December 2012 additional allocations for Highways Maintenance for 2013/2014 and 2014/2015 which are also included in the table below. In addition the Council receives a contribution from Nexus Allocation towards public transport initiatives. On 28th August 2013 DfT confirmed funding of £1.169m Local Pinch Point funding; the Department for Business, Innovation and Skills also confirmed on 20<sup>th</sup> December 2013 £7.140m Regional Growth Funding; both of these are for Low Carbon Enterprise Zone Transport Infrastructure schemes.
- 2.2 The table below details the Highways Capital Funding announced for 2013/2014 onwards.

	2013-14 £'000	2014-15 £'000	2015-16 £'000
Highways Capital Maintenance	3,397	3,052	
Highways Integrated Transport	2,141	3,011	
Nexus Allocation	187	450	
Local Pinch Point	0	1,169	
Regional Growth Fund (RGF)	0	5,440	1,700
Total Transport	5,725	13,122	1,700

There is also other funding from prudential borrowing. The Council has previously approved investment of £5m over 5 years into capital Transport schemes from 2012/2013 to 2016/2017 (£1m p.a.). The total confirmed funding for transport schemes from 2014/2015 from prudential borrowing and new grants is therefore £17.822m (£13.122 2014/15 grants, £1.7m 2015/16 grants, and £3m 2014/15 to 2016/17 p.a. prudential borrowing), or £14.822m from new grants only.

#### **Proposals for Highways Capital Programme New Starts 2014/2015**

- 2.2.1 Both the Highways Capital Maintenance and Integrated Transport funding blocks are calculated through a needs-based formula and in Metropolitan Areas is allocated to the Integrated Transport Authority (ITA) in that area. It is up to the ITA to distribute funds to constituent authorities in their area and, in consultation with Districts they have agreed the allocations included in the table above. Future years allocation of this funding may change if a Combined Authority for the north east region is created in 2014 and due to the allocation of some Integrated Transport funding to the new Local Growth Fund from 2015/2016. However, it has been recommended that for 2014/2015, that funding allocations are provided to local authorities on the same basis as allocated by the ITA.
- 2.2.2 The proposed capital programme for 2014/2015 and future years, excluding funding of the central transport team for Tyne and Wear and for ongoing commitments in relation to the New Wear Crossing, will leave £12.121m (£14.822m less £2.500m for the Crossing and £0.201m for the Central Transport team) to support the following priorities:
  - The structural maintenance of highways and bridges £1.750m.
  - Economic development and regeneration by managing congestion; support safe and sustainable communities by improving Road Safety and, improving access; address climate change by promoting sustainable travel - £1.612m (£0.501m of this allocation will provide match funding for Local Pinch Point Schemes).
  - As part of the Low Carbon Enterprise Zone Transport Infrastructure schemes, £1.169m Local Pinch Point funding will support schemes located on A19/A690 and A19/A183 junctions, and £7.140m Regional Growth Fund funding will support schemes including A19/A1290 junction signalisation, A1290 Nissan Access signal improvements, A1290/Cherry Blossom Way signalisation and associated pedestrian and cycleway improvements.

Public transport initiatives - £0.450m.

### 3.0 Health, Housing and Adult Services Capital Proposals 2014/2015

- 3.1 The Council now receive a single Department of Health (DoH) capital grant on the basis of social care Relative Needs Formula. The allocation to Sunderland was £0.843m in 2013/2014 and will be £0.860m in 2014/2015. The grant is not ring fenced but is expected to be used to support three key areas which comprise of personalisation, reform and efficiency.
- 3.2 An allocation of £1.467m Disabled Facilities Grant has been confirmed for 2014/2015. The DFG grant is not ring fenced but is expected to be used to support individuals being able to remain in their own properties for as long as possible in a safe and secure environment.
- 3.3 From 2015/2016 Department of Health Grant and Disabled Facilities Grant will be part of the Better Care Fund following transfer of responsibilities from the NHS to Local Authorities. Provisional allocations for 2015/2016 have been announced and are £0.873m for Social Care Capital Grant and £1.787m for Disabled Facilities Grant.

The Council has an ongoing Area Renewal programme that will continue to be funded from Homes and Communities Agency grant received in advance.

## 3.3 Proposals for Health, Housing and Adult Services Capital Programme New Starts 2014/2015

The table below details the Health, Housing and Adult Services Capital Funding announced for 2013/2014 onwards.

	2013-14 £'000	2014-15 £'000	2015-16 Provisional £'000
Disabled Facilities Grant	1,417	1,467	1,787
Department of Health (DoH)Capital Grant	843	860	873
Total	2,260	2,327	2,660

The table below outlines the current proposals for 2014/2015 and future years from new announced grant allocations and other resources.

	2014-15 £'000	2015-16 £'000
Disabled Facilities Grant (DFG)	2,346	2,487
Improvements to Care and Support	150	150
Reablement Services	0	723
Total Expenditure	2,496	3,360

Further detail is set out below;

### **3.3.1 Housing**

### **Disabled Facilities Grant**

It is proposed that the Disabled Facilities Grants budget for 2014/2015 remains at £2.346m, the same level as 2013/2014. This can be funded through a specific government grant of £1.467m, a Council contribution of £0.0.039m, a contribution from Registered Social Landlords of £0.130m and DoH funding of £0.710m. For 2015/2016, it is proposed that the Disabled Facilities Grants budget is increased to £2.487m. This can be funded through a specific government grant of £1.787m (indicative allocation), a Council contribution of £0.570m and a contribution from Registered Social Landlords of £0.130m.

### 3.3.2 Adult Services

### **Refurbishment Works**

Annually the Directorate reviews all establishments including those occupied by clients and a schedule of works that are required is drawn up to ensure that these establishments are maintained at an acceptable level. Directorate establishments refurbishment needs amounting to £0.150m have been identified to maintain standards of provision for residential and day care and enhancing service delivery.

### **Reablement Services**

It is proposed to use the remaining £0.723m DoH grant in 2015/2016 to accelerate the expansion of reablement services in the city with Health partners.

### 4.0 Other Services Capital New Start Proposals 2014/2015

Resources to support other services proposals for capital projects are set out in Section 3 of the main report. The following projects are proposed for inclusion in the 2014/2015 capital programme:

# 4.1 Strategic Land Acquisitions £2.000m (£1.000m in 2014/2015 and £1.000m in 2015/2016)

It is proposed that funding is provided to acquire further land and buildings which are considered to be of strategic importance and would contribute towards the Councils physical regeneration aspirations for the City. Proposals will be brought forward in accordance with Council policy for acquisition of land and buildings.

### 4.2 Community Infrastructure Improvements £2.500m in 2015/2016

It is recommended that a provision of £2.500m established in 2013/2014 is continued into 2015/2016 to allow smaller infrastructure works to be completed within local communities. This provision will also support the continued development and delivery of the Community Leadership model within the Council.

### 4.3 Port Dock Gates £0.270m in 2014/2015

The Port has benefited in recent years from new capital investment which has facilitated the development and expansion of the commercial opportunities within the Port and a significantly improved trading position. Essential capital maintenance of No 1 gates has previously been identified and £0.600m allocated

towards these works. However detailed investigation has identified a further £0.270m is required to complete the necessary works.

### 4.4 IT Developments £1.000m in 2014/2015

Further IT developments are proposed that will enable efficiencies within the Council to take place and help services to meet necessary budget reductions and also provide for essential maintenance and business critical work, including for network, security and storage updates.

### 4.5 Flood and Extreme Weather Mitigation Works £0.500m in 2014/2015

Extreme weather caused flooding on Council land in 2012 and the Council allocated £1.500m over 3 years towards the physical installation of new drainage systems, repair of highways drainage networks and creating physical barriers for surface run off from land. Storms in 2013 have caused damage to walls at Seaburn and have required works and funding to be accelerated into 2013/2014. As a consequence it is proposed to replenish funding originally provided for 2014/2015 by making an additional allocation of £0.500m towards flood and extreme weather mitigation works.

### 4.6 Safety Fencing Replacement £0.200m in 2014/2015

A recent condition survey has identified the need to replace parts of the safety fencing on the city's road network. An allocation of £0.200m will allow safety fences at priority locations identified from the condition survey to be replaced and ensure that public safety is not compromised.

# 4.7 Fleet Replacement £1.560m (£0.490m in 2014/2015, £0.630m in 2015/2016 and £0.440m in 2016/2017)

It is proposed to allocate £1.560m over 3 years towards replacing 12 Gritters, 8 tandem vibration rollers, an excavator with trailer and a precinct paving scrubber. Allocation of resources now will ensure funds are available to continue the Councils existing service provision. An option appraisal will be carried out to ensure that purchase of these assets will provide better value to the Council than leasing.

### 4.8 Replacement of Cremators - £0.900m in 2015/2016

It is proposed to make provision for the replacement of the 3 cremators in 2015/2016. The existing cremators were installed 14 years ago and are now coming to the end of their useful lives, being 10-15 years. Most cremators are gas but the current ones are electric, with limited and costly external support for maintenance etc. and will be replaced with more modern and efficient versions.

### 4.9 Play Schemes - £0.383m in 2014/2015

A work programme is underway using Section 106 developer contributions to continue improving and upgrading play facilities across the city. Aligned with the Play and Urban Games Strategy the investment will contribute to maintaining the standard of the city's play areas. As part of the first phase it is proposed that work will commence at Seldom Seen, Herrington Country Park and a number of Washington parks.

### 4.10 Potential Invest to Save Schemes

It is proposed that the Capital Programme includes headroom over the medium term to support capital spending for 'invest to save' schemes. These are primarily in partnership with the private sector to support investment in the City and enable future strategic developments to take place and support the aims of the Sunderland Economic Masterplan. These schemes are still subject to negotiation and will only progress subject to development of a detailed business case, at which point they will be reported to Cabinet and added into the capital programme. It is important to note that much of this investment is anticipated to be recouped through commercial arrangements over time and some investments are linked to the generation of savings to support the revenue budget.

### Appendix 3

### **CAPITAL PROGRAMME**

# Summary of Programme 2013/14 to 2017/18

	Gross Cost	Expend. to	Estimated Payments				
Expenditure by Portfolio		31.3.13	2013/14	2014/15	2015/16	2016/17	2017/18
	£'000	£'000	£'000	£'000	£'000	£'000	£'000
Leader	80,183	15,622	20,927	20,608	14,526	8,500	
Deputy Leader	14,673	11,358	717	2,598			
Cabinet Secretary	30,598	5,337	11,100	6,891	5,090	1,090	1,090
Children's Services	31,323	14,247	4,994	6,287	3,334	2,461	
Health, Housing & Adult Services	21,418	7,315	4,486	6,257	3,360		
Public Health, Wellness & Culture	15,260	480	4,553	9,270	957		
City Services	210,351	59,095	16,486	26,311	41,647	56,402	10,410
Responsive Services & Customer Care	910	294	616				
Contingencies	12,155		4,320	2,500	5,335		
TOTAL CAPITAL EXPENDITURE	416,871	113,748	68,199	80,722	74,249	68,453	11,500

### **CAPITAL PROGRAMME**

			ated Payme	ents	T
Source of Finance	2013/14	2014/15	2015/16	2016/17	2017/18
	£'000	£'000	£'000	£'000	£'000
From External Sources					
Loans					
- Unsupported Borrowing	35,748	40,653	23,576	15,356	11,500
- Growing Places Fund	1,299	3,841	23,370	15,550	11,500
Government Grants	1,233	3,041			
- Department for Communities and Local Government - Disabled	1,417	1,467	1,787		
Facilities Grant	1,417	1,407	1,707		
- Department for Communities and Local Government - Other		463			
- Department of Health	677	951	873		
- Department for Education - Capital Maintenance	2,166	867	2,524	1,420	
- Department for Education - Basic Needs	1,034	3,886	306	1,041	
- Department for Education - Devolved Formula Grant	1,040	1,091	504	.,0	
- Department for Education - Two Year Old Offer	553	1,001			
- Department for Education - Universal Infant Free School Meals		443			
- Department for Education - Other	181				
- Department for Transport - Transport Grant	5,090	6,663			
- Department for Transport - S31 Transport Grant		-,	33,967	48,596	
- Department for Transport - Local Sustainability Transport Fund	183		,	-,	
- Department for Transport - Other	541	1,169			
- Coast Protection	334	182	283	700	
- Single Housing Investment Pot	117	161			
- Cluster of Empty Homes Grant	392				
- Better Bus Fund	119				
- Department of Business, Innovation and Skills -Regional Growth Fund		5,440	1,700		
Grants from Other Public Bodies					
- European Grants	4,281	3,107	3,214		
- Heritage Lottery Fund	639	2,426	3,285	900	
- BIG Coastal Communities Fund	1,956	44			
- Homes and Communities Agency	1,267	2,551			
- Football Foundation	200				
- Sport England	150				
- Nexus	327	450			
- Clinical Commissioning Group	600				
Other External Funding	222	190	130		44 500
Total External Sources	60,533	76,045	72,149	68,013	11,500
From Internal Sources					
Revenue Contributions					
- General Fund	2,320		570		
- People Services	18				
- Strategic Initiatives Budget	216				
Capital Receipts	689	500			
Reserves					
- Strategic Investment Reserve	1,012	929			
- Strategic Investment Plan Reserve	870	609			
- Unutilised RCCO Reserve	1,169	319	630	142	
- Port Reserve	150				
- Working Neighbourhoods Reserve	224	39	900	298	
- Modernisation Reserve		1,000			
- New Homes Bonus Reserve	488	958			
- Section 106 Reserve	255	323			
- Other Capital Reserves	255				
Total Internal Sources	7,666	4,677	2,100	440	
TOTAL CAPITAL FINANCING	68,199	80,722	74,249	68,453	11,500
IOIAL GAFIIAL FINANGING	00,199	00,122	14,249	00,403	11,500

### LEADER CAPITAL PROGRAMME

### CAPITAL INVESTMENT PLANS AND LINKAGES TO SERVICE OBJECTIVE AND STRATEGIC PRIORITIES

The Leader capital programme will contribute towards meeting the five Aims of the Sunderland Economic Masterplan:

- A new kind of university city
- A national hub of the low-carbon economy
- A prosperous and well-connected waterfront city centre
- An inclusive city economy for all ages
- A one city approach to economic leadership

### It aims to do this by:

 Continuing to deliver effectively ongoing commitments and identify feasible and realistic new starts that contribute strategically and operationally toward delivery of the five aims of the Sunderland Economic Masterplan.

### **OUTCOMES FROM COMPLETED CAPITAL SCHEMES**

- Purchase of strategic assets within the City has enabled further regeneration within the City to take place. Main purchases in current year include land and buildings at Villiers and Nile Streets as part of a joint venture with the Homes Community Agency for the redevelopment of central Sunniside, as well as 187-193 High St West, Liverpool House acquired with a view to demolition and clearance and in order to provide a comprehensive development site including this prominent frontage building.
- Smarter Working has resulted in 18 building closures to date, a new community equipment store has been created and revenue savings delivered, enabled by capital investment.

#### **KEY MEDIUM TERM PRIORITIES**

 To provide leadership to the council on all major strategic, corporate and cross-cutting and commercially sensitive issues.

### HOW THE PROGRAMME CONTRIBUTES TO VALUE FOR MONEY AND EFFICIENCY

In developing and delivering measures to improve economic prosperity, value for money will be achieved through a range of measure including:

- The rationalisation of the property portfolio has resulted in the closure of 18 buildings and achieved £2.4m revenue efficiencies to date.
- Maximising external funding streams.
- Alternative funding and delivery methods (eg LABV).
- Efficiencies through improved procurement techniques and monitoring arrangements.

## CAPITAL INVESTMENTS FOR THE YEAR AHEAD Ongoing Commitments

- Demolition of Crowtree Leisure Centre is underway and works are scheduled for completion in 2014.
- Part of the former Vaux Site has been closed whilst St Mary's Boulevard is constructed. Remedial works are currently underway to divert live electrical cables. Works to grade back, make safe and reinstate walls and footpaths following the landslip will take place once the diversions are complete.
- St Mary's Boulevard & City Square Works are progressing with the construction of the realigned highway and new city square, which are scheduled for completion in Autumn 2014.
- The Washington Business Centre scheme is almost complete and will provide a high quality managed workspace that will encourage the start-up of new, small and medium enterprises. The facility will offer support for their early growth by providing a purpose-built business centre.
- Smarter Working the ongoing refurbishment of the Youth Offending Service building will enable the closure of Cassaton House in February 2014.
- Enterprise Zone Infrastructure Feasibility and masterplanning works are now nearing completion and infrastructure requirements have now been established. It is anticipated that a planning application for a scheme of highway improvements to service the site will be submitted during 2014 with the development commencing on site in early 2015.
- Community Infrastructure Improvements project will allow small infrastructure works to be undertaken in the local communities.
- Investment Corridors programme will deliver physical improvements to the city centre helping to increase footfall and improve the attractiveness of the city centre as place in which to live and work by providing excellent public realm and supporting the development of new retail and leisure facilities.
- City Deal Development Initial capital work will continue to be progressed in relation to the Councils bid for a City Deal. This allocation will be reviewed as plans for the city deal are progressed and finalised.

### LEADER CAPITAL PROGRAMME

 Sunderland Railway Station Contribution - work with Network Rail will continue with the objective of securing commitment towards the redevelopment of the above ground concourse to Sunderland Station.

### **New Starts**

- The acquisition of further land and buildings which are considered to be of strategic importance and would contribute towards the Council's physical regeneration aspirations for the City.
- Smaller infrastructure works to be completed within local communities which will also support the continued development and delivery of the Community Leadership model within the Council.

## LEADER CAPITAL PROGRAMME

### SUMMARY

Project Description	Gross Cost	Expend to	Estimated Payments				
		31.3.13	2013/14	2014/15	2015/16	2016/17	2017/18
	£'000	£'000	£'000	£'000	£'000	£'000	£'000
MAIN BLOCK							
Continuing Projects	66,957	15,622	19,527	15,282	9,526	7,000	
Projects Commencing 2013/14	8,726		1,400	4,326	1,500	1,500	
Projects Commencing 2014/15	2,000			1,000	1,000		
Projects Commencing 2015/16	2,500				2,500		
Projects Commencing 2016/17							
Projects Commencing 2017/18							
TOTAL CAPITAL EXPENDITURE	80,183	15,622	20,927	20,608	14,526	8,500	

### METHOD OF FINANCING ESTIMATED CAPITAL EXPENDITURE

Source of Finance		Estima	ted Reso	urces	
	2013/14 £'000	2014/15 £'000	2015/16 £'000	2016/17 £'000	2017/18 £'000
FROM EXTERNAL SOURCES					
Loans					
- Unsupported Borrowing	13,963	13,628	11,312	8,500	
- Growing Places Fund	1,299	3,841			
European Grants	4,281	3,107	3,214		
Grants from Other Public Bodies - Clinical Commissioning Group	600				
Total External Sources	20,143	20,576	14,526	8,500	
FROM INTERNAL SOURCES					
Reserves					
- Strategic Investment Reserve	460	32			
- Unutilised RCCO Reserve	39				
- New Homes Bonus Reserve	59				
- Other Capital Reserves	226				
Total Internal Sources	784	32			
TOTAL FINANCING	20,927	20,608	14,526	8,500	

## LEADER CAPITAL PROGRAMME

Project	Project Description	Project	Gross	Expend		Estin	Estimated Payments			
Ref		Sponsor	£'000	to 31.3.13 £'000	2013/14 £'000	2014/15 £'000	2015/16 £'000	2016/17 £'000	2017/18 £'000	
			2 000	2 000	2 000	2 000	2 000	2 000	2 000	
	Continuing Projects									
	Strategic Economic Development									
CP0126	Ex Vaux Site Advance Site Works	F Serajian	1,466							
CP0136	Enterprise Zone Infrastructure	I Williams	21,000			*	7,799	7,000		
CP0127	Strategic Land Acquistion Provision	N Wood	3,059	-	1,634					
CP0137	Sunderland Railway Station	N Wood	3,000			3,000				
CP0138	Contribution St Mary's Boulevard & City Square	I Williams	11,864	1,580	6,172	3,935	177			
CP0139	Investment Corridors	F Serajian	4,000		The state of the s	2,442	1,550			
CP0140	City Centre Hotel Contribution	P Wilson	2,000		2,000	-	1,550			
CP0140 CP0175	Demolition of Crowtree LC	F Serajian	· ·		-					
CFUI75	Demonition of Crowtiee LC	r Serajian	2,968	22	2,946					
	Business Investment									
CP0129	Washington Business Centre	I Williams	6,040	189	5,851					
CP0130	Software Centre	I Williams	8,703	8,593	110					
	Strategic Improvement									
CD0400	Programmes	ГСалайал	4 707	4 0 4 7	00					
CP0132	Smarter Working	F Serajian	1,727	1,647	80					
	City Centre									
CP0134	City Centre Improvements	F Serajian	1,130	1,091	39					
01 0101	City Contro Improvemente	Corajian	1,100	1,001	00					
TOTAL C	ONTINUING PROJECTS		66,957	15,622	19,527	15,282	9,526	7,000		
	Projects Commencing 2013/14									
	Strategic Improvement Programmes									
CP0132	Smarter Working	F Serajian	1,226		1,226					
CP0143	Community Infrastructure	L Clark	2,500		1,220	2,500				
01 01 10	Improvements	Lolan	2,000			2,000				
	Strategic Economic Development									
CP0142	City Deal Development	V Taylor	5,000		174	1,826	1,500	1,500		
TOTAL D	ROJECTS COMMENCING 2013/14		8,726		1,400	4,326	1,500	1,500		
TOTAL			0,720		1,400	4,320	1,300	1,300		
	Projects Commencing 2014/15									
	Strategic Economic Development									
CP0127	Strategic Land Acquistion Provision	N Wood	2,000			1,000	1,000			
			,			,	,			
TOTAL P	ROJECTS COMMENCING 2014/15		2,000			1,000	1,000			
	D. J. J. O. J. C. T.									
	Projects Commencing 2015/16									
	Strategic Improvement Programmes									
CP0143	Community Infrastructure	L Clark	2,500				2,500			
	Improvements		_,550				_,550			
			1							
TOTAL P	ROJECTS COMMENCING 2015/16		2,500				2,500			
TOTAL O	ADITAL DOOG AMME		00.400	45.000	20.00-	00.000	44 500	0.500		
TOTAL	APITAL PROGRAMME		80,183	15,622	20,927	20,608	14,526	8,500		

### DEPUTY LEADER CAPITAL PROGRAMME

### CAPITAL INVESTMENT PLANS AND LINKAGES TO SERVICE OBJECTIVES AND STRATEGIC PRIORITIES

The Deputy Leader capital programme will contribute towards meeting the five Aims of the Sunderland Economic Masterplan:

- A new kind of university city
- A national hub of the low-carbon economy
- A prosperous and well-connected waterfront city centre
- An inclusive city economy for all ages
- A one city approach to economic leadership

#### **OUTCOMES FROM COMPLETED CAPITAL SCHEMES**

- SAP Development The development of functionality to support the provision of Financial and HR services for academies and Alternative Service Delivery Models.
- Call Manager Replacement An upgrade to the Customer Service network telephony system has improved call recording and introduced advanced features such as automated switchboard facilities, delivering further efficiency savings within the council.
- Complaints and Freedom of Information Act development of work flow within the Dynamics system, improving the efficiency of processes and reporting for Complaints and FOIs.
- Flexible Working Solutions the delivery of enhanced security, including two factor authentication for accessing systems remotely.

### **KEY MEDIUM TERM PRIORITIES**

the HR system.

- ICT medium term priorities include assisting the Council to meet its Smarter City objectives through the roll out of the Corporate Desktop which will provide a flexible, agile approach to computing resources.
- To facilitate efficiencies and improvements to IT systems and working practices within the Council.
- To deliver the IT work stream of the council's Transformation Programme.

### HOW THE PROGRAMME CONTRIBUTES TO VALUE FOR MONEY AND EFFICIENCY

• The programme contribute to value for money and efficiencies by underpinning the council's Transformation Programme and providing a secure and flexible ICT environment.

## CAPITAL INVESTMENTS FOR THE YEAR AHEAD Ongoing Commitments

- Modernisation Improvements Employee Self Service involves the automation of the processes that underpin the HR and Payroll services through the use of interactive forms. This will reduce the volume of paper documentation that currently exists within the Shared Services area and will improve the quality of data within
- Modernisation Improvements Electronic Document Management involves the introduction of work flow, version control, storage and classification of documents and records. This will reduce the reliance on paper documentation, improve the ability for employees to work from any location and improve Information Governance through the correct classification and control of documentation. The system will also support secure data exchange and collaboration between the council and its partners.
- Digital Challenge will continue to improve digital skills across the city, in particular supporting the take up of services as they move to a self-service model delivered by the Internet. The funding will contribute to the continued roll out of superfast broadband across the city. This element will be delivered during 2014/15.
- SAP Archiving and Infrastructure secure store of historical SAP records, improving the performance of the SAP Financial and HR systems.
- Corporate Computing Model completion of the roll out of the virtual desk top across the council.
- Network Upgrade a rolling programme to upgrade the power back up systems (UPS) of essential network equipment. The UPS devices protect the council's core network and telephony equipment from power outages and power surges.
- Revenue and Benefits System Phase 2 The delivery of on-line benefits forms and the upgrade of the document imaging system associated to benefits claims.

#### **New Starts**

 Further IT developments are proposed that will enable efficiencies within the Council to take place and help services to meet necessary budget reductions.

## DEPUTY LEADER CAPITAL PROGRAMME

### SUMMARY

Project Description	Gross Cost	Expend	Estimated Payments				
		31.3.13	2013/14	2014/15	2015/16	2016/17	2017/18
	£'000	£'000	£'000	£'000	£'000	£'000	£'000
MAIN BLOCK							
Continuing Projects	13,530	11,358	574	1,598			
Projects Commencing 2013/14	143		143				
Projects Commencing 2014/15	1,000			1,000			
Projects Commencing 2015/16							
Projects Commencing 2016/17							
Projects Commencing 2017/18							
TOTAL CAPITAL EXPENDITURE	14,673	11,358	717	2,598			

### METHOD OF FINANCING ESTIMATED CAPITAL EXPENDITURE

Source of Finance		Estim	ated Reso	urces	
	2013/14 £'000	2014/15 £'000	2015/16 £'000	2016/17 £'000	2017/18 £'000
FROM EXTERNAL SOURCES					
Loans					
- Unsupported Borrowing	27				
Government Grants					
- Department for Communities and Local Government		463			
Total External Sources	27	463			
FROM INTERNAL SOURCES					
Capital Receipts		500			
Reserves					
- Strategic Investment Reserve	281	500			
- Strategic Investment Plan Reserve	228				
- Unutilised RCCO Reserve	181	135			
- Modernisation Reserve		1,000			
Total Internal Sources	690	2,135			
TOTAL FINANCING	717	2,598			

## DEPUTY LEADER CAPITAL PROGRAMME

Project Ref	Project Description	Project Sponsor	Gross Cost	Expend to		Estimated Payments			
			£'000	31.3.13 £'000	2013/14 £'000	2014/15 £'000	2015/16 £'000	2016/17 £'000	2017/18 £'000
	Continuing Projects								
CP0112	Telephony Upgrade	D Downey	1,917	1,912	5				
CP0113	Complaints and Freedom of Information Act	E Waugh	110	62	48				
CP0114	Flexible Working Solutions	D Downey	100	92	8				
CP0115	Digital Challenge	D Downey	3,426	2,963		463			
CP0168	SAP Infrastructure	D Downey	100	73	27				
CP0117	Revenue and Benefits system Phase 2	F Brown	400	172	228				
CP0116	SAP Archiving	D Downey	105			105			
CP0118	Call Manager Replacement	D Downey	277	247	30				
CP0119	Automated Court Bundle	E Waugh	30			30			
CP0120	Corporate Computing Model	D Downey	5,935	5,797	138				
CP0121	Network Upgrade	D Downey	30	7	23				
CP0122	Employee Self Service	D Downey	500			500			
CP0123	Electronic Document Management	D Downey	500			500			
CP0124	SAP Development	S Tognarelli	100	33	67				
TOTAL C	ONTINUING PROJECTS		13,530	11,358	574	1,598			
	Projects Commencing 2013/14								
CP0180	ICT Corporate Computing Model Phase 2	D Downey	143		143				
TOTAL P	ROJECTS COMMENCING 2013/14		143		143				
	Projects Commencing 2014/15								
	ICT								
CP0181	IT Developments	D Downey	1,000			1,000			
TOTAL P	ROJECTS COMMENCING 2014/15		1,000			1,000			
			T	T			ı	1	т
TOTAL C	APITAL PROGRAMME		14,673	11,358	717	2,598			

### CABINET SECRETARY CAPITAL PROGRAMME

### CAPITAL INVESTMENT PLANS AND LINKAGES TO SERVICE OBJECTIVE AND STRATEGIC PRIORITIES

The Cabinet Secretary capital programme will contribute towards meeting the five Aims of the Sunderland Economic Masterplan:

- A new kind of university city
- A national hub of the low-carbon economy
- A prosperous and well-connected waterfront city centre
- An inclusive city economy for all ages
- A one city approach to economic leadership

### **OUTCOMES FROM COMPLETED CAPITAL SCHEMES**

- Port Harbour Mobile Crane the Port took delivery of a new Liebherr 420 harbour mobile crane. It has a maximum lifting capacity of 120 tonnes compared with a previous capacity of 35 tonnes. This asset has enabled the Port to secure existing business in the offshore renewable energy and subsea engineering sectors and also to compete with neighbouring Ports for spot market opportunities.
- Provisions for Economic Development provides funding financial assistance in the form of grants for businesses to start up and grow through supporting investment in premises and equipment, linked to job creation. Statistics for the last full year of the programme (2012/13) have demonstrated that support was offered to 35 companies and from this it was projected that 639 full time equivalent jobs would be created. This in turn contributes to sustaining the local economy.
- Seafront Marine Walk Masterplan Phase 1 Three Pods were installed at Roker in July 2013. Two of the Pods are being managed by the charity CEED for community and school uses, the third is being operated as a small cafe kiosk.
- The Property Planned Capital Maintenance programme has seen investment in more major building improvements including works to Civic Centre courtyard, boiler works and Aquatic centre, which together with property rationalisation is part of the longer term strategy to reduce the maintenance backlog.

### **KEY MEDIUM TERM PRIORITIES**

- It is proposed to continue to invest in the Seafront public realm so as to improve its appearance and maintain its attractiveness both for continuing use by residents and visitors, and to ensure a high quality environment that will act as a catalyst for new investment in the area.
- Property Planned Capital Maintenance will allow ongoing investment in major capital works required to maintain a fit for purpose operational and administrative property portfolio. Coupled with a strategy to rationalise and dispose of property by smarter working and more efficient use of space, this ongoing capital investment stems the degradation of the retained portfolio and enables the disposal of surplus and unsustainable elements of the portfolio.
- The Port Board's Improvement Plan and the capital investment programme will enable the development of the Port, allowing further expansion of trading activity, commercial and strategic development, and improved capacity to maximise the market potential including inward investment opportunities on the Port estate.

### HOW THE PROGRAMME CONTRIBUTES TO VALUE FOR MONEY AND EFFICIENCY

As part of continuing efforts to sustain the improvement of the trading position of the Port of Sunderland, investment in infrastructure and equipment will safeguard existing operational standards, reduce equipment hire costs and provide the necessary resources to enable the Port to better respond to market opportunities and spot trade which invariably come at short notice.

## CAPITAL INVESTMENTS FOR THE YEAR AHEAD Ongoing Commitments

- Seafront Marine Walk Masterplan Phase 2 The Coastal Communities funded project at Seaburn will deliver improvements to Whitburn Road in 2014, and landscape improvements to Cut Throat Dene. Further promenade improvements at Seaburn were completed early 2014.
- The Old Sunderland Townscape Heritage Initiative includes the renovation of The Orphanage (Grade II Listed building) and development of an extra care scheme in the grounds. This scheme will provide 38 apartments for people with a dementia diagnosis and new accommodation for the Community Association.
- Property Planned Capital Maintenance will tackle asbestos removal where works are not part of a specific scheme, an on-going programme to prevent the occurrence of legionella problems and statutory Electricity at Work regulations will ensure electrical installations are kept in a safe and sound condition.
- Accelerated Low Water Corrosion is affecting riverside and coastal structures supporting footpaths and other infrastructure. The programme of assessment and repair will prevent these structures from deteriorating and failing.

### CABINET SECRETARY CAPITAL PROGRAMME

- Old North Pier specialist investigation to determine the best long term option to stabilise it is near completion and an option appraisal has been drafted to identify ongoing requirements.
- Roker Pier and Lighthouse The restoration of the lantern house was completed in October 2013. In 2014 the pier deck will be surfaced and new railings installed. A second stage Heritage Lottery bid will be submitted in 2014 which, if successful, will allow further restoration works to the lighthouse and the tunnel and allow them to be opened to visitors.
- Port Infrastructure Investment in additional Port infrastructure has allowed the Port to continue to access commercial opportunities as both its profile and reputation (as an easy place to do business) have grown. The creation of additional hard standing open storage areas have allowed the Port to handle increased volumes of spot steel import traffic and also to facilitate the storage of two offshore substations and ancillary cabling equipment for Eon's Humber Gateway offshore wind farm. On-going repair work on dock gates, road repairs, new and replacement lighting schemes and the purchase of miscellaneous capital plant and machinery will ensure the Port estate is maintained as an operational asset, reduce hire costs and continue to allow the Port to respond to market opportunities.

### **New Starts**

• Further essential capital maintenance of No 1 gates at the Port has been identified to ensure the development and expansion of the commercial opportunities within the Port continue to improve its trading position.

## CABINET SECRETARY CAPITAL PROGRAMME

### SUMMARY

Project Description	Gross Cost	Expend to	Estimated Payments				
	£'000	31.3.13 £'000	2013/14 £'000	2014/15 £'000	2015/16 £'000	2016/17 £'000	2017/18 £'000
MAIN BLOCK							
Continuing Projects	23,298	5,301	9,619	5,108	1,090	1,090	1,090
Projects Commencing 2013/14	7,030	36	1,481	1,513	4,000		
Projects Commencing 2014/15	270			270			
Projects Commencing 2015/16							
Projects Commencing 2016/17							
Projects Commencing 2017/18							
TOTAL CAPITAL EXPENDITURE	30,598	5,337	11,100	6,891	5,090	1,090	1,090

### METHOD OF FINANCING ESTIMATED CAPITAL EXPENDITURE

Source of Finance		Estim	ated Resou	ırces	
	2013/14 £'000	2014/15 £'000	2015/16 £'000	2016/17 £'000	2017/18 £'000
FROM EXTERNAL SOURCES					
Loans					
- Unsupported Borrowing	5,287	6,821	5,090	1,090	1,090
Government Grants	,	,	,	,	,
- BIG Coastal Communities Fund	1,956	44			
- English Heritage Lottery Grants	524	26			
Total External Sources	7,767	6,891	5,090	1,090	1,090
Total External Cources	1,101	0,031	3,030	1,030	1,030
FROM INTERNAL SOURCES					
Revenue Contributions					
- General Fund	1,750				
Capital Receipts	583				
Reserves					
- Strategic Investment Reserve	158				
- Strategic Investment Plan Reserve	52				
- Unutilised RCCO Reserve	223				
- New Homes Bonus Reserve	417				
- Other Capital Reserves	150				
Total Internal Sources	3,333				
TOTAL FINANCING	11,100	6,891	5,090	1,090	1,090

# CABINET SECRETARY CAPITAL PROGRAMME

Project	Project Description	Project	Gross	Expend		Estin	nated Payr		
Ref		Sponsor	Cost	to 31.3.13	2013/14	2014/15	2015/16	2016/17	2017/18
			£'000	£'000	£'000	£'000	£'000	£'000	£'000
	Continuing Projects								
	Port								
CP0093	Port Workshops Relocation	M Hunt	362	330	32				
CP0108	Dock Gate Capital Repairs	M Hunt	80	53	27				
CP0109	Tug Boat	M Hunt	150	111	39				
CP0152	Harbour Mobile Crane	M Hunt	3,000		3,000				
	Planning and Land Use								
CP0096	Old Sunderland Townscape Heritage Initiative	N Wood	2,327	834	1,493				
	Carbon Management								
CP0097	Solar PV Panels	F Serajian	722	712	10				
CP0179	Improving Energy Management of Buildings	F Serajian	150	108	42				
CP0100	Seafront Seafront - Marine Walk Masterplan Ph1	N Wood	1,500	1,464	36				
CP0111	Roker Pier and Lighthouse	N Wood	1,403	60	405	938			
CP0100	Seafront - Marine Walk Masterplan Ph2	N Wood	4,179	259	2,040	1,880			
	Economic Development Grants								
CP0103	Provision for Economic Development	I Williams	4,225	478	987	690	690	690	690
	Management of Council Land and								
000100	Buildings	F 0 "	F 000	000	4 500	4 400	400	400	400
CP0106	Property Planned Capital Maintenance	F Serajian	5,000	892	1,508	1,400	400	400	400
CP0107	Low Water Corrosion / Riverside	F Serajian	200			200			
	Repairs								
TOTAL C	ONTINUING PROJECTS	ı	23,298	5,301	9,619	5,108	1,090	1,090	1,090
	Projects Commencing 2013/14								
	Seafront								
CP0144	Old North Pier Technical Investigation	L Clark	150		150				
	Port								
CP0145	Infrastructure	M Hunt	5,680		680	1,000	4,000		
	Dock Repairs	M Hunt	600		87	513			
	Road Repairs and Lighting	M Hunt	100	33	67				
CP0148	Miscellaneous Capital Plant and Equipment	M Hunt	500	3	497				
TOTAL P	ROJECTS COMMENCING 2013/14		7,030	36	1,481	1,513	4,000		

## CABINET SECRETARY CAPITAL PROGRAMME

Project Ref	Project Description	Project Sponsor	Gross Cost	to	Estimated Payments					
IXEI		эропзог	Cost	31.3.13	2013/14	2014/15	2015/16	2016/17	2017/18	
			£'000	£'000	£'000	£'000	£'000	£'000	£'000	
CP0182	Projects Commencing 2014/15 Port Dock Gates	M Hunt	270			270				
TOTAL P	ROJECTS COMMENCING 2014/15		270			270				
TOTAL C	APITAL PROGRAMME		30,598	5.337	11,100	6,891	5,090	1,090	1,090	

### CAPITAL INVESTMENT PLANS AND LINKAGES TO SERVICE OBJECTIVES AND STRATEGIC PRIORITIES

The Children's Services capital programme will contribute towards meeting the five Aims of the Sunderland Economic Masterplan:

- A new kind of university city
- A national hub of the low-carbon economy
- A prosperous and well-connected waterfront city centre
- An inclusive city economy for all ages
- A one city approach to economic leadership

#### **OUTCOMES FROM COMPLETED CAPITAL SCHEMES**

- Ongoing delivery of the Asset Management Strategy with capital works around roofing, window replacement, heating improvements, fire detection works, water hygiene improvements and health and safety issues addressed in a number of nursery, primary, secondary and special schools across the city.
- Increased primary capacity in Washington following the completion of phased works at Biddick Primary School and Lambton Primary School.
- Discontinuation of provision at Bishop Harland CE VA Primary School with nursery children now accommodated at Hylton Redhouse Nursery (expanded Summer 2013) and increased capacity Northern Saints CE VA Primary School (formally Hylton Redhouse Primary School - works ongoing).

### **KEY MEDIUM TERM PRIORITIES**

- To continue to address the most urgent condition priorities, health and safety work and major capitalised repairs in the secondary, primary, nursery and special school sector as identified from Children's Services Asset Management Planning data.
- To address pressure on primary school places in particular areas of the City to ensure there are sufficient school places to meet demand for reception places.
- To support schools in using the reduced level of devolved formula capital allocations to address the priorities identified in their asset management plans.
- Extend supported accommodation for vulnerable young people.
- To maintain children's homes to a standard required to meet at least the minimum standards against which Sunderland are inspected by OFSTED twice per annum, and also to fulfill the requirements of the council as Corporate Parents.

### HOW THE PROGRAMME CONTRIBUTES TO VALUE FOR MONEY AND EFFICIENCY

- Effective commissioning arrangements ensure maximum cost efficiencies are made in works.
- Where possible capital investment is targeted towards refurbishment of existing facilities and redevelopment of former classrooms as opposed to new build and expansion.
- Continue to deliver a capital programme focused on energy efficiency and long term cost benefits (such as boiler and window replacement).

### CAPITAL INVESTMENTS FOR THE YEAR AHEAD

### **Ongoing Commitments**

- Barbara Priestman Special School Delivery of a new '6<sup>th</sup> Form Block' to be delivered in 2014/15.
- Lambton Primary and Biddick Primary Further phased capital works to facilitate a capacity increase for the 2014/15 Reception Cohort.
- Continuation of capital works to meet asset management works identified in 2013/14.
- Delivery of capital works in relation to the Coalition's 'Two Year Old Offer'.
- Delivery of facilities at Farringdon Academy for commissioned ASD places.

### **New Starts**

- Capital works to continue to provide window replacements, heating improvements, roofing works and urgent health and safety works at a number of maintained nursery, primary, secondary and special schools.
- Ongoing delivery of works associated with Priority Schools Building Programme (PSBP) at Hetton School, Hylton Castle Primary, Shiney Row Primary and Usworth Grange Primary including the delivery of a start-up initiative to replace furniture and heavy equipment in time for the opening of the new schools. Usworth Grange will be the first to be completed with delivery of the new school anticipated in October 2014. Remaining schools are anticipated to be completed by 2016. In the interim the schools will remain in the local authority's asset management programme.
- Capital works in relation to increased capacity in across the city's Primary Special sector with focus on increasing the number of commissioned ASD places.

- Development of facilities at Pallion Skills Centre to accommodate the Pupil Referral Unit's move from existing site at the Cheadle Centre.
- Delivery of capital works in relation to the Coalition's 'Universal Infant Free School Meals Offer' with priorities addressing poor/undersupply of kitchens in Infant/ Primary schools in Sunderland. £0.443m Capital grant has been provided by the Coalition Government for this purpose, but the budget for these works will be £0.750m to reflect the full kitchen capital requirements to achieve this agenda, with the balance funded from Capital Maintenance grant.

### SUMMARY

Project Description	Gross Cost	Expend to 31.3.13	Estimated Payments						
	£'000	£'000	2013/14 £'000	2014/15 £'000	2015/16 £'000	2016/17 £'000	2017/18 £'000		
MAIN BLOCK									
Continuing Projects	21,802	14,247	3,941	3,614					
Projects Commencing 2013/14	4,502		1,053	1,118	2,331				
Projects Commencing 2014/15	3,978			1,555	1,003	1,420			
Projects Commencing 2015/16	508					508			
Projects Commencing 2016/17	533					533			
Projects Commencing 2017/18									
TOTAL CAPITAL EXPENDITURE	31,323	14,247	4,994	6,287	3,334	2,461			

### METHOD OF FINANCING ESTIMATED CAPITAL EXPENDITURE

Source of Finance		Estin	nated Reso	ources	
	2013/14 £'000	2014/15 £'000	2015/16 £'000	2016/17 £'000	2017/18 £'000
FROM EXTERNAL SOURCES Loans					
- Department for Education - Capital Maintenance	2,166	867	2,524	1,420	
- Department for Education - Basic Needs	1,034	3,886	306	1,041	
- Department for Education - Other - Standards Fund	100				
- Department for Education - Devolved Formula Grant	1,040	1,091	504		
- Department for Education - Other - Short Breaks	81				
- Department for Education - Other - Two Year Old Offer	553				
- Department for Education - Universal Infant Free School Meals		443			
Total External Sources	4,974	6,287	3,334	2,461	
FROM INTERNAL SOURCES					
Reserves					
- Strategic Investment Reserve					
- Unutilised RCCO Reserve	20				
Total Internal Sources	20				
TOTAL FINANCING	4,994	6,287	3,334	2,461	

Project	Project Description	Project	Gross	Expend		Estim	ated Payr	nents	
Ref		Sponsor	Cost	to 31.3.13	2013/14	2014/15	2015/16	2016/17	2017/18
			£'000	£'000	£'000	£'000	£'000	£'000	£'000
	Continuing Projects								
	Continuing Projects DFC								
CP0085	Schools Devolved Capital to 2012/13	B Scanlon	8,091	6,563	1,040	488			
	Asset Management								
CP0155	Barbara Priestman School - Specialist Status	C Barker	100		100				
CP0088	Primary School Asset Management - Allocations to 2012/13	B Scanlon	7,515	3,439	1,850	2,226			
CP0088	Secondary School Asset Management - Allocations to 2012/13	B Scanlon	4,361	4,061	300				
CP0088		B Scanlon	150		150				
CP0088		B Scanlon	1,025		300	725			
CP0088	EAW - School Asset Management - Allocations to 2012/13	B Scanlon	275		100	175			
	Other								
CP0089	Capita One V4 Upgrade	B Scanlon	185	165	20				
CP0092	Short Breaks Provision for Disabled Children	B Scanlon	100	19	81				
TOTAL C	ONTINUING PROJECTS		21,802	14,247	3,941	3,614			
	Projects Commencing 2013/14								
	DFC								
CP0085	Schools Devolved Capital 2013/14 allocation	B Scanlon	603			603			
	Asset Management								
CP0088	Secondary School Asset Management - 2013/14 Allocation	B Scanlon	350				350		
CP0088	Primary School Asset Management - 2013/14 Allocation	B Scanlon	1,681			515	1,166		
CP0088		B Scanlon	230				230		
CP0088	School Asset Management Programmes - unallocated - 2013/14 Allocation	B Scanlon	1,015		500		515		
	Other								
CP0088	Derwent Hill	B Scanlon	70				70		
CP0154	Two Year Old Offer	B Scanlon	553		553				
TOTAL P	 ROJECTS COMMENCING 2013/14		4,502		1,053	1,118	2,331		

Project Ref	Project Description	Project Sponsor	Gross Cost	Expend to		Estim	ated Payn	nents	
		оролго.	£'000	31.3.13 £'000	2013/14 £'000	2014/15 £'000	2015/16 £'000	2016/17 £'000	2017/18 £'000
	Projects Commencing 2014/15 Asset Management								
CP0085	Schools Devolved Capital 2014/15 allocation	B Scanlon	504				504		
CP0088	School Asset Management Programmes - unallocated - 2014/15 Allocation	B Scanlon	2,724			805	499	1,420	
	Other								
CP0190	Universal Infant Free School Meals	B Scanlon	750			750			
TOTAL P	ROJECTS COMMENCING 2014/15		3,978			1,555	1,003	1,420	
CP0088	Projects Commencing 2015/16 School Asset Management Programmes - unallocated - 2015/16 Allocation	B Scanlon	508					508	
TOTAL P	ROJECTS COMMENCING 2015/16		508					508	
CP0088	Projects Commencing 2016/17 School Asset Management Programmes - unallocated - 2016/14 Allocation	B Scanlon	533					533	
TOTAL P	ROJECTS COMMENCING 2016/17	I	533					533	
TOTAL C	APITAL PROGRAMME		31,323	14,247	4,994	6,287	3,334	2,461	

### HEALTH, HOUSING AND ADULT SERVICES CAPITAL PROGRAMME

### CAPITAL INVESTMENT PLANS AND LINKAGES TO SERVICE OBJECTIVES AND STRATEGIC PRIORITIES

The Health, Housing and Adults Services capital programme will contribute towards meeting the five Aims of the Sunderland Economic Masterplan:

- A new kind of university city
- A national hub of the low-carbon economy
- A prosperous and well-connected waterfront city centre
- An inclusive city economy for all ages
- A one city approach to economic leadership

### It aims to do this by:

- Working closely with all its partners as well as the loan administrator to ensure consistency of support for homeowners needing financial help to ensure their home is of a decent standard and apply the criteria outlined in the Financial Assistance Policy.
- Continue the delivery of Disabled Facilities Grants.

### **OUTCOMES FROM COMPLETED CAPITAL SCHEMES**

- Area Renewal programme has contributed towards a sustainable community and neighbourhood through an increase in housing choice with the development of 65 new housing units in Phase 2 in Castletown which was completed in October 2013. There have been 2 additional acquisitions of land and homes at Hetton Downs through SHIP and Homes and Communities Agency (HCA) funding. These have contributed to site assembly for new housing.
- Empty Properties Fund 4 empty homes have been refurbished and have been reoccupied through DCLG/HCA and Council New Homes Bonus Funding.
- 522 Disabled Facilities Grants have been awarded to date in 2013/2014 allowing much needed adaptations to be carried out to properties.

#### **KEY MEDIUM TERM PRIORITIES**

#### Area Renewals.

- Improving the quality and choice of affordable accommodation, with emphasis being placed upon Council Renewal Areas.
- Continue to improve the housing stock in terms of decency for habitation in the private housing sector particularly targeting standards in the private rented sector.
- Encourage more private landlords to become accredited and raise housing conditions and standards in the private sector.

Bring empty properties back into use.

- The Regional Loans Programme will be under review in 2014/2015 as attempts are made to attract further funding to enable a 'revolving loan fund' that was initially anticipated. The programme is now linking with Warm Up North as there are benefits to each programme to work together to best support the residents of the City
- Ensure the Regional Loans Scheme work fits with the Housing Financial Assistance Policy that is currently out for consultation with residents (to 31/1/2014) and meets the requirements subsequently endorsed by the HHAS Scrutiny Panel.

### HOW THE PROGRAMME CONTRIBUTES TO VALUE FOR MONEY AND EFFICIENCY

The Regional Loan Scheme Programme enables a number of homeowners to remain in their own homes and is therefore linked to health services and public health, therefore there are hidden financial benefits that data may be able to capture going forward.

## CAPITAL INVESTMENTS FOR THE YEAR AHEAD Ongoing Commitments

- Area Renewal continues with the acquisition of properties at Maudlin Street, the Springboard property, the former Dairy, the Elizabeth Fleming Care Home and Gentoo sites at Hetton Downs. A feasibility study is currently underway in Fairy, Edward and Caroline Streets in Hetton Downs which will provide a preferred option for intervention and investment in the street. This may include DECC funding and S106 affordable homes funding.
- Empty Homes Clusters Scheme New Homes Bonus and HCA funding has been awarded to refurbish 70 properties by March 2015. To date 4 homes have been refurbished with 29 applications going through the process.

### HEALTH, HOUSING AND ADULT SERVICES CAPITAL PROGRAMME

- Back on the Map has been provided of £0.327m to acquire and refurbish 5 empty properties to rehouse homeless families.
- £0.250m is available for equity loans for owners of empty properties to refurbish them and bring them back into use.
- Decent homes assistance linked to the Financial Assistance Policy as at January 2014 a total of 21 loans have been given to homeowners in Sunderland to ensure their homes meets the decent homes standard. The loans repaid by homeowners to the Loans Administrator, are re-invested back so are available for other potential homeowners. Sunderland City Council acts as lead authority for the 12 NE Local Authorities participating in the scheme.

### **New Starts**

• Disabled Facilities Grants carry out adaptations to disabled person's properties helps to ensure that people can remain in their own properties for as long as possible in a safe and secure environment.

## HEALTH, HOUSING AND ADULT SERVICES CAPITAL PROGRAMME

### SUMMARY

Project Description	Gross Cost	Expend		Estimated Payments					
		31.3.13	2013/14	2014/15	2015/16	2016/17	2017/18		
	£'000	£'000	£'000	£'000	£'000	£'000	£'000		
MAIN BLOCK									
Continuing Projects	13,050	7,315	1,974	3,761					
Projects Commencing 2013/14	2,512		2,512						
Projects Commencing 2014/15	2,496			2,496					
Projects Commencing 2015/16	3,360				3,360				
Projects Commencing 2016/17									
Projects Commencing 2017/18									
TOTAL CAPITAL EXPENDITURE	21,418	7,315	4,486	6,257	3,360				

### METHOD OF FINANCING ESTIMATED CAPITAL EXPENDITURE

Estimated Resources								
2013/14 £'000	2014/15 £'000	2015/16 £'000	2016/17 £'000	2017/18 £'000				
1,417	1,467	1,787						
300	926	873						
377	25							
117	161							
392								
1,142	2,551							
130	130	130						
3,875	5,260	2,790						
570		570						
	39							
12	958							
29								
611	997	570						
4 496	6 2F7	2 260						
·	1,417 300 377 117 392 1,142 130 3,875	£'000     £'000       1,417     1,467       300     926       377     25       117     161       392     1,142     2,551       130     130       3,875     5,260       570     39       12     958       29     611     997	£'000         £'000         £'000           1,417         1,467         1,787           300         926         873           377         25         117           1392         1,142         2,551           130         130         130           3,875         5,260         2,790           570         39         570           4         958         29           611         997         570	£'000       £'000       £'000       £'000         1,417       1,467       1,787         300       926       873         377       25         117       161         392       1,142       2,551         130       130       130         3,875       5,260       2,790         570       570         39       12       958         29       570				

# HEALTH, HOUSING AND ADULT SERVICES CAPITAL PROGRAMME

Project Ref	Project Description	Project Sponsor	Gross Cost	Expend to		Estima	ated Payn	nents	
1101		Оролоол	0000	31.3.13					
					2013/14	2014/15		2016/17	2017/18
			£'000	£'000	£'000	£'000	£'000	£'000	£'000
	Continuing Projects								
	Adult Services								
CP0060	Swift Enhancements	G King	820	762	58				
CP0061	Managing Income	G King	22	12	10				
CP0062	Telecare	G King	100		75	25			
CP0063	Adults Information System	G King	50	8	42				
	Document Management System (Road Map)	G King	100	66	34				
	Private Sector Renewal Grants	A Caddick	300	283	17				
CP0066	Mobile Portal	G King	200	182	18				
CP0069	Sunderland Energy Efficiency Program (SEEP)	A Caddick	86	57	29				
	Minor Works (Improvements to Care and Support)	G King	150	139		11			
CP0081	Regional Loans Scheme	A Caddick	100		45	55			
	Housing Services								
CP0071	Eppleton (SHIP)	A Caddick	1,058	848	49	161			
	Hetton Downs (HCA)	A Caddick	8,038	4,345	1,142	2,551			
CP0073	Castletown Block Improvements	A Caddick	623	572	51				
CP0077	Empty Property Action Plan	A Caddick	752	41	145	566			
CP0083	Cluster of Empty Homes	A Caddick	651		259	392			
TOTAL C	ONTINUING PROJECTS		13,050	7,315	1,974	3,761			
	Projects Commencing 2013/14								
	Adult Services								
	Minor Works (Improvements to Care and	G King	150		150				
	Support) Document Management System (Road	G King	16		16				
CP0080	Map) Disabled Facilities Grants 2013/14	A Caddick	2,346		2,346				
TOTAL P	ROJECTS COMMENCING 2013/14		2,512		2,512				
	Projects Commencing 2014/15								
CP0078	Adult Services Minor Works (Improvements to Care and	G King	150			150			
	Support) Disabled Facilities Grants 2014/15	A Caddick	2,346			2,346			
TOTAL P	ROJECTS COMMENCING 2014/15	1	2,496			2,496			
			2,430			2,430			
	Projects Commencing 2015/16 Adult Services								
	Minor Works (Improvements to Care and Support)	G King	150				150		
	Disabled Facilities Grants 2015/16	A Caddick	2,487				2,487		
CP0157	Reablement Services	A Caddick	723				723		
TOTAL P	ROJECTS COMMENCING 2015/16	•	3,360				3,360		
TOTAL	ADITAL DDOCDAMME		24 440	7 245	4 400	6 257	2 260		<u> </u>
IUIAL	APITAL PROGRAMME		21,418	7,315	4,486	6,257	3,360		

### PUBLIC HEALTH, WELLNESS AND CULTURE CAPITAL PROGRAMME

### CAPITAL INVESTMENT PLANS AND LINKAGES TO SERVICE OBJECTIVES AND STRATEGIC PRIORITIES

The Public Health, Wellness and Culture capital programme will contribute towards meeting the five Aims of the Sunderland Economic Masterplan:

- A new kind of university city
- A national hub of the low-carbon economy
- A prosperous and well-connected waterfront city centre
- An inclusive city economy for all ages
- A one city approach to economic leadership

#### It aims to do this by:

 Sourcing funding and establishing key partnerships to further develop the Council's sporting and cultural offer to residents.

### **OUTCOMES FROM COMPLETED CAPITAL SCHEMES**

- Library redesign works have seen improved access to services which include, updated ICT provision, the introduction of the e-book and e-audio book service and free wi-fi in static libraries.
- The North East Land, Sea and Air Musuem (NELSAM) Display and Warehouse has contributed to the development of a tram shed extension.
- The Hylton Castle Redevelopment will support a phase two bid to the Heritage Lottery Fund to repair, redevelop and rejuvenate the medieval Gatehouse, providing a centre for interpretation, events, exhibitions and activities that will reconnect the history of the castle with the community and the city.
- The new changing pavilion at Northern Area Playing Fields has provided a sustainable facility and base from which Washington AFC can provide football development opportunities for a range of age groups.
- The new changing pavilion at Billy Hardy Sports Complex has provided a sustainable facility and base from which local football teams and cricket teams can provide sport development opportunities for a range of age groups.
- Roker illuminations Investment in additional lighting including the unique Alice in Wonderland feature enabled the Council to build on the success of the 2012/2013 Illuminations. Thousands of visitors, recording consistently high satisfaction levels, enjoyed an enriched experience within Roker Park and outside of it as lighting was extended beyond the Park itself.

### **KEY MEDIUM TERM PRIORITIES**

- To ensure that the Council's sporting and cultural assets are fit for purpose.
- To provide sporting and cultural facilities that increase uptake and provide opportunities for participation.
- Review of sporting and cultural facilities that will meet the needs of the residents and visitors to Sunderland.

### HOW THE PROGRAMME CONTRIBUTES TO VALUE FOR MONEY AND EFFICIENCY

In developing measures to improve economic prosperity, value for money will be achieved through a range of measures including:

- Maximising external funding.
- Work with internal and external partners to improve community safety.
- Efficiencies will be achieved through improved procurement techniques and monitoring arrangements.

## CAPITAL INVESTMENTS FOR THE YEAR AHEAD Ongoing Commitments

- Continued work for the provision of a replacement leisure centre within Washington, which will feature an
  indoor sports hall, a 25m swimming pool, learner pool, Wellness Centre, steam/sauna and outdoor football
  facilities. The replacement facility will open in 2015.
- Continued commitment to support the Bowes Railway Museum's wagon shop repairs.
- St Peter's Rubic Realm the landscape vision project will deliver environmental improvements to the surrounds of St Peter's church, including works to interpret the monastic footprint and new feature lighting to the Church.

## PUBLIC HEALTH, WELLNESS AND CULTURE CAPITAL PROGRAMME

### SUMMARY

Project Description	Gross Cost	Expend to		Estin	nated Payr	nents	
		31.3.13	2013/14	2014/15	2015/16	2016/17	2017/18
	£'000	£'000	£'000	£'000	£'000	£'000	£'000
MAIN BLOCK							
Continuing Projects	14,371	480	3,664	9,270	957		
Projects Commencing 2013/14	889		889				
Projects Commencing 2014/15							
Projects Commencing 2015/16							
Projects Commencing 2016/17							
Projects Commencing 2017/18							
TOTAL CAPITAL EXPENDITURE	15,260	480	4,553	9,270	957		

### METHOD OF FINANCING ESTIMATED CAPITAL EXPENDITURE

Source of Finance		Estim	ated Reso	urces	
	2013/14 £'000	2014/15 £'000	2015/16 £'000	2016/17 £'000	2017/18 £'000
FROM EXTERNAL SOURCES					
Loans					
- Unsupported Borrowing	2,886	9,270	957		
Grants from Other Public Bodies	,,,,,,,,,,,,,,,,,,,,,,,,,,,,,,,,,,,,,,,	, ,			
- English Heritage Lottery Grants	115				
- Football Foundation	200				
- Sport England	150				
Other External Funding	74				
Total External Sources	3,425	9,270	957		
FROM INTERNAL SOURCES					
Revenue Contributions					
- People's Services	18				
Reserves					
- Strategic Investment Reserve	100				
- Strategic Investment Plan Reserve	590				
- Unutilised RCCO Reserve	146				
- Working Neighbourhood Reserve	224				
- Section 106 Reserve	50				
Total Internal Sources	1,128				
TOTAL FINANCING	4,553	9,270	957		

# PUBLIC HEALTH, WELLNESS AND CULTURE CAPITAL PROGRAMME

Project Ref	Project Description	Project Sponsor	Gross Cost	Expend to		Estim	ated Payn	nents	
IXEI		эропзог	Cost	31.3.13	2013/14	2014/15	2015/16	2016/17	2017/18
			£'000	£'000	£'000	£'000	£'000	£'000	£'000
	Continuing Projects								
	Sports Facilities								
CP0044	Billy Hardy Pavillion (FF)	J Gray	553	99	454				
CP0044	Northern Area Pavillion (FF)	J Gray	560		560				
CP0049	Football Pavillion Improvements Leyburn Grove	J Gray	70	2	68				
CP0053	Washington Leisure Centre	J Gray	11,300	244	2,047	8,052	957		
	Culture and Tourism								
CP0051	St Peter's Public Realm	N Wood	1,700	82	400	1,218			
CP0052	Bowes Railway Museum Wagonshop Repairs	J Gray	35		35				
CP0178	Stadium Aquatic Centre	M Poulter	153	53	100				
TOTAL C	ONTINUING PROJECTS		14,371	480	3,664	9,270	957		
	Projects Commencing 2013/14								
CP0158	Library Redesign	J Gray	500		500				
CP0176		J Gray	165		165				
CP0177	Roker Illuminations	J Gray	128		128				
CP0171	North East Land, Sea and Air Museum Display & Warehouse	J Gray	96		96				
TOTAL P	ROJECTS COMMENCING 2013/14	4	889		889				
TOTAL O	APITAL PROGRAMME		15,260	480	4,553	9,270	957		

### CAPITAL INVESTMENT PLANS AND LINKAGES TO SERVICE OBJECTIVES AND STRATEGIC PRIORITIES

The City Services capital programme will contribute towards meeting the five Aims of the Sunderland Economic Masterplan:

- A new kind of university city
- A national hub of the low-carbon economy
- A prosperous and well-connected waterfront city centre
- An inclusive city economy for all ages
- A one city approach to economic leadership

### It aims to do this by:

- Maintaining the existing highway including its bridges and structures in a safe and serviceable condition.
- Securing the safe and efficient movement and appropriate access for goods and people using the city's highways.
- Securing improvements to existing highways and the construction of new highways.
- Maintaining and enhancing coastal and seafront structures.
- Sourcing funding and establishing key partnerships to further develop the Council's play and urban games facilities for children and young people.

### **OUTCOMES FROM COMPLETED CAPITAL SCHEMES**

### Transport:

The following schemes have been completed, or are expected to have been completed, by the end of March 2014;

- Completion of the Highway Maintenance Programme which included over 80 road strengthening and footway reconstruction schemes.
- Bridge Maintenance Completion of Penshaw Bridge refurbishment scheme.
- Cycle Improvement Schemes: Refurbishment of Coast to Coast (C2C) Cycleway at Sunderland Enterprise Park/Southwick/St Peters and construction of Trans Sunderland Cycle Route Phase 1 A1290.
- Design and implementation of traffic improvement schemes at Leechmere Road, North Road, Barmston Village perimeter road, A183 Whitburn Road (St Peter's Way to City boundary) and Durham Road (City Centre to A19).
- Consultation on and development of 20mph Zones in Silksworth, Plains Farm and Marley Pots.
- New Traffic Signals at the junction of Washington Road and Ferryboat Lane.
- Refurbishment of Traffic Signals at the junctions of Newcastle Road / Thompson Road (The Grange) and Toward Road/ Park Road.
- Better Bus Area Scheme Borough Road Improvements which included carriageway widening to provide two
  way bus traffic between Fawcett Street and Frederick Street, in order to reduce bus journey distances and
  vehicle emissions.
- Public Transport Schemes Minor Bus Improvements and Green Terrace Improvements involving one way traffic flow (north) and the reallocation of road space to reduce parking problems and improve access.
- Parking Management Systems at Sunderland Royal Hospital and Stadium of Light.
- Vehicle Actuated Signs Implementation and rotation programme targeting sites in every Ward throughout the City.
- Electric Vehicle Recharging Points continuing with installation of electric vehicle charging points in Sunderland.
- CCTV Road Safety and Enforcement Vehicle (Camera Car) assisting in the enforcement of parking restrictions outside schools, on pedestrian crossings, bus stop clearways, cycle lanes and Loading Bays.
- Clean Bus Technology Fund Sunderland City Council and Durham County Council were jointly awarded a grant from Department for Transport's Clean Bus Technology Fund (CBTF) for bus operator Go North East to retrofit 19 buses that run between Sunderland and Durham. The retrofitted technology will help reduce emissions from buses and improve air quality.

### Flood and Extreme Weather Mitigation

- Improvements to flow at Bog Row Footbridge, The Quay, Hetton.
- Completion of Hendon Burn Culvert Flood Risk Assessment.
- Completion of Deptford Culvert Flood Risk Assessment.
- Drainage improvements at various locations including Dunelm Drive, Osman Terrace, Rachel Close, Coach Road Estate, North Hylton Road, Springwell Road, Blind Lane.

### Parks

• Roads and footpaths in the events area at Herrington Country Park have been replaced with a durable metalled surface to enable planned events to proceed whilst minimising damage to structures within the park.

### Play Provision:

Play area upgrades have been completed at Kirklee, Hylton Castle, South Hylton and Oxclose and a new wheeled sports park has been developed at Community North Sports Complex.

#### **KEY MEDIUM TERM PRIORITIES**

- Structural highway maintenance works to roads, footways and structures.
- Continue to support plans for the regeneration of the City Centre, River Corridor and Enterprise Zone.
- Coast Protection Works to protect coastal assets.
- Development of the Sunderland Strategic Transport Corridor (SSTC) which will contribute to reducing congestion, improving quality of the environment, economic success and reducing social exclusion. The transport corridor will extend from West Wear Street at the south side of the Wearmouth Bridge to the A19/A1231 including a new Wear Bridge crossing.
- Deliver the Local Sustainable Transport Fund (LSTF) project to support economic growth and reduce carbon emissions, delivering cleaner environments and improved air quality, enhanced safety and reduced congestion.
- Development of a programme of flood defence and drainage measures in response to increased flooding
- Improve cycling provision across the city.
- An efficient and fit for purpose vehicle fleet to deliver front line services.

### HOW THE PROGRAMME CONTRIBUTES TO VALUE FOR MONEY AND EFFICIENCY

- Many of the capital schemes contribute to improving traffic flows and reducing congestion within the city. This enables more efficient access to key sites contributing to the continued economic development of the city.
- Highway and bridge maintenance schemes ensure that the asset is maintained to a good condition to ensure the network can be used safely and conveniently by all users.
- Replacing older vehicles will reduce fuel consumption, cut carbon emissions and reduce maintenance costs.

### CAPITAL INVESTMENTS FOR THE YEAR AHEAD **Ongoing Commitments**

- Continue the programme of investment in schemes to improve the safety of highway users.
- Improvements to pedestrian and cycling facilities and safer routes to schools through the Local Sustainable Transport Fund.
- Commence the construction of the first phase of the Sunderland Strategic Transport Corridor (New Wear
- Continue the programme of investment in schemes to improve conditions for cyclists and to promote sustainable transport.
- Continue the programme of investment in schemes to improve the condition of highways and their structures.
- Development of Route Action Plans for highway network management enhancements including Pinch Point schemes at the A19/A690 and A19/A183 junctions.
- Continue the programme of Public Transport Initiatives.
- Coast protection works to prevent coastal erosion and flooding that may adversely impact residential and business properties.
- Works to mitigate the effect of extreme weather conditions such as the installation of new drainage systems, repair highways drainage networks, consolidation of unstable land and creating physical barriers for surface water to run off land.
- The new waste transfer station at Jack Crawford House is almost complete, from which waste from the City will be taken to the new 'energy from waste plant' on Teesside under the new PFI contact from early 2014/15. This will reduce the Council need for landfill to less than 5% of waste produced.
- Works to improve the physical appearance of Sunderland Crematorium.
- The regeneration of Rectory Park in Houghton to be carried out subject to successful Heritage Lottery Fund grant applications.

#### **New Starts**

- Low Carbon Enterprise Zone Transport Infrastructure including development of Route Action Plans for highway network management enhancements for Local Pinch Point funded schemes at the A19/A690 and A19/A183 junctions. Preparatory design work is currently underway. Also works funded by the Regional Growth Fund to improve transport infrastructure including A19/A1290 junction signalisation, A1290 Nissan Access signal improvements, A1290/Cherry Blossom Way signalisation and associated pedestrian and cycleway improvements.
- Replacement of safety fences at priority locations identified, to ensure that public safety is not compromised.
- Replacement of fleet vehicles and plant including gritters, tandem vibration rollers and precinct paving scrubbers.

- Replacement of 3 electric cremators which are reaching the end of their operational life with more modern and efficient versions.
- Renew funding for Flood and Extreme weather allocation to provide the installation of new drainage systems, repair of highways drainage networks and creating physical barriers for surface run off from land. This takes into account the requirement of use of the current allocation to repair storm damaged walls at Seaburn.
- Continue a programme of play and urban games investment to maintain the standard of the city's existing play areas using Section 106 developer contributions.

### **SUMMARY**

Project Description	Gross Cost	Expend to	Estimated Payments				
		31.3.13	2013/14	2014/15	2015/16	2016/17	2017/18
	£'000	£'000	£'000	£'000	£'000	£'000	£'000
MAIN BLOCK							
Continuing Projects	174,183	59,095	3,793	10,806	36,317	54,362	9,810
Projects Commencing 2013/14	19,303		12,693	2,310	2,100	1,600	600
Projects Commencing 2014/15	15,965			13,195	2,330	440	
Projects Commencing 2015/16	900				900		
Projects Commencing 2016/17							
Projects Commencing 2017/18							
TOTAL CAPITAL EXPENDITURE	210,351	59,095	16,486	26,311	41,647	56,402	10,410

### METHOD OF FINANCING ESTIMATED CAPITAL EXPENDITURE

Source of Finance	Estimated Resources							
	2013/14	2014/15	2015/16	2016/17	2017/18			
	£'000	£'000	£'000	£'000	£'000			
FROM EXTERNAL SOURCES								
Loans - Unsupported Borrowing	9,265	9,934	3,267	5,766	10,410			
Government Grants	,		-, -	-,	-, -			
- Department for Transport - Local Transport Plan Grant	5,090	6,663						
- Department for Transport - S31 Transport Grant	,,,,,	,,,,,,	33,967	48,596				
- Department for Transport - Local Sustainability Transport Fund	183		,	-,				
- Department for Transport - Other	541							
- Coast Protection	334	182	283	700				
- Better Bus Fund	119							
- Department of Business, Innovation and Skills - Regional Growth Fund		5,440	1,700					
Grants from Other Public Bodies								
- English Heritage Lottery Grants		900	900	900				
- Homes and Communities Agency	125							
- Nexus	327	450						
Other External Funding	18	60						
Total External Sources	16,002	24,798	40,117	55,962	10,410			
FROM INTERNAL SOURCES								
Revenue Contributions								
- Strategic Initiatives Budget	216							
Reserves								
- Strategic Investment Reserve	13	397						
- Strategic Investment Plan Reserve		609						
- Unutilised RCCO Reserve	50	184	630	142				
- Working Neighbourhoods Reserve			900	298				
- Section 106 Reserve	205	323						
Total Internal Sources	484	1,513	1,530	440				
TOTAL FINANCING	16,486	26,311	41,647	56,402	10,410			

Project Ref	Project Description	Project	Gross Cost	Expend	Estimated Payments				
I.G.		Sponsor	CUSI	to 31.3.13	2013/14	2014/15	2015/16	2016/17	2017/18
			£'000	£'000	£'000	£'000	£'000	£'000	£'000
	Continuing Projects								
	Major Highway Schemes								
CP0001	Southern Radial Route	L Clark	40,861	40,472	151	238			
CP0002	Central Route - Scheme Development & Land Costs	L Clark	2,215	1,854		361			
CP0003	SSTC Ph2 (New Wear Bridge)	L Clark	117,642	10,983	783	10,007	33,967	52,092	9,810
	Local Transport Plan								
CP0004	Penshaw Bridge	L Clark	1,054	837	217				
CP0005	Integrated Transport - Electric Vehicle	L Clark	163	129	34				
CD0004	Charging Points	I Clark	0.000	0.000	40				
CP0024 CP0025	Highway Maintenance Bridge Maintenance	L Clark	2,326	2,286	40				
CP0025	Integrated Transport - Economy	L Clark L Clark	252 808	43 429	209 379				
CP0026	Integrated Transport - Economy Integrated Transport - Place	L Clark	829	429	379				
CP0027	Integrated Transport - Place Integrated Transport - People	L Clark	753	548	205				
CP0026	Additional Transport Priorities	L Clark	2,000	340	203		1,000	1,000	
CP0030	Local Sustainable Transport Fund -	L Clark	2,000	53	183		1,000	1,000	
C1 0030	Safer School Routes	L Clark	230	33	103				
CP0032	Upgrade of C2C Cycleway (HCA)	L Clark	542	417	125				
CP0033	Coalfields Cycle Route	L Clark	60		60				
	Better Bus Areas Fund :-								
CP0034	Borough Road	L Clark	631	301	330				
	Parks								
CP0037	Thompson Park - Former Park Keepers House	F Serajian	49	2	47				
	Street Scene								
CP0009	Private Street works	L Clark	50		50				
CP0040	Waste Containers	L Clark	175	162	13				
	Coast Protection								
CP0015	Deptford Culvert Flood Risk Assessment	L Clark	24	2	22				
CP0016	Hendon Burn Culvert Safety Works	L Clark	364	81	283				
CP0017	Hendon Burn Culvert Flood Risk	L Clark	21	4	17				
CP0038	Assessment South Bents to Seaburn (SF1)	L Clark	120		120				
CP0039	Hendon Foreshore Barrier	L Clark	1,460		120	100	700	660	
CP0159	Port Revetments and Stone Hill Wall	L Clark	1,360			100	650	610	
	Play Provision								
	Play and Urban Games Strategy :								
CP0022	Kirklee Field	J Gray	100		100				
CP0023	North Area Skate Park	J Gray	88		88				
TOTAL	ONTINUING PROJECTS		174,183	59,095	3,793	10,806	36,317	54,362	9,810
יילר	OITHIUMO I NOULOID		117,103	59,093	3,733	10,000	30,317	J-4,302	3,010

Project Ref	Project Description	Project Sponsor	Gross Cost	Expend to	d Estimated Payments				
Kei		Sponsor	Cost	31.3.13	2013/14	2014/15	2015/16	2016/17	2017/18
			£'000	£'000	£'000	£'000	£'000	£'000	£'000
	Projects Commencing 2013/14								
	Local Transport Plan								
CP0024	Highway Maintenance	L Clark	5,257		2,857	600	600	600	600
CP0025	Bridge Maintenance	L Clark	600		600				
CP0026	Integrated Transport - Economy	L Clark	863		843	20			
CP0027	Integrated Transport - Place	L Clark	560		465	95			
CP0028	Integrated Transport - People	L Clark	879		879				
CP0006	Public Transport Schemes	L Clark	187		187				
CP0163	Houghton Cut Safety Works	L Clark	30		30				
CP0007	Local Safety Schemes (SIB/SIP)	L Clark	30		30				
CP0173	Clean Bus Technology Fund	L Clark	276		276				
	Flood & Coast Risk Management								
CP0160	Flood and Extreme Weather Mitigation	L Clark	1,630		600	530	500		
	Street Scene								
CP0165	Waste Transfer Station	L Clark	5,701		5,701				
CP0161	Improvements to the Crematorium	L Clark	140			140			
CP0162	Parks Harrington Bark Infrastructure	L Clark	150		150				
CP0162	Herrington Park Infrastructure Parks Improvement	L Clark	3,000		75	925	1,000	1,000	
		L Clark			75		1,000		
TOTAL P	PROJECTS COMMENCING 2013/14	I	19,303		12,693	2,310	2,100	1,600	600
	Projects Commencing 2014/15								
	Local Transport Plan								
CP0024	Highway Maintenance	L Clark	2,175			2,175			
CP0025	Bridge Maintenance	L Clark	350			350			
CP0026	Integrated Transport - Economy	L Clark	548			548			
CP0027	Integrated Transport - Place	L Clark	444			444			
CP0028	Integrated Transport - People	L Clark	545			545			
CP0006	Public Transport Schemes	L Clark	450			450	4 700		
CP0187	Low Carbon Enterprise Zone Transport Infrastructure	L Clark	8,810			7,110	1,700		
CP0184	Safety Fencing Replacement	L Clark	200			200			
	Flood & Coast Risk Management								
CP0160	Flood and Extreme Weather Mitigation	L Clark	500			500			
CI 0100	1 1000 and Extreme Weather Willigation	LOIAIN	300			300			
	Street Scene								
CP0185	Fleet Replacement	L Clark	1,560			490	630	440	
	Play Provision								
CP0189	Other Play Provision Schemes	J Gray	383			383			
TOTAL P	PROJECTS COMMENCING 2014/15		15,965			13,195	2,330	440	
·	Projects Commencing 2015/16		12,000			,	_,	1.0	
	Street Scene								
CP0186	Replacement of Cremators	L Clark	900				900		
	PROJECTS COMMENCING 2015/16		900				900		
TOTAL	NOTEO 13 CONTINENCING 2013/10		300	<u> </u>			300	<u> </u>	
TOTAL C	CAPITAL PROGRAMME		210,351	59,095	16,486	26,311	41,647	56,402	10,410
					1 ,	,	,		

# RESPONSIVE SERVICES AND CUSTOMER CARE CAPITAL PROGRAMME

#### CAPITAL INVESTMENT PLANS AND LINKAGES TO SERVICE OBJECTIVES AND STRATEGIC PRIORITIES

The Responsive Services and Customer Care capital programme will contribute towards meeting the five Aims of the Sunderland Economic Masterplan:

- A new kind of university city
- A national hub of the low-carbon economy
- A prosperous and well-connected waterfront city centre
- An inclusive city economy for all ages
- A one city approach to economic leadership

#### It aims to do this by:

- Continuing to provide and develop the infrastructure that supports the delivery of the Council's improvement priorities.
- Providing a seamless customer interface across all channels of access that resolves demand at the earliest
  possible opportunity and at the lowest cost to the Council providing accessible, consistent, responsive and high
  quality services.

#### **OUTCOMES FROM COMPLETED CAPITAL SCHEMES**

- Enhanced telephony platform implemented, resulting in compliance with statutory requirements, increased selfserve and the realisation of efficiency savings.
- Development of the customer services technology platform resulting in significant improvements to the customer experience, increased self-serve and the realisation of efficiency savings.

#### **KEY MEDIUM TERM PRIORITIES**

- Implementation of the Customer Service and Access Strategy action plan key principles.
- Delivery of the Customer Services Work programme.

#### HOW THE PROGRAMME CONTRIBUTES TO VALUE FOR MONEY AND EFFICIENCY

- The delivery of integrated customer services supports value for money by increasing first point of contact resolution, leading to less dual handling and increased efficiency.
- The implementation of the integrated technology platform will enable the wide-scale development of web selfserve and the associated benefits of channel shift.

# CAPITAL INVESTMENTS FOR THE YEAR AHEAD Ongoing Commitments

 Ongoing provision and development of the customer services technology platform to continue to improve the quality and accessibility of services.

# RESPONSIVE SERVICES AND CUSTOMER CARE CAPITAL PROGRAMME

## SUMMARY

Project Description	Gross Cost	Expend to	Estimated Payments				
	£'000	31.3.13 £'000	2013/14 £'000	2014/15 £'000	2015/16 £'000	2016/17 £'000	2017/18 £'000
MAIN BLOCK							
Continuing Projects	910	294	616				
Projects Commencing 2013/14							
Projects Commencing 2014/15							
Projects Commencing 2015/16							
Projects Commencing 2016/17							
Projects Commencing 2017/18							
TOTAL CAPITAL EXPENDITURE	910	294	616				

# METHOD OF FINANCING ESTIMATED CAPITAL EXPENDITURE

Source of Finance	Estimated Resources					
	2013/14 £'000	2014/15 £'000	2015/16 £'000	2016/17 £'000	2017/18 £'000	
FROM INTERNAL SOURCES						
Reserves - Unutilised RCCO Reserve	510					
Capital Receipts	106					
Total Internal Sources	616					
TOTAL FINANCING	616					

# RESPONSIVE SERVICES AND CUSTOMER CARE CAPITAL PROGRAMME

Project Ref	Project Description	Project Sponsor	Gross Cost	Expend to	Estillate Ne	Estimate Resources			
				31.3.13	2013/14	2014/15	2015/16	2016/17	2017/18
			£'000	£'000	£'000	£'000	£'000	£'000	£'000
CP0057	Continuing Projects Customer Care Customer Service Network Platform	L St Louis	910	294	616				
TOTAL CO	NTINUING PROJECTS		910	294	616				
TOTAL CA	PITAL PROGRAMME		910	294	616	1	1	1	1

# Prudential and Treasury Indicators 2014/2015 to 2016/2017

All of the prudential indicators fully reflect the requirements of International Financial Reporting Standards (IFRS) which were introduced from 1<sup>st</sup> April 2010. Should any of the Council's prudential indicators be exceeded during the year then they will be reported to Cabinet and where appropriate full Council at the next appropriate meeting following the change.

The indicators that must be taken into account are set out below:

P1 Actual capital expenditure incurred in 2012/2013 was £53.806 million and the estimates of capital expenditure to be incurred for the current and future years that are recommended for approval are:

	2013/14	2014/15	2015/16	2016/17
	£'000	£'000	£'000	£'000
Estimated Capital Expenditure	68,199	80,722	74,249	68,453

The capital expenditure plans set out in Appendix 3 provide details of the service activity of the Council. The treasury management function ensures that the Council's cash is organised in accordance with the relevant professional codes, so that sufficient cash is available to meet this service activity. The estimated spend is based on grant awards received and the profile of expenditure will be updated in the quarterly capital reviews to Cabinet as further grants awards are announced and projects are approved.

P2 Estimates of the ratio of financing costs to net revenue stream for the current and future years, and the actual figures for 2012/2013 are:

Ratio of financing costs to net revenue stream						
2012/2013	2013/2014	2014/2015	2015/2016	2016/2017		
Actual	<b>Estimate</b>	<b>Estimate</b>	<b>Estimate</b>	Estimate		
6.26%	7.12%	8.98%	11.47%	14.12%		

The estimates of financing costs include current commitments and the proposals in the revenue budget and capital programme reports. The forecasts provide an indication of the impact of the capital investment plans on the Council's overall finances. They show an increase in anticipated ratios of financing costs to net revenue stream in future years as a result of forecast reductions in future years Government Funding allocations but also additional prudential borrowing proposed in the capital programme for strategic priorities.

The indicators also show an increase reflecting the fact that significant amounts of expenditure are planned to be financed from earmarked reserves which will lead to investment levels reducing over time.

The level of financing costs is considered to be affordable and has been taken into account when assessing the Medium Term Financial Strategy.

P3 Estimates of the end of year Capital Financing Requirement for the Council for the current and future years and the actual Capital Financing Requirement at 31st March 2013 are:

	Capital Fi	Capital Financing Requirement					
31/03/13	31/03/14	31/03/15	31/03/16	31/03/17			
£000	£000	£000	£000	£000			
Actual	Estimate	Estimate	Estimate	Estimate			
259.473	285.225	334.152	347.502	355,614			

The Capital Financing Requirement is the historic outstanding capital expenditure which has not yet been paid for from revenue or capital resources. It measures the authority's underlying need to borrow for a capital purpose. It does not increase indefinitely as it is decreased by the Minimum Revenue Provision which broadly reduces the borrowing need in line with each assets life. The increase in the Capital Financing Requirement reflects the underlying borrowing need in respect of funding proposals in the capital programme reports.

The Capital Financing Requirement includes other long term liabilities (e.g. PFI schemes and finance leases). Whilst this increases the Capital Financing Requirement, and therefore the Council's borrowing requirement, these types of scheme include a borrowing facility and so the Council is not required to separately borrow for these schemes. The Council had £29.642 million of such schemes included in its Capital Financing Requirement at 31<sup>st</sup> March 2013.

P4 CIPFA's Prudential Code for Capital Finance in Local Authorities includes the following comparator between gross debt and the capital financing requirement as a key indicator of prudence (indicator revised in 2012):

"In order to ensure that over the medium term debt will only be for a capital purpose, the local authority should ensure that debt does not, except in the short term, exceed the total of the capital financing requirement in the preceding year plus the estimates of any additional capital financing requirement for the current and next two financial years."

The Authority had no difficulty meeting this requirement in 2012/2013, nor are there any difficulties envisaged for the current or future years. This view takes into account current commitments, existing plans, and the proposals in this report and the report elsewhere on today's agenda on the Revenue Budget and Proposed Council Tax 2014/2015.

In respect of its external debt, it is recommended that the Council approves the following authorised limits for its total external debt (gross of investments) for the next three financial years. These limits must separately identify borrowing from other long-term liabilities such as PFI schemes and finance leases. The Council is asked to approve

these limits and to delegate authority to the Head of Financial Resources, within the total limit for any individual year, to effect movement between the separately agreed limits for borrowing and other long term liabilities, in accordance with option appraisal and best value for the authority. Any such changes made will be reported to Cabinet and the Council at the next available meeting.

	Authorised Limit for External Debt				
	2013/2014	2014/2015	2015/2016	2016/2017	
	£000	£000	£000	£000	
Borrowing	342,396	410,945	417,001	427,009	
Other long term liabilities	34,928	29,178	28,508	27,909	
Total	377,324	440,123	445,509	454,918	

The Head of Financial Resources confirms that the above authorised limits are consistent with the Authority's current commitments, existing plans and the proposals in this report for capital expenditure and financing, and with its approved treasury management policy statement and practices. The Head of Financial Resources also confirms that they are based on the estimate of most likely, prudent, but not worst case scenario, with, in addition, sufficient headroom over and above this to allow for operational management, for example unusual cash movements. Risk analysis and risk management strategies have been taken into account, as have plans for capital expenditure, estimates of the Capital Financing Requirement and estimates of cash flow requirements for all purposes.

It should be noted that the Council also undertakes investment and borrowing on behalf of external bodies such as Tyne and Wear Fire and Rescue Authority. Treasury Management undertaken on behalf of other authorities is included in the Council's borrowing limits, however it is excluded when considering financing costs and when calculating net borrowing for the Council. A specific element of risk has also been taken into account for these bodies.

In taking its decisions on the Revenue Budget and Capital Programme for 2014/2015, the Council is asked to note that the authorised limit determined for 2014/2015, (see P5 above), will be the statutory limit determined under section 3(1) of the Local Government Act 2003.

P6 The Council is also asked to approve the following operational boundary for external debt for the same time period. The proposed operational boundary for external debt is based on the same estimates as the authorised limit, but reflects directly the estimate of the most likely, prudent but not worst case scenario level, without the additional headroom included within the authorised limit to allow for example for unusual cash flow movements, and equates to the projected maximum external debt. The operational boundary represents a key management tool for in year monitoring. Within the operational boundary, figures for borrowing and other long-term liabilities are separately identified. The Council is also requested to delegate authority to the Head of Financial Resources, within

the total operational boundary for any individual year, to effect movement between the separately agreed figures for borrowing and other long term liabilities, similar to the authorised limit set out in P5.

The operational boundary limit will be closely monitored and a report will be made to Cabinet if it is exceeded at any point in the financial year ahead. It is generally only expected that the actual debt outstanding will approach the operational boundary when all of the long-term borrowing has been undertaken for that particular year and will only be exceeded temporarily as a result of the timing of debt rescheduling.

	Operational Boundary for External Debt					
	2013/2014	2014/2015 2015/2016		2016/2017		
	£000	£000	£000	£000		
Borrowing	304,083	302,575	314,868	318,917		
Other long term liabilities	34,928	29,178	28,508	27,909		
Total	339,011	331,753	343,376	346,826		

P7 The Council's actual external debt at 31<sup>st</sup> March 2013 was £245.235 million and was made up of actual borrowing of £215.583 million and actual other long term liabilities of £29.642 million

The Council includes an element for long-term liabilities relating to PFI schemes and finance leases in its calculation of the operational and authorised boundaries to allow further flexibility over future financing. It should be noted that actual external debt is not directly comparable to the authorised limit and operational boundary, since the actual external debt reflects the position at any one point in time and allowance needs to be made for cash flow variations.

P8 The estimate of the incremental impact of new capital decisions proposed in this report, over and above capital investment decisions that have previously been taken by the Council are:

	For Band D Council Tax	
2014/2015	2015/2016	2016/2017
£0.54	£3.52	£7.68

The estimates show the net revenue effect of all capital expenditure from all schemes commencing in 2014/2015 and the following two financial years.

These are forward estimates that the Council is not committed to. They are based on the existing commitments, current plans and the capital plans detailed in this report. The cumulative effect of full year debt charges will have an additional impact of £7.68 in 2017/2018. There are no known significant variations beyond the above timeframe that would result from past events and decisions or the proposals in the budget report.

P9 The Council is also required to indicate if it has adopted the CIPFA Code of Practice on Treasury Management. The revised Code was adopted on 3<sup>rd</sup> March 2010 by full council and this is re-affirmed annually.

The objective of the Prudential Code is to provide a clear framework for local authority capital finance that will ensure for individual local authorities that:

- (a) capital expenditure plans are <u>affordable</u>;
- (b) all external borrowing and other long term liabilities are within prudent and sustainable levels;
- (c) treasury management decisions are taken in accordance with professional good practice;

and that in taking decisions in relation to (a) to (c) above the local authority is

(d) <u>accountable</u>, by providing a clear and transparent framework.

Further, the framework established by the Code should be consistent with and support:

- (e) <u>local strategic planning</u>;
- (f) <u>local asset management planning</u>;
- (g) proper option appraisal.

In exceptional circumstances the objective of the Code is to provide a framework that will demonstrate that there is a danger of not ensuring the above, so that the Authority can take timely remedial action.

# CIPFA Treasury Management in the Public Services Code of Practice - Indicators 2014/2015 to 2016/2017

- P10 It is recommended that the Council sets an upper limit on its fixed interest rate exposures of £250 million in 2014/2015, £240 million in 2015/2016 and £255 million in 2016/2017.
- P11 It is further recommended that the Council sets an upper limit on its variable interest rate exposures of £60 million in 2014/2015, £60 million in 2015/2016 and £50 million in 2016/2017.
- P12 It is recommended that the Council sets upper and lower limits for the maturity structure of its borrowings as follows:

Amount of projected borrowing that is fixed rate maturing in each period expressed as a percentage of total projected borrowing that is fixed rate at the start of the period:

Upper limit	Lower limit
50%	0%
60%	0%
80%	0%
100%	0%
100%	0%
100%	0%
100%	0%
100%	0%
100%	0%
	50% 60% 80% 100% 100% 100% 100%

P13 A maximum maturity limit of £75 million is set for each financial year (2014/2015, 2015/2016 and 2016/2017) for long term investments, (those over 364 days), made by the authority. This gives additional flexibility to the Council in undertaking its Treasury Management function. Should the Council appoint any external fund managers during the year, these limits will be apportioned accordingly. Type of investments to be allowed are detailed in the Annual Investment Strategy (Appendix 7).

At present the Council has £16.787 million of long-term investments. This is £16.767 million for the value of share capital held in NIAL Holdings PLC. This equates to a 9.62% share in Newcastle International Airport. The Council also holds £0.020 million in government securities, other shares and unit trusts.

# Minimum Revenue Provision Policy Statement 2014/2015

The Council is required to repay an element of its capital financing requirement each year through a revenue charge known as the Minimum Revenue Provision (MRP). The Department for Communities and Local Government (DCLG) has provided statutory guidance on the methodology to use, which local authorities 'must have regard to' when assessing an appropriate MRP. The guidance recommends that authorities must submit to full Council an annual statement of its policy on making a MRP in respect of the following financial year and highlight which of the various options set out in their guidance will be followed.

- 1.1 Provision for the repayment of debt is considered to be prudent where the period of repayment is either reasonably commensurate with that over which the capital expenditure to which it relates provides benefits, or in the case of borrowing supported by Government Grant, reasonably commensurate with the period implicit in the determination of that grant. The major proportion of the MRP for 2014/2015 will relate to the supported historic debt liability.
- 1.2 The four options for calculating MRP which were set out in the guidance can be summarised as follows:
  - Option 1 Regulatory Method: applying the statutory formula set out in the 2003 Regulations before it was revoked in 2008.
  - Option 2 Capital Financing Requirement (CFR) Method: multiplying the CFR at the end of the preceding financial year by 4%.
  - Option 3 Asset Life Method: amortising expenditure over an estimated useful life for the relevant assets created. An assessment must be made of the asset life at the outset of the capital scheme and MRP is charged to revenue in either equal annual instalments or by an annuity method over the estimated life of the asset. The MRP charge will commence in the financial year following the one in which the asset comes into service.
  - Option 4 Depreciation Method: making charges to revenue in accordance with the standard rules for depreciation accounting for the particular asset being created or enhanced.
- 1.3 Estimated life periods will be determined under delegated powers. As some types of capital expenditure incurred by the Council are not capable of being related to an individual asset, such as IT infrastructure, asset lives will be assessed on a basis which most reasonably reflects the anticipated period of benefit that arises from the expenditure. Also, whatever type of expenditure is involved, it will be grouped together in a manner which reflects the nature of the main component of expenditure and will only be divided up in cases where there are two or more major components with substantially different useful economic lives. The Council also reserves the right to determine useful life periods and prudent MRP in exceptional circumstances where the recommendations of the guidance would not be appropriate.

1.4 For 2014/2015, having considered all of the options available to the Council, it is proposed that the Council use Option 1 (the Regulatory Method) for government supported borrowing.

This is a continuation of the method currently used by the Council (using regulations 28 and 29 of the Capital Finance Regulations and the Local Government Act 2003) where MRP is calculated with regard to the 'credit ceiling' of the authority. This takes into account all loan advances and repayments through the Council's consolidated advances and borrowing pool with MRP being calculated at 4% of the opening 'credit ceiling' balance.

Option 1 is preferred as this option takes the formulae used by the government in calculating revenue support grant as its basis and better reflects the actual funding provided by government.

- 1.5 The Council currently follows the criteria set out below for all borrowing where no government support is given and is therefore self-financed and provides an increased voluntary MRP:
  - In cases where a full option appraisal shows borrowing to offer better value for money than leasing, MRP is based on the payment period that would have arisen had a lease been taken out instead of a loan;
  - In the case of any form of grants, deposits or loans made for capital purposes that have been given in earlier years and any new grants, deposits or loans that may be made for which borrowing is taken out. MRP is based on the actual principal repayment schedule relating to the grant, deposit or loan provided. This option is used for spend such as existing loans provided to Wearside College, mortgages provided in earlier years to householders under Right to Buy regulations, and capital spend in relation to loans, deposits and other grants made to support economic regeneration:

The depreciation method for calculating MRP (option 4) is subject to volatility when asset lives are reassessed as part of the revaluation process. Therefore, in other cases where unsupported borrowing is used to finance capital schemes the asset life method of determining MRP (option 3) will be used, with the MRP charge commencing in the financial year following the one in which the asset comes into service.

- 1.6 Given budget pressures, it is proposed that opportunities for utilising the prudential framework be restricted to a level where provision has been made within the revenue budget and where the expenditure will either be used to support the Council's key priorities in terms of regeneration plans and strategic priorities, to fund invest to save schemes, or to support asset purchases where option appraisal of funding through borrowing instead of leasing is appropriate. The revenue budget is framed to enable such levels to be affordable and sustainable into future years.
- 1.7 For the purposes of the proposed regulations Option 3 is recommended for self-financed borrowing as this method is subject to less potential variation than Option 4. It is also recommended to continue existing practice for

making MRP repayments using the criteria detailed in 1.5 above.

- 1.8 Revised accounting guidelines to comply with IFRS were introduced for the financial year 2010/2011. These standards had the effect of reclassifying operational leases, finance leases and PFI contracts and required these assets to be brought onto the Council's balance sheet. MRP policy used by the Council will ensure that there will be no impact on council taxpayers from revisions to accounting standards and that the amount of MRP to be made will be set to ensure that the finance charge and MRP for finance leases and on-balance sheet PFI schemes is equal to the rental or service charge payable in the income and expenditure account for the year, which writes down the balance sheet liability of those assets i.e. the annual MRP charge will be an amount equal to the amount that has been taken to the balance sheet to reduce the liability for that asset.
- 1.9 In summary, it is recommended that the Council approves the following Minimum Revenue Provision Statement 2014/2015:
  - a) For all government supported borrowing the Council will adopt Option 1 as set out in the government guidance which is a continuation of the basis upon which the Council currently calculates MRP.
  - b) For all unsupported borrowing the Council will adopt Option 3 and make MRP repayments using the equal instalment method with the estimated useful life of an asset being assessed by the Head of Financial Resources in consultation with appropriate officers.
  - c) For MRP payments in relation to finance leases and PFI contracts, the amount of MRP to be made will be set to ensure that the finance charge and MRP for finance leases and on-balance sheet PFI schemes is equal to the rental or service charge payable in the income and expenditure account for the year, which writes down the balance sheet liability of those assets.
  - d) The Council will vary MRP payments to that indicated by the adoption of Option 3, with reference to the Council's framework detailed in 1.5 above.

# **Treasury Management Policy Statement**

In line with CIPFA recommendations, on the 3<sup>rd</sup> March 2010 the Council adopted the following Treasury Management Policy Statement, which defines the policies and objectives of its treasury management activities:

- The Council defines its treasury management activities as: "The management of the Council's investments and cash flows, its banking, money market and capital market transactions; the effective control of the risks associated with those activities; and the pursuit of optimum performance consistent with those risks".
- The Council regards the successful identification, monitoring and control of risk to be the prime criteria by which the effectiveness of its treasury management activities will be measured. Accordingly, the analysis and reporting of treasury management activities will focus on their risk implications for the organisation, and any financial instruments entered into to manage these risks.
- The Council acknowledges that effective treasury management will provide support towards the achievement of its business and service objectives. It is therefore committed to the principles of achieving value for money in treasury management, and to employing suitable comprehensive performance measurement techniques, within the context of effective risk management.

The Council has an agreed Borrowing and Investment Strategy, the high level policies of which are as follows:

The basis of the agreed Borrowing Strategy is to:

- continuously monitor prevailing interest rates and forecasts;
- secure long-term funds to meet the Council's future borrowing requirement when market conditions are considered favourable;
- use a benchmark financing rate of 5.00% for long term borrowing (i.e. all borrowing for a period of one year or more);
- take advantage of debt rescheduling opportunities, as appropriate.

The general policy objective for the Council in considering potential investments is the prudent investment of its treasury balances.

- the Council's investment priorities in order of importance are:
  - 1) The security of its capital
  - 2) The liquidity of its investments and then
  - The Council aims to achieve the optimum yield on its investments but this is commensurate with the proper levels of security and liquidity
- the Council has a detailed Lending List and criteria must be observed when placing funds – these are determined using expert TM advice, view of money market conditions and using detailed rating agency information as well as using our own market intelligence.

 Limits are also placed on the amounts that can be invested with individual and grouped financial institutions based on the Lending List and detailed criteria which is regularly reviewed.

The Council thus re-affirms its commitment to the Treasury Management Policy and Strategy Statement in 2014/2015 as it does every year.

# **Treasury Management Strategy Statement for 2014/2015**

#### 1. Introduction

1.1 The Local Government Act 2003 and subsequent guidance requires the Council to set out its Treasury Management Strategy for Borrowing and to prepare an Annual Investment Strategy. This sets out the Council's policies for managing both its borrowing and its investments, which gives priority to the security and liquidity of those investments.

The suggested strategy for 2014/2015 is set out below and is based upon the Head of Financial Resources views on interest rates, supplemented with leading market forecasts and other financial data available and advice provided by the Council's treasury adviser, Capita Asset Services.

1.2 The treasury management strategy covers:

# A. Borrowing Policy and Strategy

- treasury limits for 2014/2015 to 2016/2017
- current treasury management position
- prudential and treasury management Indicators for 2014/2015 to 2016/2017
- prospects for interest rates
- the borrowing strategy
- the borrowing requirement 2014/2015
- policy on borrowing in advance of need
- debt rescheduling

## B. Annual Investment Policy and Strategy

- Investment policy and objectives
- the investment strategy
- investment types
- investments defined as capital expenditure
- investment limits
- provision for credit related losses
- creditworthiness policy
- monitoring of credit ratings
- past performance and current position
- outlook and proposed investment strategy
- external fund managers
- policy on use of external service providers

# 2. Borrowing Policy and Strategy

#### 2.1 Treasury Limits for 2014/2015 to 2016/2017

It is a statutory duty under Section 3 of the Local Government Act 2003 and supporting regulations, for the Council to determine and keep under review how much it can afford to borrow. The amount so determined is termed the "Affordable Borrowing Limit". In England and Wales the Authorised Limit represents the legislative limit specified in the Act.

The Council must have regard to the Prudential Code when setting the Authorised Limit, which essentially requires it to ensure that total capital investment remains within sustainable limits and, in particular, that the impact upon its future council tax (and council rent levels where relevant) is 'acceptable'.

Whilst termed an "Affordable Borrowing Limit", the capital plans to be considered for inclusion incorporate financing by both external borrowing and other forms of liability, such as credit arrangements. The Authorised Limit is set, on a rolling basis, for the forthcoming financial year and two successive financial years and details can be found in Appendix 4 (P5) of this report. The Council is asked to approve these limits and to delegate authority to the Head of Financial Resources, within the total limit for any individual year, to action movement between the separately agreed limits for borrowing and other long term liabilities where this would be appropriate. Any such changes made will be reported to Cabinet and the Council at their next meetings following the change.

Also, the Council is requested to approve the Operational Boundary Limits (P6) which are included in the Prudential Indicators set out in Appendix 4. This operational boundary represents a key management tool for in year monitoring. Within the operational boundary, figures for borrowing and other long-term liabilities are separately identified and the Council is also asked to delegate authority to the Head of Financial Resources, within the total operational boundary for any individual year, to action movement between the separately agreed figures for borrowing and other long-term liabilities, in a similar fashion to the authorised limit.

# 2.2 Current Treasury Management Position

#### 2.2.1 Interest Rates 2013/2014

The Bank of England Base Rate has remained at 0.50% since 5<sup>th</sup> March 2009 and is predicted By Capital Asset Services (the Council's treasury advisors) to remain at that level until the second quarter in 2016, although some analysts are expecting rates to rise in mid 2015. Bank of England forward guidance is that any increase in the current 0.5% Base Rate would only be considered once the jobless rate has fallen to 7% or below. Should levels fall below 7% then any increase in the base rate would however still be dependant on forecasts for inflation and growth. PWLB rates have increased throughout 2013/2014 as economic pressures have lessened and growth forecasts have improved, however bond yields remain extremely unpredictable and there are still exceptional levels of volatility which are highly correlated to world events and to political developments in the Eurozone. This uncertainty is expected to continue into the medium term.

The government announced in the March 2012 budget plans to introduce a 0.20% discount on PWLB loans under the prudential borrowing regime for those authorities that provided 'improved information and transparency on their locally determined long-term borrowing and associated capital spending plans' and who successfully applied and were eligible for the lower rate. The Council successfully applied to access PWLB loans at a

discount of 0.20% and has been successful in extending its access to the PWLB certainty rate until 31<sup>st</sup> October 2014.

The following table shows the average PWLB rates for Quarters 1, 2 and 3.

2013/2014	Qtr 1* (Apr - June) %	Qtr 2* (July - Sep) %	Qtr 3* (Oct – Dec) %
7 days notice	0.31	0.31	0.35
1 year	1.02*	1.07*	1.13*
5 year	1.75*	2.27*	2.43*
10 year	2.81*	3.47*	3.59*
25 year	3.95*	4.32*	4.32*
50 year	4.09*	4.37*	4.31*

<sup>\*</sup>rates take account of the 0.2% discount to PWLB rates available to eligible authorities that came into effect on 1<sup>st</sup> November 2012.

# 2.2.2 Long Term Borrowing 2013/2014

The Council's strategy for 2013/2014 was to adopt a pragmatic approach in identifying the low points in the interest rate cycle at which to borrow and to respond to any changing circumstances to seek to secure benefit for the Council. A benchmark financing rate of 4.50% for long-term borrowing was set in the Treasury Management Policy and Strategy Statement for 2013/2014. There have been high levels of volatility in the financial markets and with borrowing rates still forecast to remain relatively low over the short term no new borrowing has been undertaken in the current financial year up to 27th January 2014. No debt rescheduling has been undertaken as rates have not been considered sufficiently favourable.

The Council has seven market Lender's Option / Borrower's Option (LOBO) loans totalling £39.5 million. The lender has the option to alter the rate on these loans at set intervals and the Council can either accept the new rate or repay the loan without penalty. The following table shows the LOBO's that were subject to a potential rollover this financial year. No changes to loan rates were received and so these arrangements continue.

Roll Over Dates	Lender	Amount £m	Rate %	Roll Over Periods
21/04/2013 and 21/10/2013	Barclays	5.0	4.50	Every 6 months
14/08/2013	Barclays	5.0	4.45	every 3 years
Total		10.0		

#### 2.2.3 Current Portfolio Position

The Council's treasury portfolio position at 31st December 2013 comprised:

		Principal (£m)	Total (£m)	Average Rate (%)
Borrowing				
Fixed Rate Funding	PWLB	137.9		
	Market (LOBO's)	39.5		
	Other	1.7	179.1	3.95
Variable Rate Funding	Temporary / Other		28.2	0.54
Total Borrowing			207.3	3.48
Total Investments	In House–short term*	·	166.7	1.05
Total investments	in riodoc Short term		100.7	1.05
Net Borrowing Position			40.6	

<sup>\*</sup> The total investments figure includes monies invested on behalf of the North Eastern Local Enterprise Partnership for whom Sunderland City Council is the accountable body and ANEC which agreed with its member authorities that the council would invest its surplus funds as agreed

The Council currently has net borrowing of £40.6m which represents the difference between gross debt and total investments and is significantly lower that the Council's capital financing requirement (capital borrowing need). However this position is expected to change over the next few years as the Council has to manage its finances with significantly less government funding. This is likely to impact in the form of increased borrowing and reductions to reserves, with the result that the net borrowing position of the Council will increase.

There are a number of risks and benefits associated with having both a large amount of debt whilst at the same time having a considerable amount of investments.

Benefits of having a high level of investments are;

- liquidity risk having a large amount of investments means that the Council is at less of a risk should money markets become restricted or borrowing less generally available, this mitigates against liquidity risk;
- interest is received on investments which helps the Council to address its Strategic Priorities;
- the Council has greater freedom in the timing of its borrowing as it can afford to wait until the timing is right rather than be subject to the need to borrow at a time when interest rates are not advantageous.

Risks associated with holding a high level of investments are;

 the Counterparty risk – institutions cannot repay the Council investment placed with them;  interest rate risk – the rate of interest earned on the investments will be less than that paid on debt, thus causing a loss to the Council.

The Council has mitigated these risks by having a risk averse Treasury Management Investment Strategy and by detailed monitoring of counterparties through its borrowing and investment strategies and treasury management working practices and procedures.

# 2.3 Prudential and Treasury Management Indicators for 2014/2015 – 2016/2017

Prudential and Treasury Indicators (as set out in Appendix 4) are a requirement of the CIPFA Prudential Code and are relevant for the purposes of setting an integrated treasury management strategy and to ensure that treasury management decisions are taken in accordance with good professional practice.

The Council is also required to indicate if it has adopted the CIPFA Code of Practice on Treasury Management. The original 2001 Code was adopted on 20<sup>th</sup> November 2002 and the latest revision to the Code in 2011 was adopted by the full Council on 3<sup>rd</sup> March 2012. The Council reaffirms its full adherence to the Code annually (as set out in Appendix 6).

# 2.4 Prospects for Interest Rates

The Council's treasury advisors are Capita Asset Services and part of their service is to assist the Council to formulate a view on interest rates. A number of current City forecasts for short term (Bank Rate) and longer fixed interest rates are set out in Annex A. The following gives the Capita Asset Services Bank Rate forecast for the next 4 financial years.

- 2013/2014 0.50%
- 2014/2015 0.50%
- 2015/2016 0.50%
- 2016/2017 0.50% 1.25%

There are upside risks to these forecasts (that the increase in Bank Rate is earlier than predicted) if economic growth is stronger than expected and the unemployment rate reduces quicker than expected. However it is clear that interest rates will remain at historically low levels into the medium term which will keep investment returns at low levels. A detailed view of the current economic background is contained within Annex B to this report. The position will be closely monitored to ensure the Council takes appropriate action as necessary under either scenario.

# 2.5 **Borrowing Strategy**

The capital expenditure plans set out in Appendix 3 provide details of the service activity of the Council. The treasury management function ensures that the Council's cash is organised in accordance with the relevant professional codes, so that sufficient cash is available to meet this service activity. This involves both the organisation of the cash flow and, where capital plans require, the organisation of appropriate borrowing facilities.

The strategy covers the relevant treasury / prudential indicators, the current and projected debt positions and the annual investment strategy.

# 2.6 Borrowing Requirement 2014/2015

The Council's borrowing requirement is as follows:

		2014/15 £m	2015/16 £m	2016/17 £m
1.	Capital Borrowing (potential)	61.7	27.5	23.7
2.	Replacement borrowing (PWLB)	10.0	0.0	0.0
3.	Replacement borrowing (Other)	0.0	0.0	6.5
4.	Replacement LOBO (potential)	19.5	20.0	10.0
TC	OTAL	91.2	47.5	40.2

# 2.6.1 **Borrowing rates**

The Capita Asset Services forecast in respect of interest rates for loans charged by the PWLB is as follows: -

Annual Average %	Bank Rate	PWLB Borrowing Rates (including certainty rate adjustment)						
		5 year 25 year 50 year						
March 2014	0.50	2.50	4.40	4.40				
June 2014	0.50	2.60	4.50	4.50				
Sept 2014	0.50	2.70	4.50	4.50				
Dec 2014	0.50	2.70	4.60	4.60				
March 2015	0.50	2.80	4.60	4.70				
June 2015	0.50	2.80	4.70	4.80				
Sept 2015	0.50	2.90	4.80	4.90				
Dec 2015	0.50	3.00	4.90	5.00				
March 2016	0.50	3.10	5.00	5.10				
June 2016	0.75	3.20	5.10	5.20				
Sept 2016	1.00	3.30	5.10	5.20				
Dec 2016	1.00	3.40	5.10	5.20				
March 2017	1.25	3.40	5.10	5.20				

A more detailed forecast from Capita Asset Services is included in Annex A.

The main sensitivities of the forecast are likely to be;

- if it were felt that there was a significant risk of a much sharper rise in long and short term rates than that currently forecast, perhaps arising from a greater than expected increase in the rate to US tapering of asset purchases, an increase in world economic activity or a sudden increase in inflation risks, then the portfolio position will be reappraised with the likely action that fixed rate borrowing will be undertaken whilst interest rates are still lower than they will be in the next few years.
- if it were felt that there was a significant risk of a sharp fall in long and short term rates, e.g. due to a marked increase of risks around a relapse into recession or, a risk of deflation, then long term borrowings will be postponed, and potential rescheduling from fixed rate funding into short term borrowing will be considered.

Council officers, in conjunction with the Council's treasury advisers, monitor both the prevailing interest rates and the market forecasts. The Head of Financial Resources, taking into account the advice of the Council's treasury adviser considers a benchmark financing rate of 5.00% for any further long-term borrowing for 2014/2015 to be appropriate.

Consideration will be given to various options, including utilising some investment balances to fund the borrowing requirement in 2014/2015. This policy has served the Council well over the last few years as investment returns continue to be low and counterparty risk is relatively high and therefore the cost of any new borrowing would place additional pressure on the Council's revenue budget. As a result the Council is currently maintaining an under-borrowed position. This position will be carefully reviewed to avoid incurring higher borrowing costs over the long term and to ensure that financing is available to support capital expenditure plans. The need to adapt to changing circumstances and revisions to profiling of capital expenditure is required, and flexibility needs to be retained to adapt to any changes that may occur.

The Head of Financial Resources, taking advice from the Council's treasury advisers will continue to monitor rates closely, and whilst implementing the borrowing strategy, will adopt a pragmatic approach in identifying the low points in the interest rate cycle at which to borrow, wherever possible.

# 2.7 Policy on borrowing in advance of need

The Council will not borrow more than or in advance of its needs purely to profit from the investment of the extra sums borrowed. Any decision to borrow in advance will be assessed within the relevant Capital Financing Requirement calculations / estimates, and will be considered carefully to ensure value for money can be demonstrated and that the Council can ensure the security of such funds.

Risks associated with any borrowing in advance of activity will be subject to prior appraisal and borrowing undertaken will be reported to Cabinet as part of the agreed treasury management reporting arrangements.

## 2.8 **Debt Rescheduling**

The reasons for any rescheduling of debt will include:

- the generation of cash savings at minimum risk;
- in order to help fulfil the Treasury Management Strategy; and
- in order to enhance the balance of the long-term portfolio (by amending the maturity profile and/or the balance of volatility).

In previous years, debt rescheduling has achieved significant savings in interest charges and discounts and these interest savings have been secured for many years to come. For example, since November 2008 the Council has rescheduled debt worth £59.5 million with an ongoing reduction in interest costs of just under £1.0 million per annum. In 2007 the PWLB introduced a spread between the rates applied to new borrowing and repayment of debt. This has been compounded since 20 October

2010 by a considerable further widening of the difference between new borrowing and repayment rates and has meant that PWLB debt restructuring is much less attractive than it was before both of these measures were introduced. Consideration will also be given to other options where interest savings may be achievable by using LOBO (Lenders Option Borrowers Option) loans, and / or other market loans, in rescheduling exercises rather than solely using PWLB borrowing as the source of replacement financing but this would only be the case where this would represent best value to the Council.

The latest interest rate projections for 2014/2015 show short term borrowing rates will be cheaper than longer term rates and as such there may be potential for some opportunities to generate savings by switching from long term debt to short-term debt. However, these savings will need to be considered in the light of the current treasury position and the size of the cost of debt repayment (premiums incurred), their short term nature, and the likely cost of refinancing those short term loans, once they mature, compared to the current rates of longer term debt in the existing debt portfolio.

The Council is keeping a watching brief on market conditions in order to secure further debt rescheduling when, and if, appropriate opportunities arise. The timing of all borrowing and investment decisions inevitably includes an element of risk, as those decisions are based upon expectations of future interest rates. The policy to date has been very firmly one of risk spread and this prudent approach will be continued.

Any rescheduling undertaken will be reported to Cabinet, as part of the agreed treasury management reporting arrangements.

## 3. Annual Investment Policy and Strategy

# 3.1 Investment Policy and Objectives

When considering its investment policy and objectives, the Council has taken regard to the Department of Communities and Local Government's (CLG) Guidance on Local Government Investments ("the Guidance") and the CIPFA Treasury Management in Public Services Code of Practice and Cross Sectoral Guidance Notes ("the CIPFA TM Code").

The Council's investment objectives are: -

- (a) the security of capital, and
- (b) the liquidity of its investments.

The Council also aims to achieve the optimum return on its investments but this is commensurate with proper levels of security and liquidity.

The risk appetite of the Council is regarded as low in order to give priority to security of its investments.

The borrowing of monies purely to invest or on-lend and make a return is unlawful and the Council will not engage in such activity.

# 3.2 Investment Strategy

This Strategy sets out:

- the guidelines for choosing and placing investments, particularly if the investment falls under the category of "non-specified investments";
- the maximum periods for which funds may be prudently committed in each class of investment;
- the amount or percentage limit to be invested in each class of investment;
- specified investments that the Council will use. These are high security i.e. high credit rating, and high liquidity investments in sterling and with a maturity of no more than a year;
- non-specified investments, clarifying the greater risk implications, identifying the general type of investment that may be used and a limit to the overall amounts of various categories that can be held at any time
- whether the investment instrument is to be used by the Council's in-house officers and/or by the Council's appointed external fund managers, (if used); and, if non-specified investments are to be used in-house, whether prior professional advice is to be sought from the Council's treasury advisers;

# 3.3 **Investment Types**

The Council is allowed to invest in two types of investment, namely Specified Investments and Non-specified Investments.

Specified Investments are sterling investments that are for a period of less than one year and are placed with high credit rated counterparties. Within these bodies and in accordance with the Code, the Council has set additional criteria to set the time and amount of monies that will be invested with these bodies.

Non-specified Investments are any investments which are not classified as specified investments. As the Council only uses high credit rated counterparties this means in effect that any investments placed with those counterparties for a period of one year or more will be classed as Non-specified Investments. Any investment by the Council in this type of investment whether classed as capital expenditure (see 3.4 below) or as a simple revenue investment will be subject to a full appraisal and reported to Cabinet for approval.

The type of investments to be used by the in-house team will be limited to term deposits, interest bearing accounts, Money Market Funds, treasury bills and gilt edged securities and will follow the criteria as set out in Annex C

# 3.4 Investments Defined as Capital Expenditure

The acquisition of share capital in any body corporate is defined as capital expenditure under Section 16(2) of the Local Government Act 2003 and as

such acquisition of share capital will be an application of capital resources. Such investments have to be funded out of capital or revenue resources and are classified as 'non-specified investments'.

A loan or grant by this Council to another body for capital expenditure by that body is also deemed by regulation to be capital expenditure by the Council. It is therefore important for the Council to clearly identify if the loan has been made for policy reasons or if it is an investment for treasury management purposes. Only the latter will be governed by the framework set by the Council for 'specified' and 'non-specified' investments.

#### 3.5 **Investment Limits**

One of the recommendations of the Code is that local authorities should set limits for the amounts of investments that can be placed with institutions by country, sector and group. These limits are applied in the Council's Counterparty criteria set out in Annex C.

The minimum amount of overall investments that the Council will hold in short-term investments (less than one year) is £50 million. As the Council has decided to restrict most of its investments to term deposits, it will maintain liquidity by having a minimum of 30% of these short-term investments maturing within 6 months.

A maximum limit of £75 million is to be set for in-house non-specified investments over 364 days up to a maximum period of 2 years. This amount has been calculated by reference to the Council's cash flows, including the potential use of earmarked reserves. The Head of Financial Resources will monitor long-term investment rates and identify any investment opportunities if market conditions change.

## 3.6 Provisions for Credit Related Losses

If any of the Council's investments appear at risk of loss due to default, (i.e. a credit-related loss, and not one resulting from a fall in price due to movements in interest rates), then the Council will make revenue provision of an appropriate amount in accordance with proper accounting practice or any prevailing government regulations, if applicable. This position has not occurred and the Council mitigates this risk with its prudent investment policy.

# 3.7 Creditworthiness policy

The creditworthiness policy adopted by this Council takes into account not only the credit ratings issued by all three credit rating agencies (Fitch, Moody's and Standard & Poor's), but also, available market data and intelligence such as Credit Default Swap levels and share prices, the level of government support to financial institutions, financial press and advice from its Treasury Management advisors.

Set out in Annex D is the detailed criteria that will be used, subject to approval, in determining the level of investments that can be invested with each counterparty or institution. Where a counterparty is rated differently

by any of the 3 rating agencies, the lowest rating will be used to determine the level of investment. If the Council's own banker, National Westminster Bank plc should fail to meet the minimum credit criteria to allow investments from the Council then balances will be minimized as far as possible.

# 3.8 Monitoring of Credit Ratings

- All credit ratings are monitored on a daily basis. The Council has access to all three credit ratings agencies and is alerted to changes through its use of Capita Asset Services credit worthiness service.
- If a counterparty's rating is downgraded with the result that it no longer meets the Council's minimum criteria, the Council will cease to place funds with that counterparty. The Council will also immediately inform its external fund manager(s), if used, to cease placing funds with that counterparty.
- If a counterparty's rating is downgraded with the result that, their rating is still sufficient for the counterparty to remain on the Approved Lending List, then the counterparty's authorised investment limit will be reviewed accordingly. A downgraded credit rating may result in the lowering of the counterparty's investment limit and vice versa. The Council will also immediately inform its external fund manager(s), if used, of any such change(s).

Should fund managers be employed by the Council, the Council will establish with its fund manager(s) their credit criteria and the frequency of their monitoring of credit ratings so as to be satisfied as to their adherence to the Council's policy.

The UK sovereign rating was downgraded to AA+ by Moody's on 22<sup>nd</sup> February 2013 and subsequently by Fitch, however advice is that the guidance to restrict investment to very short-term periods is not applicable to institutions considered to be very low risk because the government holds shares in these organisations (i.e. Lloyds TSB and RBS). These part government owned organisations have the government's AA+ rating applied to them. Should the UK Government AA+ sovereign rating be withdrawn the Council's Investment Strategy and Lending List criteria will be reviewed and any changes necessary will be reported to Cabinet.

#### 3.9 Past Performance and Current Position

During 2013/2014 the Council did not employ any external fund managers, all funds being managed by the in-house team. The performance of the fund by the in-house team is shown below and compares this with the relevant benchmarks and performance from the previous year:

			lo date	lo date
	2012/13	2012/13	2013/14	2013/14
	Return	<b>Benchmark</b>	Return	<b>Benchmark</b>
	%	%	%	%
Council	1.91	0.39	1.05	0.36

During 2014/2015 the Council will continue to review the optimum arrangements for the investment of its funds whilst fully observing the investment strategy in place. The Council uses the 7 day London Interbank Bid (LIBID) rate as a benchmark for its investments. The performance of the Council compared well with other local authorities and is in the top quartile.

# 3.10 Outlook and Proposed Investment Strategy

Based on its cash flow forecasts, the Council anticipates its fund balances in 2014/2015 are likely to range between £55 million and £200 million. This represents a cautious approach and provides for funding being received in excess of the level budgeted for, and also for unexpected and unplanned levels of capital underspending in the year or reprofiling of spend into future years. In 2014/2015, with short-term interest rates forecast to be materially below long-term rates, it is possible that some investment balances will continue to be used to fund some long-term borrowing or used for debt rescheduling. Such funding is wholly dependent upon market conditions and will be assessed and reported to Cabinet if and when the appropriate conditions arise.

The Council is not committed to any investments, which are due to commence in 2014/2015, (i.e. it has not agreed any forward deals).

Activities likely to have a significant effect on investment balances are:

- Capital expenditure during the financial year, (dependent upon timing), will affect cash flow and short term investment balances;
- Any reprofiling of capital expenditure from, and to, other financial years will also affect cash flow, (no reprofiling has been taken into account in current estimates);
- Any unexpected capital receipts or income;
- Timing of new long-term borrowing to fund capital expenditure;
- Possible funding of long-term borrowing from investment balances (dependent upon appropriate market conditions).

The Head of Financial Resources, in conjunction with the Council's treasury adviser Capita Asset Services, and taking into account the minimum amount to be maintained in short-term investments, will continue to monitor investment rates closely and to identify any appropriate investment opportunities that may arise.

It is proposed that delegated authority continues for the Head of Financial Resources, in consultation with the Cabinet Portfolio holder for Resources, to vary the Lending List Criteria and Lending List itself should circumstances dictate, on the basis that changes be reported to Cabinet

retrospectively, in accordance with normal treasury management reporting procedures.

# 3.11 External fund managers

At present the Council does not employ any external fund managers.

Should the Council appoint any external fund managers in the future, they will have to agree to strict investment limits and investment criteria. These external fund managers will work to the following parameters:

- The institutions on the Approved Lending list of the external manager must correspond to those agreed with Sunderland City Council (i.e. only institutions on Sunderland City Council's Approved Lending List to be included as shown in Annex D);
- they will be allowed to invest in term deposits, Certificates of Deposit (CD's) and government gilt securities;
- An investment limit of £3 million per institution (per manager);
- A maximum limit of 50% fund exposure to government gilts;
- A maximum proportion of the fund invested in instruments carrying rates of interest for periods longer than 364 days shall not exceed 50%. It is proposed to only recommend the use of fixed term deposits up to a maximum of 2 years.

# 3.12 Policy on the use of external service providers

The Council uses Capita Asset Services as its external treasury management advisers. The Council recognises that responsibility for treasury management decisions remain with the Council at all times and will ensure that undue reliance is not placed upon our external service providers.

It also recognises that there is value in employing external providers of treasury management services in order to acquire access to specialist skills and resources. The Council will ensure that the terms of their appointment and the methods by which their value will be assessed are properly agreed and documented, and subject to regular review.

# 4. Scheme of delegation

4.1 The Treasury Management Strategy Statement has been prepared in accordance with the revised Code. Accordingly, the Council's Treasury Management Strategy (TMS) is approved annually by the full Council and receives, as a minimum, a mid-year TMS report and an annual Treasury Management outturn report for the previous year by no later than the 30<sup>th</sup> September of the following year. In addition quarterly reports are made to Cabinet and the Audit and Governance Committee and monitoring reports are reviewed by members in both executive and scrutiny functions respectively. The aim of these reporting arrangements is to ensure that those with ultimate responsibility for the treasury management function appreciate fully the implications of treasury management policies and activities, and that those implementing policies and executing transactions

have properly fulfilled their responsibilities with regard to delegation and reporting.

The Council has the following reporting arrangements in place in accordance with the requirements of the Code: -

Area of Responsibility	Council/ Committee/ Officer	Frequency
Treasury Management Policy Statement (revised)	Full Council	Reaffirmed annually and updated as appropriate
Treasury Management Strategy / Annual Investment Strategy	Full Council	Annually before the start of the year
Treasury Management Strategy / Annual Investment Strategy – mid year report	Full Council	Mid year
Treasury Management Strategy / Annual Investment Strategy –updates or revisions at other times	Full Council	As appropriate
Annual Treasury Management Outturn Report	Full Council	Annually by 30/9 after the end of the financial year
Treasury Management Monitoring Reports	Head of Financial Resources	Monthly
Treasury Management Practices	Head of Financial Resources	Annually
Scrutiny of Treasury Management Strategy	Cabinet / Audit and Governance Committee	Annually before Full Council
Scrutiny of Treasury Management Performance	Cabinet / Audit and Governance Committee	Quarterly

# 5. The Treasury Management Role of the Section 151 Officer

- 5.1 The Head of Financial Resources is the Council's Section 151 Officer and has specific delegated responsibility in the Council's Constitution to manage the borrowing, financing, and investment requirements of the Council in accordance with the Treasury Management Policy agreed by the Council. This includes;
  - recommending clauses, treasury management policy/practices for approval, reviewing the same regularly, and monitoring compliance
  - submitting regular treasury management policy reports
  - submitting budgets and budget variations
  - · receiving and reviewing management information reports
  - reviewing the performance of the treasury management function
  - ensuring the adequacy of treasury management resources and skills, and the effective division of responsibilities within the treasury management function
  - ensuring the adequacy of internal audit, and liaising with external audit
  - recommending the appointment of external service providers.

# Appendix 7

## **ANNEX A**

## **Interest Rate Forecasts**

The data set out overleaf shows a variety of forecasts published by Capita Asset Services, Capital Economics (an independent forecasting consultancy) and UBS (which represents summarised figures drawn from the population of all major City banks and academic institutions).

The forecast within this strategy statement has been drawn from these diverse sources and officers' own views.

# 1. Interest Rate Forecasts

	0.0000	•												
Bank Rate														
	NOW	Mar-14	Jun-14	Sep-14	Dec-14	Mar-15	Jun-15	Sep-15	Dec-15	Mar-16	Jun-16	Sep-16	Dec-16	Mar-17
Capita Asset Services	0.50%	0.50%	0.50%	0.50%	0.50%	0.50%	0.50%	0.50%	0.50%	0.50%	0.75%	1.00%	1.00%	1.25%
UBS	0.50%	0.50%	0.50%	0.50%	0.50%	0.50%	0.50%	0.75%	1.00%	-	-	-	-	-
Capital Economics	0.50%	0.50%	0.50%	0.50%	0.50%	0.50%	0.50%	0.50%	0.75%	-	-	-	-	-
5yr PWLB Rate														
	NOW	Mar-14	Jun-14	Sep-14	Dec-14	Mar-15	Jun-15	Sep-15	Dec-15	Mar-16	Jun-16	Sep-16	Dec-16	Mar-17
Capita Asset Services	2.63%	2.50%	2.60%	2.70%	2.70%	2.80%	2.80%	2.90%	3.00%	3.10%	3.20%	3.30%	3.40%	3.40%
UBS	2.63%	-	-	-	-	-	-	-	-	-	-	-	-	-
Capital Economics	2.63%	2.60%	2.60%	2.60%	2.60%	2.70%	2.80%	3.00%	3.20%	-	-	-	-	-
10yr PWLB Rate														
	NOW	Mar-14	Jun-14	Sep-14	Dec-14	Mar-15	Jun-15	Sep-15	Dec-15	Mar-16	Jun-16	Sep-16	Dec-16	Mar-17
Capita Asset Services	3.72%	3.60%	3.70%	3.80%	3.80%	3.90%	3.90%	4.00%	4.10%	4.20%	4.30%	4.30%	4.40%	4.50%
UBS	3.72%	3.70%	3.80%	3.90%	4.05%	4.05%	4.30%	4.55%	4.55%	-	-	-	-	-
Capital Economics	3.72%	3.80%	3.80%	3.80%	3.80%	3.80%	3.80%	3.80%	4.05%	-	-	-	-	-
25yr PWLB Rate														
	NOW	Mar-14	Jun-14	Sep-14	Dec-14	Mar-15	Jun-15	Sep-15	Dec-15	Mar-16	Jun-16	Sep-16	Dec-16	Mar-17
Capita Asset Services	4.35%	4.40%	4.50%	4.50%	4.60%	4.60%	4.70%	4.80%	4.90%	5.00%	5.10%	5.10%	5.10%	5.10%
UBS	4.35%	4.55%	4.55%	4.80%	4.80%	5.05%	5.05%	5.30%	5.30%	-	-	-	-	-
Capital Economics	4.35%	4.35%	4.35%	4.35%	4.35%	4.35%	4.35%	4.35%	4.45%	-	-	-	-	-
50yr PWLB Rate														
	NOW	Mar-14	Jun-14	Sep-14	Dec-14	Mar-15	Jun-15	Sep-15	Dec-15	Mar-16	Jun-16	Sep-16	Dec-16	Mar-17
Capita Asset Services	4.31%	4.40%	4.50%	4.50%	4.60%	4.70%	4.80%	4.90%	5.00%	5.10%	5.20%	5.20%	5.20%	5.20%
UBS	4.31%	4.45%	4.45%	4.70%	4.70%	4.90%	4.90%	5.05%	5.05%	-	-	-	-	-
Capital Economics	4.31%	4.50%	4.50%	4.50%	4.50%	4.50%	4.50%	4.50%	4.60%	-	-	-	-	-

# **ANNEX A**

# 2. Survey of Economic Forecasts

# **HM Treasury January 2014**

The current Q4 2013 and 2014 base rate forecasts are based from samples of both City and non-City forecasters included in the HM Treasury December 2013 report.

	Quarter	ended	annual average Bank Rate					
BANK RATE FORECASTS	Q4 2013	Q4 2014	ave. 2015	ave. 2016	ave. 2017			
Average	0.48%	0.56%	0.80%	1.46%	2.23%			
Highest	0.50%	1.20%	1.80%	2.20%	2.63%			
Lowest	0.00%	0.50%	0.50%	0.69%	1.40%			

# **Economic Background**

# 1.1 Global Economy Update

#### The Eurozone.

The sovereign debt crisis has eased during 2013 which has been a year of comparative calm following the Cyprus bailout in the spring. Ireland has now completed its three year bailout programme and has addressed many of its structural economic requirements. The Eurozone moved into growth in guarter 2 of 2013 but growth is likely to remain weak and is expected to dampen UK growth. The European Central Bank's pledge to buy unlimited amounts of bonds of countries which ask for a bail out, has provided heavily indebted countries with a strong defence against market forces. This has bought them time to make progress with their economies to return to growth or to reduce the degree of recession. However, debt to GDP ratios (2012 figures) of Greece 176%, Italy 131%, Portugal 124%, Ireland 123% and Cyprus 110%, remain a cause of concern, especially as many of these countries are experiencing continuing rates of increase in debt in excess of their rate of economic growth i.e. their debt ratios are continuing to deteriorate. Any sharp downturn in economic growth would make these countries particularly vulnerable to a new bout of sovereign debt crisis. Italy has the third biggest debt mountain in the world behind Japan and the US. Greece remains particularly vulnerable and continues to struggle to meet Eurozone targets for fiscal correction. Some commentators still view a Greek exit from the Euro as inevitable and there are concerns that austerity measures in Cyprus could also end up in forcing an exit. It is not clear how much damage an exit by one country would have on the Eurozone and whether contagion would then spread to other countries. However, the longer a Greek exit is delayed, the less likely there are to be the repercussions beyond Greece on other countries and on EU banks. It looks increasingly likely that Slovenia will be the next country to need a bailout.

Sentiment in financial markets has improved considerably during 2013 as a result of firm Eurozone commitment to support struggling countries and to keep the Eurozone intact. However, the foundations to this current "solution" to the Eurozone debt crisis are still weak and events could easily conspire to put this into reverse. There are particular concerns as to whether democratically elected governments will lose the support of electorates suffering under Eurozone imposed austerity programmes, especially in countries like Greece and Spain which have unemployment rates of over 26% and unemployment among younger people of over 50%. The Italian political situation is also fraught with difficulties in getting a viable coalition which will implement an EZ imposed austerity programme and undertake overdue reforms to government and the economy. There are also concerns over the lack of political will in France to address issues of poor international competitiveness,

#### USA.

The economy has managed to return to strong growth in 2013 of 2.5% in Q2 and 4.1% in Q3. This is in spite of sharp cuts in federal expenditure, and increases in taxation. The Federal Reserve therefore decided in December to reduce its \$85bn per month asset purchases programme of quantitative easing by \$10bn. The Federal Reserve has pledged not to increase the central rate until unemployment falls to 6.5% and has strengthened its guidance by adding that there would be no increases in the central rate until 'well past the time that the unemployment rate declines below 6.5%, especially if projected inflation continues to run below the 2% longer run goal'. Consumer, investor and business confidence levels have improved markedly in 2013. The housing market has turned a corner and house sales and increases in house prices have returned to healthier levels. Many house owners have therefore been helped to escape from negative equity and banks have also largely repaired their damaged balance sheets so that they can resume healthy levels of lending. All this portends well for a reasonable growth rate looking forward.

#### China.

There are concerns that Chinese growth could be on an overall marginal downward annual trend. There are also concerns that the new Chinese leadership have only started to address an unbalanced economy which is heavily dependent on new investment expenditure, and for a potential bubble in the property sector to burst, as it did in Japan in the 1990s, with its consequent impact on the financial health of the banking sector. There are also concerns around the potential size, and dubious creditworthiness, of some bank lending to local government organisations and major corporates. This primarily occurred during the government promoted expansion of credit, which was aimed at protecting the overall rate of growth in the economy after the Lehmans crisis.

#### Japan.

The initial euphoria generated by "Abenomics", the huge Quantative Easing instituted by the Japanese government to buy Japanese debt, has tempered as the follow through of measures to reform the financial system and introduce other economic reforms, appears to have stalled. However, Japan has seen a return to reasonable growth and positive inflation during 2013 which augurs well for the hopes that Japan can escape from stagnation and help support world growth. The fiscal challenges though are huge; the gross debt to GDP ratio is about 245% in 2013 while the government is currently running an annual fiscal deficit of around 50% of total government expenditure. Within two years, the central bank will end up purchasing about Y190 trillion (£1,200 billion) of government debt. In addition, the population is ageing due to a low birth rate and will fall from 128m to 100m by 2050.

# 1.2 UK economy

# Economic growth.

Until 2013, the economic recovery in the UK since 2008 had been the worst and slowest recovery in recent history. However, growth rebounded in 2013 Q1 (+0.3%) Q2 (+0.7%) and Q3 (+0.8%) to surpass all expectations and all three main sectors, services, manufacturing and construction contributed to this upturn. The Bank of England has, therefore, upgraded growth forecasts in the August and November quarterly Inflation Reports for 2013 from 1.2% to 1.6% and for 2014 from 1.7% to 2.8%, (2015) unchanged at 2.3%). The November 2013 Inflation Report said that 'in the United Kingdom, recovery has finally taken hold. The economy is growing robustly as lifting uncertainty and thawing credit conditions start to unlock pent-up demand. But significant headwinds — both at home and abroad — remain, and there is a long way to go before the aftermath of the financial crisis has cleared and economic conditions normalise.' However, growth is expected to be stronger for the immediate future but one downside is that wage inflation continues to remain significantly below CPI inflation so disposable income and living standards are under pressure, although income tax cuts have ameliorated this to some extent. A rebalancing of the economy towards exports has started but as 40% of UK exports go to the Eurozone, the difficulties in this area are likely to continue to dampen UK growth.

# Forward guidance.

The Bank of England issued forward guidance in the August 2013 Inflation Report which said that the Bank will not start to consider raising interest rates until the jobless rate has fallen to 7% or below. This would require the creation of about 750,000 jobs and was forecast to take three years, but this was subsequently revised to Q4 2014 in the November 2013 Inflation Report. The Bank's guidance is subject to three provisos, mainly around inflation and breaching any of them would sever the link between interest rates and unemployment levels. This makes forecasting the Bank Rate more complex given the lack of available reliable forecasts by economists over a three year plus horizon. The recession since 2007 was notable for how unemployment did not rise to the levels that would normally be expected in a major recession and the November Inflation Report noted that productivity had sunk to 2005 levels. There has therefore been a significant level of retention of labour, which will mean that a significant amount of GDP growth can be accommodated without a major reduction in unemployment. The UK unemployment rate has now fallen to 7.1% however inflation has now reduced to the governments 2.0% target and most forecasters think that to encourage growth interest rates will remain at 0.5% until 2016.

#### **Credit Conditions.**

While the Bank Base Rate has remained unchanged at 0.5% and quantitative easing has remained unchanged at £375bn in 2013, the Funding for Lending Scheme (FLS), aimed at encouraging banks to expand lending to small and medium size enterprises, has been extended. The FLS seems to be having a positive effect in terms of encouraging house purchases (though levels are still far below the precrisis level), FLS has also been bolstered by the second phase of Help

to Buy aimed to support purchasing of second hand properties. These measures have been so successful in boosting the supply of credit for mortgages, and so of increasing house purchases, (though levels are still far below the pre-crisis level), that the Bank of England announced at the end of November that the FLS for mortgages would end in February 2014. While there have been concerns that these schemes are creating a bubble in the housing market, the housing market remains weak outside of London and the south-east where there has been only a minimal increase in house prices. Also, bank lending to small and medium enterprises continues to remain weak and inhibited by banks still repairing their balance sheets and anticipating tightening of regulatory requirements.

#### Inflation.

The UK inflation rate, as measured by the Consumer Prices Index, has fallen from 3.1% in June 2013 to a four year low of 2.0% in December 2013. This is the target level for CPI set by the Government and inflation is anticipated to remain around this level throughout 2014/2015.

# AAA rating.

The UK has lost its AAA rating from Fitch and Moody's but this caused little market reaction.

#### 1.3 Economic Forecast

Economic forecasting remains difficult with so many external influences weighing on the UK economy. Major volatility in bond yields is likely during the remainder of 2013/2014 as investor fears and confidence ebb and flow between favouring more risky assets i.e. equities, and safer bonds.

There could well be volatility in gilt yields over the next year as financial markets await the long expected start of tapering of asset purchases by the Federal Reserve. The timing and degree of tapering could have a significant effect on both Treasury and gilt yields. However the political deadlock and infighting between Democrats and Republicans over the budget, and the raising of the debt limit has only increased uncertainty rather than resolving underlying issues. Resolving these issues could have a significant effect on gilt yields during 2014.

The longer run trend is for gilt yields and PWLB rates to rise, due to the high volume of gilt issuance in the UK, and of bond issuance in other major western countries. Increasing investor confidence in economic recovery is also likely to compound this effect as a continuation of recovery will further encourage investors to switch back from bonds to equities.

The overall balance of risks to economic recovery in the UK is currently evenly weighted. However, only time will tell just how long this period of strong economic growth will last; it also remains exposed to vulnerabilities in a number of key areas.

The interest rate forecasts in this report are based on an initial assumption that there will not be a major resurgence of the Eurozone debt crisis, or a break-up of the Eurozone, but rather that there will be a managed resolution of the debt crisis where Eurozone institutions and governments eventually do what is necessary (but only when all else has been tried and failed). Under this assumed scenario, growth within will be low for the next couple of years and some Eurozone countries experiencing low or negative growth will, over that time period, see a significant increase in total government debt to GDP ratios. There is a significant danger that these ratios could rise to the point where markets lose confidence in the financial viability of one, or more, countries. It can not be forecast whether any individual country will lose such confidence, or when, causing a resurgence of the Eurozone debt crisis. While the European Central Bank has adequate resources to manage a debt crisis in a small EZ country, if one, or more, of the large countries were to experience a major crisis of market confidence, this would present a serious challenge to the ECB and to EZ politicians.

# Downside risks currently include:

- UK strong economic growth is currently very dependent on consumer spending and recovery in the housing market. This is unlikely to endure much beyond 2014 as consumers borrowing is high and wage inflation is less than CPI inflation, so disposable income is being eroded.
- A weak rebalancing of UK growth to exporting and business investment causing a major weakening of overall economic growth beyond 2014
- Weak growth or recession in the UK's main trading partners the EU and US, depressing economic recovery in the UK.
- Prolonged political disagreement over the US Federal Budget and raising of the debt ceiling
- A return to weak economic growth in the US, UK and China causing major disappointment in investor and market expectations.
- A resurgence of the Eurozone sovereign debt crisis caused by ongoing deterioration in government debt to GDP ratios to the point where financial markets lose confidence in the financial viability of one or more countries and in the ability of the ECB and Eurozone governments to deal with the potential size of the crisis
- The potential for a significant increase in negative reactions of populaces in Eurozone countries against austerity programmes, especially in countries with very high unemployment rates e.g. Greece and Spain, which face huge challenges in engineering economic growth to correct their budget deficits on a sustainable basis.

- The Italian political situation is frail and unstable; this will cause major difficulties in implementing austerity measures and a programme of overdue reforms. Italy has the third highest government debt mountain in the world.
- Problems in other Eurozone heavily indebted countries (e.g. Cyprus and Portugal) which could also generate safe haven flows into UK gilts, especially if it looks likely that one, or more countries, will need to leave the Eurozone.
- A lack of political will in France, (the second largest economy in the EZ), to dynamically address fundamental issues of low growth, poor international uncompetitiveness and the need for overdue reforms of the economy.
- Monetary policy action failing to stimulate sustainable growth in western economies, especially the Eurozone and Japan.
- Geopolitical risks e.g. Syria, Iran, North Korea, which could trigger safe haven flows back into bonds

The potential for upside risks to UK gilt yields and PWLB rates, especially for longer term PWLB rates include: -

- A sharp upturn in investor confidence that sustainable robust world economic growth is firmly expected, causing a surge in the flow of funds out of bonds into equities.
- A reversal of Sterling's safe-haven status on a sustainable improvement in financial stresses in the Eurozone.
- UK inflation being significantly higher than in the wider EU and US, causing an increase in the inflation premium inherent to gilt yields.
- In the longer term an earlier than currently expected reversal of QE in the UK. This could initially be implemented by allowing gilts held by the Bank to mature without reinvesting in new purchases, followed later by outright sale of gilts currently held.

#### **Lending List Criteria**

ANNEX C

#### **Counterparty Criteria**

The Council takes into account not only the individual institution's credit ratings issued by all three credit rating agencies (Fitch, Moody's and Standard & Poor's), but also all available market data and intelligence, the level of government support and advice from its Treasury Management advisers.

Set out below are the criteria to be used in determining the level of funds that can be invested with each institution. Where an institution is rated differently by the rating agencies, the lowest rating will determine the level of investment.

Fitch / S&P's Long Term Rating	Fitch Short Term Rating	S&P's Short Term Rating	Moody's Long Term Rating	Moody's Short Term Rating	Maximum Deposit £m	Maximum Duration	
AAA	F1+	A1+	Aaa	P-1	110	2 Years	
AA+	F1+	A1+	Aa1	P-1	90	2 Years	
AA	F1+	A1+	Aa2	P-1	40	364 days	
AA-	F1+/F1	A1+ / A-1	Aa3	P-1	20	364 days	
A+	F1	A-1	A1	P-1	10	364 days	
Α	F1 / F2	A-1 / A-2	A2	P-1 / P-2	10	364 days	
A-	F1 / F2	A-2	A3	P-1 / P-2	5	6 months	
Local Author	ities (limit f	or each loca	l authority)		30	2 years	
UK Governme and treasury b	`	ing debt mar	nagement o	office, gilts	90	2 years	
Maximum amo	oney Market Funds aximum amount to be invested in Money Market Funds is 0 million with a maximum of £40 million in any one fund.						
Local Author to 20 years in	•	•	,		20	# 20 years	

Where the UK Government holds a shareholding in an institution the UK Government's credit rating of AA+ will be applied to that institution to determine the amount the Council can place with that institution for a maximum period of 2 years.

Where any banks / building societies are part of the UK Government's Credit Guarantee scheme (marked with \* in the Approved Lending List), these counterparties will have an AA rating applied to them thus giving them a credit limit of £40 million for a maximum period of 364 days

The Code of Practice for Treasury Management in the Public Services recommends that consideration should also be given to country, sector, and group limits in addition to the individual limits set out above, these new limits are as follows:

#### **Country Limit**

It is proposed that only countries with a minimum sovereign credit rating of AA+ by all three rating agencies will be considered for inclusion on the Approved Lending List.

It is also proposed to set a total limit of £40 million which can be invested in other countries provided they meet the above criteria. A separate limit of £350m will be applied to the United Kingdom and is based on the fact that the government has done and is willing to take action to protect the UK banking system.

Country	Limit £m
UK	350
Non UK	40

#### **Sector Limit**

The Code recommends a limit be set for each sector in which the Council can place investments. These limits are set out below:

Sector	Limit
	£m
Central Government	350
Local Government	350
UK Banks	350
UK Building Societies	150
Money Market Funds	80
Foreign Banks	40

#### **Group Limit**

Where institutions are part of a group of companies e.g. Lloyds Banking Group, Santander and RBS, then total limit of investments that can be placed with that group of companies will be determined by the highest credit rating of a counterparty within that group, unless the government rating has been applied. This will apply provided that:

- the government's guarantee scheme is still in place;
- the UK continues to have a sovereign credit rating of AA+; and
- that market intelligence and professional advice is taken into account.

Proposed group limits are set out in Annex C.

Approved Lending List ANNEX D

Approved Lending List					ANNEX D							
		Fitc	h		Mo	ody'	s	Standard & Poor's				
	L Term	S Term	Individual	Support	L Term	S Term	Fin Strength	L Term	S Term	Limit £m	Max Deposit Period	
UK	AA+				Aa1			AAA		350	2 years	
Lloyds Banking Group (see Note 1)										Group Limit 90		
Lloyds Banking Group plc	Α	F1	bbb+	1	А3	-	-	A-	A-2	90	2 years	
Lloyds TSB Bank Plc	А	F1	bbb+	1	A2	P-1	C-	Α	A-1	90	2 years	
Bank of Scotland Plc	Α	F1	-	1	A2	P-1	D+	Α	A-1	90	2 years	
Royal Bank of Scotland Group (See Note 1)										Group Limit 90		
Royal Bank of Scotland Group plc	А	F1	bbb	1	Baa1	P-2	-	BBB+	A-2	90	2 years	
The Royal Bank of Scotland Plc	А	F1	bbb	1	А3	P-2	D+	A-	A-2	90	2 years	
National Westminster Bank Plc	А	F1	-	1	А3	P-2	D+	A-	A-2	90	2 years	
Ulster Bank Ltd	A-	F1	ccc	1	Baa2	P-2	D-	BBB+	A-2	90	2 years	
Santander Group *										Group Limit 40		
Santander UK plc	Α	F1	а	1	A2	P-1	C-	Α	A-1	40	364 days	
Cater Allen	-	-	-	-	-	-	-	-	-	40	364 days	
Barclays Bank plc *	Α	F1	а	1	A2	P-1	C-	Α	A-1	40	364 days	
HSBC Bank plc *	AA-	F1+	a+	1	Aa3	P-1	С	AA-	A-1+	40	364 days	

										ANNE	X D (continue
		Fitcl	h		Мс	Moody's Standard & Poor's					
	L Term	S Term	Individual	Support	L Term	S Term	Fin Strength	L Term	S Term	Limit £m	Deposit Period
Nationwide BS *	Α	F1	а	1	A2	P-1	С	Α	A-1	40	364 days
Standard Chartered Bank *	AA-	F1+	aa-	1	A1	P-1	B-	AA-	A-1+	40	364 days
Clydesdale Bank / Yorkshire Bank **/***	Α	F1	bbb+	1	Baa2	P-2	D+	BBB+	A-2	0	
Co-Operative Bank Plc	В	В	b	5	Caa1	NP	Е	-	-	0	
Virgin Money ***	BBB	F3	bbb	5	-	-	-	BBB+	A-2	0	
Top Building Societies	s (by as	set v	alue)								
Nationwide BS (see abo	ove)										
Yorkshire BS ***	BBB+	F2	bbb+	5	Baa2	P-2	C-	-	-	0	
Coventry BS	А	F1	а	5	А3	P-2	С	-	-	5	6 Months
Skipton BS ***	BBB-	F3	bbb-	5	Ba1	NP	D+	-	-	0	
Leeds BS	A-	F2	a-	5	А3	P-2	С	-	-	5	6 Months
West Bromwich BS ***	-	-	-	-	B2	NP	E+	-	-	0	
Principality BS ***	BBB+	F2	bbb+	5	Ba1	NP	D+	-	-	0	
Newcastle BS ***	BB+	В	bb+	5	-	-	-	-	-	0	
Nottingham BS ***	-	-	-	-	Baa2	P-2	C-	-	-	0	
Foreign Banks have a	combi	ned to	otal lir	nit d	of £40m						
Australia	AAA	-	-	-	Aaa	-	-	AAA		40	364 Days
National Australia Bank	AA-	F1+	aa-	1	Aa2	P-1	B-	AA-	A-1+	20	364 Days
Australia and New Zealand Banking Group Ltd	AA-	F1+	аа-	1	Aa2	P-1	B-	AA-	A-1+	20	364 Days
Commonwealth Bank of Australia	AA-	F1+	aa-	1	Aa2	P-1	B-	AA-	A-1+	20	364 Days
Westpac Banking Corporation	AA-	F1+	аа-	1	Aa2	P-1	B-	AA-	A-1+	20	364 Days

										4 5 15 15	V D (
	ı	Fitch	า		Mo	Moody's			ard & r's	ANNE	X D (continued)
	L Term	S Term	Individual	Support	L Term	S Term	Fin Strength	L Term	STerm	Limit £m	Max Deposit Period
Canada	AAA				Aaa			AAA		40	364 Days
Bank of Nova Scotia	AA-	F1 +	aa-	1	Aa2	P-1	B-	A+	A-1	10	364 Days
Royal Bank of Canada	AA	F1 +	aa	1	Aa3	P-1	C+	AA-	A-1+	20	364 Days
Toronto Dominion Bank	AA-	F1 +	aa-	1	Aa1	P-1	В	AA-	A-1+	20	364 Days
Money Market Funds										80	Liquid
Prime Rate Stirling Liquidity	AAA	-	-	-	-	-	-	AAA	-	40	Liquid
Insight Liquidity Fund	AAA	-	-	-	-	-	-	AAA	-	40	Liquid
Ignis Sterling Liquidity	AAA	-	-	-	-	-	-	AAA	-	40	Liquid
Deutsche Managed Sterling Fund	-	-	-	-	AAA	-	-	AAA	-	40	Liquid

#### **Notes**

#### Note 1 Nationalised / Part Nationalised

The counterparties in this section will have the UK Government's AA+ rating applied to them thus giving them a credit limit of £90m.

\* Banks / Building Societies which are part of the UK Government's Credit Guarantee scheme

The counterparties in this section will have an AA rating applied to them thus giving them a credit limit of £40 million

- \*\* The Clydesdale Bank (under the UK section) is owned by National Australia Bank
- These will be revisited and used only if they meet the minimum criteria (ratings of A- and above)

Any bank which is incorporated in the United Kingdom and controlled by the FSA is classed as a UK bank for the purposes of the Approved Lending List.

#### **CABINET MEETING – 12 FEBRUARY 2014**

#### **EXECUTIVE SUMMARY SHEET - PART I**

#### **Title of Report:**

Revenue Budget and Proposed Council Tax for 2014/2015 and Medium Term Financial Strategy 2014/2015 to 2016/2017

#### Authors:

Chief Executive and Head of Financial Resources

#### **Purpose of Report:**

To report:

- the overall revenue budget position for 2014/2015;
- the projected balances position as at 31st March, 2014 and 31st March, 2015 and advise on their level;
- a risk analysis of the Revenue Budget 2014/2015;
- a summary of the emerging medium term financial position facing the Council from 2015/2016 to 2016/2017;
- any views received from the North East Chamber of Commerce and Trade Unions.

#### **Description of Decision:**

Members are requested to:

- recommend to Council the proposed Revenue Budget for 2014/2015 set out at Appendix K;
- note the Medium Term Financial Strategy 2014/2015 to 2016/2017 as set out in Appendix H
- recommend to Council the proposed Council Tax for 2014/2015 at Appendix G (paper to be tabled);
- note the views, if any, expressed by the North East Chamber of Commerce and Trade Unions.

Is the decision consistent with the Budget/Policy Framework? No – this report is integral in reviewing and amending the Budget and Policy Framework.

## If not, Council approval is required to change the Budget/Policy Framework Suggested reason(s) for Decision:

To comply with statutory requirements.

#### Alternative options to be considered and recommended to be rejected:

There are no alternative options recommended for approval as the budget has been developed on the basis of an agreed framework with consultation carried out throughout the process.

Impacts analy	sed;			
Equality 🗸	Privacy ✓	Sustain	ability 🗸	Crime and Disorder ✓
Is this a "Key the Constitution	Decision" as de	efined in Yes	Sorutiny	
Is it included in Decisions?	in the 28 Day No	otice of Yes	Scrutiny	

#### CABINET

### Revenue Budget and Proposed Council Tax for 2014/2015 and Medium Term Financial Strategy 2014/2015 to 2016/2017

#### Report of the Chief Executive and Head of Financial Resources

#### 1. Purpose of Report

#### 1.1 To report:

- the overall revenue budget position for 2014/2015;
- the projected balances position as at 31st March, 2014 and 31st March, 2015 and advise on their level;
- a risk analysis of the Revenue Budget 2014/2015;
- a summary of the emerging medium term financial position facing the Council from 2015/2016 to 2016/2017;
- any views received from the North East Chamber of Commerce and Trade Unions.

#### 2. Description of Decision

- 2.1 Members are requested to:
  - recommend to Council the proposed Revenue Budget for 2014/2015 set out at Appendix K;
  - note the medium term financial strategy 2014/2015 to 2016/2017 as set out in Appendix H
  - recommend to Council the proposed Council Tax for 2014/2015 at Appendix G (paper to be tabled);
  - note the views, expressed by the North East Chamber of Commerce and Trade Unions.

#### 3. Introduction

- 3.1 Cabinet will be aware that it approved budget proposals for the purposes of on-going budget consultation at its January 2014 meeting. At that stage there were a number of uncertainties still to be resolved primarily;
  - transitional costs in relation to the implementation of savings proposals;
  - the outcome of the final Local Government Revenue Support Grant Settlement for 2014/2015 and related grant announcements;
  - the forecast Income from Business Rates
  - the final Collection Fund position for both Council Tax and Business Rates.

- 3.2 In presenting the Revenue Budget 2014/2015 this report covers the following areas
  - Current Overall Position 2014/2015 to 2016/2017;
  - Adjustments/Final position February 2014;
  - Spending Pressures and Commitments
  - Overall Position / Meeting the Budget Gap;
  - Proposals To Meet Funding Gap;
  - Medium Term Financial Position;
  - Outcome of Budget Consultation;
  - Equality and the Budget Proposals;
  - · Balances and Reserves;
  - Detailed Revenue Budget;
- 3.3 Taking account of the above, Cabinet is asked to consider the final budget proposals and detailed revenue budget as set out in Appendix K, including the proposed use of balances and the position in relation to major reserves, for recommendation to Council.

#### 4. Current Overall Position 2014/2015 to 2016/2017

4.1 The January Cabinet report set out the provisional settlement for the Authority and confirmed that when cost pressures were taken into account reductions to budgets amounting to £35.55 million in 2014/2015 and £35.37m in 2015/2016 were required. The report also referred to progress at that stage in relation to proposals to address the position.

The final settlement was not announced at the time writing this report, but it is not anticipated there will be any change to the position set out in the January Cabinet report, whereby reductions of circa £113m are estimated to be required over the three years 2014/2015 to 2016/2017 as shown below. This is in addition to the £135m required for the period 2010/2011 to 2013/2014.

	2014/15	2015/16	2016/17*	Total
	£m	£m	£m	£m
Government Funding Changes	18.4	24.8	24.9	68.1
Spending Pressures	17.2	10.6	17.3	45.1
Overall position / Funding Gap	35.6	35.4	42.2	113.2

<sup>\*</sup> high level assumptions at this stage

Paragraph 5 below sets out further information about the grant changes and explains where changes to grants reflect increased responsibilities. Paragraph 6 sets out the spending pressures and commitments.

#### 5. Adjustments /Final Position February 2014

#### **Collection Fund**

5.1 The Collection Fund position is reported elsewhere on this agenda. The position is positive despite the challenging fiscal climate and the surplus available to the Council to be taken into account in the budget and council tax calculations has been estimated at £500,000.

#### **Council Tax Base**

5.2 The Council, at it's meeting on 29th January, 2014, approved the Council Tax Base for the area covered by Hetton Town Council (£3,230) and the City Council area (£64,559).

#### **Retained Business Rates**

5.3 The NNDR1 form sets out the Business Rate income forecast for 2014/2015 and was submitted to Government on 31<sup>st</sup> January 2014 in accordance with regulations. This is attached at Appendix A for information. The amount of Business Rates to be retained by the Council is forecast to be £40.057m.

#### **Final Local Government Finance Settlement**

- 5.4 The final position on the Local Government Finance Settlement for 2014/2015 was not announced at the time of writing this report but it is not anticipated there will be any change to the position set out in the January Cabinet report.
- 5.5 Details of the final settlement will be circulated separately as Appendix B following the Government announcement. Based on the Indicative Settlement the key issues affecting Sunderland are set out below:
  - The Councils Settlement Funding Assessment (SFA) level is £170.421m;
  - SFA includes Revenue Support Grant (RSG) of £93.946m in 2014/2015 representing a reduction of £19.789m (17.4%) compared to 2013/2014;
  - Sunderland's final baseline funding level is therefore £76.475m and within this the Government have assessed the level of Retained Business Rates income which the Council will collect and retain as £41.201m (however the Council must determine for itself the level of Business Rate income to take into account in setting its budget as set out at paragraph 5.3 above);
  - The Council will receive Government Top Up Grant of £35.274m representing an increase of £0.674m (1.95%) compared to 2013/2014;

- The Safety Net Threshold, set by Government at 92.5% of a Council's baseline funding level, equates to £70.739m for Sunderland:
- The position in respect of changes to other Government funding is set out at section 5.7;
- The position in respect of schools funding is set out at section 5.10.

#### **Council Tax**

5.6 In accordance with the Localism Act the public have the right to approve or veto excessive council tax rises, thereby making this a local decision rather than being dealt with through 'capping'. Government have proposed that a referendum principle will apply to all principal local authorities, Police and Crime Commissioner and Fire and Rescue Authorities. Latest indications are that a limit of 1.5 % increase will apply, meaning any increase above this level will require a referendum to give the local electorate the opportunity to approve or veto the increase.

#### Changes to Grants from 2013/2014

5.7 The table below sets out the impact of changes to Council Revenue Spending Power Calculation which includes Revenue Support Grant and Core Grants compared to 2013/2014 following the final settlement, which shows that latest notified reduction to available Spending Power of £13.905m (-4.7%) and within that Revenue Support Grant funding reduction of £19.789m (-17.4%).

	201	3/14	201	4/15		
		Adjusted	Fi	nal	Change	Change
	£m	£m	£m	£m	£m	%
Government Assumed Council Tax excl Parish Precepts		76.013		76.592	0.579	0.8%
Top Up Grant	34.600		35.274		0.674	1.9%
Assumed business rates based on proportionate shares	40.415		41.201		0.786	1.9%
Revenue Support Grant	113.735		93.946		-19.789	-17.4%
Start Up Funding Assessment		188.750		170.421	-18.329	-9.7%
Section 31 Grant re Business Rates Cap		0.000		0.812	0.812	100.0%
Council tax support Funding to Parishes		-0.012		-0.012	0.000	0.0%
Inshore Fisheries Conservation		0.014		0.014	0.000	0.0%
Lead Local Flood Authorities		0.037		0.037	0.000	0.0%
Community Right To Challenge		0.009		0.009	0.000	0.0%
Community Right to Bid		0.008		0.008	0.000	0.0%
Local Welfare Grant (Admin and programme)		1.456		1.435	-0.021	-1.4%
New Homes Bonus		1.704		2.226	0.522	30.6%
New Homes Bonus redistributed Topslice		0.636		0.263	-0.373	-58.6%
Council Tax Support & Housing Benefit Admin Subsidy		2.882		2.675	-0.207	-7.2%
Council Tax New Burdens Funding		0.216		0.180	-0.036	-16.7%
Local Reform and Community Voices DH		0.275		0.283	0.008	2.9%
NHS Funding to Support Social Care and Benefit Health		5.611		7.186	1.575	28.1%
Public Health Grant (Ring Fenced)	_	20.656		21.234	0.578	2.8%
Revenue Spending Power exc. council tax freeze grant	_	298.255		283.363	-14.892	-5.0%
Indicative Council Tax Freeze Grant 2014/15	_	0.000		0.987	0.987	100.0%
Revenue Spending Power	-	298.255		284.350	-13.905	-4.7%

- 5.8 In addition to changes in grants included in the Revenue Spending Power set out above, notification has also been received in relation to the following Specific Grants outside of the Revenue Spending Power Calculation.
  - Extended Rights to Free Travel has been confirmed as £0.120m for 2014/2015 representing a reduction of £0.043m compared to 2013/2014
  - Weekly Collection Support Grant has been confirmed as £1.481m which is as anticipated.

Notification is outstanding in relation to the Education Services Grant however this is anticipated to decrease by £0.5m reflecting the transfer of maintained schools to academies.

#### Impact of Changes to Specific and Core Grant

- 5.9 In accordance with the budget planning framework and as reported to Cabinet in January, changes in specific and core grants have been addressed as follows:
  - As part of the Autumn Statement the Government capped the annual increase on Business Rates at 2% instead of RPI (3.2%).
     The Section 31 Grant estimated at £0.812m is to compensate Councils for the consequential shortfall in Business Rates Income.
  - Local Welfare Provision (administration and programme) Grant of £1.435m has reduced by £0.021m. This level of funding was taken into account in assessing the impact of the Governments Welfare Reform agenda in 2014/2015.
  - The New Homes Bonus Grant is being used to support the overall budget position in 2014/2015 in accordance with the Budget Planning framework with appropriate housing related investment factored into both revenue budget and capital programme proposals.
  - A reduction in Council Tax Support and Housing Benefit Administration grant of £0.207m and Council Tax Support new Burdens Funding of £0.036m has been built into the planning assumptions.
  - NHS funding to support Social Care and Benefit Health Grant has increased by £1.575m and Local Reform and Community Voices funding by £0.008m. The additional resource has been taken into account in addressing the overall savings requirement and to meet on-going pressures in this area in 2014/2015.

The indicative settlement for 2015/2016 incorporates the Pooled NHS and LA Better Care funding of £22.4m which incorporates a number of funding streams from which the council already benefits

including NHS support for social care. The Council needs to work with Clinical Commissioning Group (CCG) to develop a 2 year plan for 2014/2015 and 2015/2016 to show how the funding will be used across health and social care. Work is on-going to understand the detail and the share of the £22.4m which the Council will access.

- The Public Health Grant has been confirmed at £21.234m which is as anticipated.
- Council Tax Freeze Grant 2014/2015 The funding is offered to compensate those Authorities who decide not to increase their Council tax in 2014/2015 and 2015/2016. As it is unclear whether the funding will be available beyond 2015/2016 any use of the grant to support on-going revenue expenditure may require alternative funding to be identified in the following years should the Council decide to access and accept the grant.

#### **Schools Funding**

#### 5.10 Dedicated Schools Grant

The school funding settlement is now broken down into 3 funding blocks: early years, schools and high needs.

#### Early Years Block

The Early Years Block is calculated based on the January 2014 census and indicative information received is subject to change as a result of both the January 2014 and 2015 census.

From 1st September 2013 early learning became a statutory entitlement for around 20% of two-year-olds across England. This will extend to 40% of two-year-olds from September 2014. Additional funding of £1.374m to support the increase in early learning places for two-year-olds from lower income households has been allocated.

A review is underway of the Early Years Single Funding Formula to ensure that the funding follows the child and is responsive to changes in pupil numbers.

#### Schools Block

The October 2013 census data shows that pupil numbers have decreased by 311 in Schools and Academies and consequently funding has reduced by £1.220m. In the primary sector this is an increase of 371 pupils but in the secondary sector a decrease of 682 pupils.

The Government is to continue to apply a national protection arrangement for schools whereby no school will see a per pupil reduction compared to its 2013/2014 budget (excluding sixth form

funding) of more than 1.5 per cent before the pupil premium is applied. However this does not protect schools with falling rolls.

#### High Needs Block

At this stage funding is indicative and subject to confirmation by the Education Funding Agency by 31st March 2014.

Additional funding of £1.397m has been received that reflects the full year impact of responsibilities for post-16 pupils that were introduced from September 2013.

#### 5.11 Pupil Premium Funding

The Pupil Premium level of funding for 2014/2015 for Sunderland Schools and Academies is based on January 2014 pupil numbers and funding allocations will not be confirmed until September by Education Funding Agency. Pupil Premium values are to increase as shown below:

	2013/14	2014/15
	£	£
Primary	900	1,300
Secondary	900	935
Looked after Children	900	1,900
Service Children	300	300

The Local Authority is awaiting receipt on the January 2014 census data to provide indicative allocations to Schools by end of February.

#### 6. Spending Pressures and Commitments

The following table summarises the estimated position concerning spending pressures and commitments:

	2014/15	2015/16
	£'m	£'m
Spending Pressures		
Pay, Prices and Other pressures	8.72	5.24
People - Adults Demand Pressures	2.51	2.29
People - Children's Demand - External Placements	1.20	0.00
People - Children's Special Guardianship and Residence Orders	0.65	0.00
Capital Financing	0.50	2.50
Replacement 2013/14 Use of One Off Resources	3.55	0.00
Replacement 2014/15 Use of One Off Resources	0.00	0.50
Total Estimated Pressures and Grant Reductions	17.13	10.53

#### 6.1 Cabinet Secretary

#### 6.1.1 Pay, Prices and Other Inflationary Cost Pressures

#### Pay and Prices

The Government has indicated a limit on public sector pay of a 1.0% pay increase. For planning purposes a prudent provision has been built into the MTFS from 2014/2015.

#### **Pensions**

The results of the Actuarial review of the Local Government Pension Scheme 2013, to be implemented in 2014/2015, covering three years to 2016/2017 have been built into the MTFS.

#### Other Pressures

Other inflationary impacts have been provided for including those relating to payments to independent providers of adult and social care and utilities costs.

#### 6.1.2 Capital Financing

Provision of £0.5m has been included to enable potential borrowing under the prudential framework for known investments and to enable strategic priorities of the Council to be addressed.

# 6.1.3 Replacement of One off Resources and Planned savings Provision is included for the replacement of £3.55m one off resources utilised in setting the 2013/2014 budget.

### 6.1.4 Workforce Transformation and Workforce Planning

Financial implications of workforce transformation and workforce Planning will be kept under review and accommodated from transitional resources set aside for this purpose.

#### 6.2 Adults Health and Housing

#### 6.2.1 Adult Services Demand / Demographic Issues

The increasing longevity of the national and specifically, the city's, population continues to place significant pressure on Adult Social Services budgets. In addition, client expectations and increasing demand to support clients with complex cases to enable clients to maintain independent living, is requiring reconfigured services and additional investment.

A sum of £2.51m for cost pressures have been factored into the 2014/2015 budget.

#### 6.3 Children Services

- 6.3.1 People Children's Services Demand Pressures
  There continues to be increasing demand pressures in relation to safeguarding and specifically external placements and an additional £1.20m is included in 2014/2015 for this purpose.
- 6.3.2 People Children's Services Special Guardianship and Residence Orders

In October 2013, Cabinet approved the alignment of special guardianship and residence order allowances, and future adoption allowances to the age related core fostering allowance rate from 18th October 2013. A sum £0.650m has been taken into account within the 2014/2015 budget.

#### 7. Overall Position / Meeting the Budget Gap

7.1 The overall estimated position is set out below taking into account government funding changes, cost pressures and proposals to meet the funding gap and shows a balanced budget position for 2014/2015.

	2014/15	2015/16
	£m	£m
Government Funding Changes and Spending Pressures	35.55	35.37
Total Savings Proposals	-33.53	-16.72
Net Funding Gap	2.02	18.65
SIB Balances	-0.50	0.00
Temporary Use of Balances/ Potential Grant	-1.52	-5.72
NET POSITION	0.00	12.93

- 7.2 After taking account of total on-going programmed reductions and use of one off resources for 2014/2015 there remains a funding gap of £1.52m. At this stage it is proposed this gap be met from either council tax increase, acceptance of the council tax freeze grant or use of transitional funding held in balances on a temporary basis.
- 7.3 Further work is continuing to develop a full suite of proposals to meet the 2015/2016 Funding Gap of £12.93m as well as the further significant reductions forecast to be required in 2016/2017 and beyond.

#### 8. Proposals to meet the funding gap 2014/2015

8.1 As part of the Budget Planning Framework for 2014/2015 Cabinet agreed in October 2013 to progress the approach to meeting the funding gap by progressing the existing savings programme and developing a further programme of activity based around the Councils Community Leadership approach including:

- understanding demand and prioritising service provision to protect core services and particularly those most vulnerable
- maximising non frontline savings
- ensuring services are responsive to local needs
- targeting resources rather than universal service provision
- developing alternative ways of providing services not necessarily by the Council
- greater collaboration and community involvement
- continued focus on progressing Regeneration, funding leverage and commercial opportunities.
- 8.2 A range of cross cutting projects are being progressed through the Council's Improvement Programme to support the delivery of savings into the medium term including:
  - Community development to work within communities and the voluntary sector to help build resilient and sustainable communities that can also support the delivery of services in the future
  - Customer Insight and Intelligence to support greater understanding of demand and trend analysis alongside understanding community views and needs to form the basis of service transformation
  - Workforce Development In order to ensure timely delivery of savings proposals a refreshed approach to workforce planning
  - Integrated Commissioning to enable a cross cutting approach to future commissioning of People and Place based services to ensure the council commission services that meet changing needs whilst reducing the overall cost of the function
  - Partnership Service Integration (Better Care) to work in partnership with the Clinical Commissioning Group and health and social care sector to develop integrated health and social care services.

In addition an intensive Customer Service and Demand Management Programme is being developed to transform the customer experience displacing demand where appropriate and resolving demand at the earliest opportunity and at the lowest cost to the council to provide consistent responsive high quality services.

In conjunction with the above, all services are considering alternative delivery models in order to attempt to sustain as many services as possible through the most cost effective route.

#### **Proposed Reductions 2014/2015**

8.2 Proposed reductions are summarised in the following table together with an indication of plans for future years.

	2014/15	2015/16
Ongoing Reduction Plans	£'m	£'m
Strategic and Cross Cutting - Appendix C Section1	17.97	3.97
Place and Economy - Appendix C Section 2	8.86	2.82
People - Appendix C Section 3	6.70	9.93
Total Ongoing Reductions Plans	33.53	16.72
Use of One off Reduction		
SIB Balances - Appendix C Section 4	0.50	
Temporary Use of balances and potential grant	1.52	5.72
	2.02	5.72
Total Proposals to meet the Gap	35.55	22.44

Further updates will be provided to Cabinet in due course and the Medium Term Financial Strategy 2014-17 will be refined and updated in parallel as this work progresses.

Further detail of the proposals for reduction are set out at Appendix C.

#### 9. Medium Term Financial Position

9.1 In considering the Revenue Budget for 2014/2015 the latest information regarding reductions to public spending, and estimated pressures over the medium term were taken into account and summarised in this report. This position is subject to on-going update as information emerges. The latest updated Medium Term Financial Strategy 2013/2014 to 2016/2017 is set out at Appendix H.

#### 10. Outcome of Budget Consultation

- 10.1 The Budget and Policy Framework procedure rules contained within the Constitution of the Council requires consultation on budget proposals to take place. In October 2013 Cabinet approved proposals regarding the consultation strategy and framework for the budget for 2014/2015 and proposed briefings to the following stakeholders:
  - Trade Unions;
  - North East Chamber of Commerce / Representatives of Business Ratepayers;
  - Voluntary Sector;
  - Youth Parliament;

- 10.2 In addition to the above stakeholder consultation, a survey was undertaken to gain an understanding of views on the acceptability of approaches to meeting the budget challenge.
- 10.3 To supplement the survey, a workshop was held, with Community Spirit panel members and representatives from the voluntary and community sector.
- 10.4 Budget consultation with these groups has concentrated on the overall approaches to meeting the budget challenge to gain views. Further detailed consultation in relation to each of the proposals will be undertaken as each proposal is developed.
- 10.5 At each stage in the budget preparation process Scrutiny Committee is being consulted.
- 10.6 In general, the findings demonstrate continuing support for the Council's overall approach to meeting the budget challenge and indicate broad agreement with plans for further transformation of services. More details of the findings of the consultation are included in Appendix E.
- 10.7 All of the feedback from the various consultations has been considered in bringing together the budget proposals in this report.
- 10.8 The Revenue Budget Report to January Cabinet formed the basis for second stage consultation. The notes of the meetings with the representatives of business ratepayers and trades unions to meet statutory obligations to consult on the proposed budget will be tabled at the meeting as Appendix F.

#### 11. Equality and the Budget Proposals

- 11.1 The Equality Act 2010 places a specific duty on Local Authorities through the Public Sector Equality Duty. The Act requires Local Authorities to give 'due regard' to the three aims of the duty when making decisions. Understanding the effect of decisions on people with different protected characteristics is an important part of complying with the general equality duty.
- 11.2 The Council continues to seek to meet its obligations in relation to equality and diversity and has procedures in place at both a general and budget specific level to incorporate equality and diversity issues into decision making processes and the assessment of proposals.
- 11.3 Each Directorate has considered the Equality Analysis of their budget proposals. Where it is timely and appropriate an Equality Analysis (EA) has been completed (this is the Council's adopted approach to analysing and recording Equality Analysis). The detail of the analysis is dependent on the nature of the proposal and its stage of development. For those proposals which are not sufficiently detailed to undertake a full Equality Analysis at the present time, an initial consideration of the impacts has been undertaken. In these cases full analysis will be carried out when the proposals are further developed.

11.4 Attached at Appendix C is a position statement in respect of the Equality Analysis for each proposal. The full Equality Analyses that have been undertaken can be found at

http://www.sunderland.gov.uk/committees/cmis5/Meetings/tabid/73/ctl/ ViewMeetingPublic/mid/410/Meeting/8010/Committee/1636/Default.asp x

Members must read these documents as having regard to them will assist members in complying with the public sector equality duty when considering the proposals. Copies have also been deposited in the members' group rooms.

- 11.5 Further detail on the approach to Equality Analysis and a breakdown of the judgements made against the reduction proposals are set out at Appendix D.
- 11.6 Individual proposals for additional savings are currently at different stages of equality analysis depending on the stage of the development of the proposal. The summary of impacts, by directorate, is outlined below:

	Strategic and Cross Cutting Proposals Appendix C section 1	Place and Economy Proposals Appendix C section 2	People Proposals  Appendix C section 3
Positive impact identified or anticipated	0	2	6
Negative impact identified or anticipated Note 1	0	1	1
Neutral impact identified or anticipated	1	10	10
Both positive and negative impacts identified	1	1	4
or anticipated Note 1			
Employee implications	4	4	2
No Equality Analysis needed	5	4	0

Note 1: Where the current draft of the Equality Analysis does identify potential negative impacts, the services will be considering how these impacts can be mitigated as far as possible during the development of detailed proposals.

Note 2: The number of impacts is greater than the number of proposals due to more than one implication within a proposal (e.g. a service review with staffing implications)

- 11.7 Across the three directorates the judgements against the budget proposals are encouraging, with:
  - Eight considered positive
  - Twenty-one considered neutral
  - Two considered negative, and
  - Six that have both positive and negative outcomes.

Ten proposals have a potential impact on employees. The Workforce Planning Project Board has agreed that equality considerations relating to changes in the workforce will be considered as a part of their project. Finally there are nine judgements that require no equality analysis.

11.8 Actions arising from the equality analysis carried out to date will be taken forward by directorates.

### 12. General Fund Balances and Position in Relation to Major Reserves

- 12.1 In considering the level of general balances as part of budget preparation decisions, regard is given to:
  - known commitments against balances in future years;
  - financial risks faced by the Council and the measures in place to mitigate them or meet them financially.
- 12.2 The estimated level of general balances as at 31st March, 2014 and 31st March, 2015 will be circulated separately at the Cabinet with the General Summary Page and proposed contingencies / strategic priorities. This takes into account estimated savings arising in 2013/2014 in relation to Interest on Balances and Debt Charges savings previously reported.
- 12.3 As agreed previously these will be used to support the overall 2013/2014 position and transitional costs arising from the 2014/2015 budget setting process. Any further savings arising from contingency under spending and other measures will also be earmarked for this purpose and reported to Cabinet as part of revenue budget monitoring reporting as appropriate.
- 12.4 In accordance with best practice an analysis of the major financial risks has been undertaken in order to inform the level of balances deemed necessary. These are detailed at Appendix I.
- 12.5 In addition the Council has a range of earmarked reserves e.g. the Strategic Investment Reserve. The major earmarked reserves are also set out at Appendix J.
- 12.6 In accordance with Part 2 of the Local Government Act 2003 there is a requirement for the Chief Financial Officer (CFO) to report upon the robustness of the estimates and the level of reserves. In making the statement, the CFO places reliance on information provided to her by other officers of the Council as part of the budget setting process. This process involves reasonable checks and other verification, which is undertaken in accordance with the overall system of internal control to validate the information provided.
- 12.7 Based upon the information used in determining this Revenue Budget 2014/2015 report, including specifically:
  - the Medium Term Financial Position;
  - the outcome of budget consultation set out at Appendix E;
  - the Statement of General Balances (to be tabled);
  - the Risk Analysis set out in Appendix I;
  - the Major Reserves set out in Appendix J;

The Revenue Budget is considered robust and the level of reserves considered to be adequate for 2014/2015 after an assessment of the financial risks and future plans of the Council have been taken into account. The underlying level of General Fund Balances at £7.570m to the end of 2014/2015 are in accordance with the existing policy and are considered prudent and robust given the overall level of reserves.

#### 13. Detailed Budget 2014/2015

- 13.1 As set out above since the initial budget proposals were formulated, consideration has been given to the outcome of the budget consultation, the final settlement, the collection fund position, the council tax base, the Business Rates income and government guidance in relation to council tax levels.
- 13.2 The Total Budget Requirement to be approved by the Council is funded through:
  - Revenue Support Grant
  - Retained Business Rates
  - Top Up Grant
  - any projected surplus on the Collection Fund and
  - Council Tax.
- 13.3 The General Summary page of the Revenue Budget together with details of the proposed contingency and allocations proposed for investment in strategic priorities will be circulated separately at the meeting of Cabinet on the 12th February, 2014.
- 13.4 The formal decisions of the major precepting bodies are awaited regarding their precept proposals for 2014/2015. Consequently, the Proposed Council Tax for 2014/2015 will be tabled as Appendix G to this report at the Cabinet meeting on 12th February 2014.

#### General

13.5 Appendix K sets out the detailed Revenue Budget 2014/2015 for each Portfolio. All changes with the exception of the adjustments relating to final considerations of council tax levels, have been incorporated into the Budget.

#### **Service Reporting Code of Practice**

13.6 The presentation of the budget book shows the full cost of services, including an appropriate share of support service costs. As such support services are shown with a zero budget having been charged out to service users. This approach is consistent with the Service Reporting Code of Practice (SeRCoP) published by CIPFA which must be applied to all Local Government returns and external financial reporting.

- 13.7 It should be noted that variations between the budget for 2013/2014 and 2014/2015 have arisen as a result of:
  - the implementation of the budget reductions referred to in the report;
  - a review of charging for central support services while having no overall impact on the Council budget position, charges to individual services have been realigned;
  - technical adjustments in relation to IAS19 pensions accounting and the impact of revaluation of assets.

Members will appreciate that these changes, where applied, do not enable a valid year on year comparison, and some significant variations between years may be apparent.

#### **Revised Estimates**

13.8 Quarterly budget reports have been reported to Cabinet during the year. The revised estimates reflect changes notified within those reports. In addition the revised estimate reflects the revised position in respect of central support costs referred to above and a number of technical adjustments e.g. contingency transfers and adjustments required following the establishment of the Sunderland Care and Support LATC from December 2013.

#### 14. Suggested Reason for Decision

14.1 To comply with statutory requirements.

### 15. Alternative options to be considered and recommended to be rejected

15.1 There are no alternative options recommended for approval as the budget has been developed on the basis of an agreed framework with consultation carried out throughout the process.

#### **Background Papers**

Cabinet Reports 15<sup>th</sup> January 2014

- Revenue Budget 2014/2015 Proposals and Revenue Support Settlement 2014/2015
- Council Tax Base 2014/2015
- Business Rate Income Forecast 2014/15 and Projected Business Rates Income Outturn 2013/2014

### Appendix A

## Business Rates Income Forecast 2014/2015 and Projected Business Rates Income Outturn 2013/2014 - Final NNDR Form 1

NATIONAL NON-DOMESTIC RATES RETURN - NNDR1  2014-15  Please e-mail to: nndr.statistics@communities.gsi.gov.uk by no later than 31 January 2014. In addition, a certified copy of the form should be returned by no later than 31 January 2014 to Dennis Herbert, Department for Communities and Local Government, Zone 5/J6 Eland House, Bressenden Place, London SW1E 5DU  All figures should be shown in whole £  Please check the Validation tab to see if there are any validation queries that need to be answered					
Select your local authority's name from this list:		^			
Authority Name E-code Local authority contact name Local authority contact number Local authority fax number Local authority e-mail address	Sunderland E4505	1			Ver 1.2
PART 1B: PAYMENTS  The payments to be made, during the course of 2014-15 to:  i) the Secretary of State in accordance with Regulation 4 of 1 ii) major precepting authorities in accordance with Regulation iii) transferred by the billing authority from its Collection Fund are set out below	ns 5, 6 and 7; and to be		egulations 2013;		
	Column 1 Central Government	Column 2 Sunderland	Column 3	Column 4  Tyne and Wear  Fire	Column 5 <b>Total</b>
Non-Domestic Rating Income for 2014-15  14. Non-domestic rating income from rates retention scheme	£ 41,375,718	£ 40,548,203	£	£ 827,514	£ 82,751,435
(less) qualifying relief in Enterprise Zones     TOTAL:	16,870				16,870 82,734,565
Other Income for 2014-15  17. add: cost of collection allowance	41,330,040	333,613			333,613
18. add: amounts retained in respect of Enterprise Zones		705,287			705,287
19. add: amounts retained in respect of NDD Area		0			0
<ol> <li>add: amounts retained in respect of renewable energy sci</li> <li>add: qualifying relief in Enterprise Zones</li> </ol>	hemes	16,533	0	337	16,870
22. add: City of London Offset		0			0
Estimated Surplus/Deficit on Collection Fund 23. Estimated Surplus/Deficit at end of 2013-14	£ -1,578,239	£ -1,546,674	£ 0	£ -31,565	£ -3,156,477
TOTAL FOR THE YEAR 24. Total amount due to authorities	£ 39,780,610	£ 40,056,962	£	£ 796,286	£ 80,633,858
Certificate of Chief Financial Officer / Section 151 Officer					
I confirm that the entries in this form are the best I can make on the informat the Local Government Act 1988. I also confirm that the authority has acted to				regulations made unde	r Schedule 7B to
Name of Chief Financial Officer or Section 151 Officer :			******************************	******************************	***********************
Signature :					
Date :					······

### Appendix B

#### Final Settlement 2014/2015

To be circulated following Government announcement

Proposals for Reductions 2014/2015 and 2015/2016 including position in respect of Equality Analysis

- 1. Strategic and Cross Cutting (Saving £17.975m 2014/15 and £3.970m)
- 1.1 Strategic and Shared Services (Saving £1.025m in 2014/15 and £1.000m in 2015/16)

It is proposed to continue the review and reconfiguration of strategic and support services to ensure those services meet the future requirements of the council. All strategic and support service areas will deliver a proportionate share of the savings requirement over the two years.

#### **Equality Analysis**

Equality Statement	Status
Equality analysis is complete and a positive impact has been identified	
Equality analysis is planned and a positive impact is anticipated	
Equality analysis is complete and neutral impact has been identified	
Equality analysis is planned and a neutral impact is anticipated	
Equality analysis is complete and a negative impact has been identified	
Equality analysis is planned and a negative impact is anticipated	
Equality analysis is complete and both positive and negative impacts have been identified	
Equality analysis is planned and both positive and negative impacts are anticipated	
The saving is from staffing changes and therefore equality implications will be considered as part of the Workforce Planning Project	<b>√</b>
No Equality Analysis Required	
A 1 1/2 1 0 4	-

#### Additional Comment:

It is likely that a significant proportion of this saving will be achieved through natural turnover during this period. However, where proposals require developing suitable consideration will be given as part of the workforce planning project and relevant consultation will take place.

## Proposals for Reductions 2014/2015 and 2015/16 including position in respect of Equality Analysis

#### 1.2 Integrated Commissioning Services (Saving - £0.600m in 2014/15)

Through the bringing together of commissioning functions across the council and developing a joint approach to commissioning with health partners in the Clinical Commissioning Group it is envisaged that reductions in cost will be made. In addition reductions to cost will be made through a review programme of services that the council currently commissions

#### **Equality Analysis**

Equality Statement	Status
Equality analysis is complete and a positive impact has been identified	
Equality analysis is planned and a positive impact is anticipated	
Equality analysis is complete and neutral impact has been identified	
Equality analysis is planned and a neutral impact is anticipated	
Equality analysis is complete and a negative impact has been identified	
Equality analysis is planned and a negative impact is anticipated	
Equality analysis is complete and both positive and negative impacts have been	
identified	
Equality analysis is planned and both positive and negative impacts are	✓
anticipated	
The saving is from staffing changes and therefore equality implications will be	✓
considered as part of the Workforce Planning Project	
No Equality Analysis Required	

#### Additional Comment:

The review programme covers a wide range of services commissioned and each individual review will include an Equality Analysis. Because of the range of reviews, both positive and negative impacts could be anticipated, but it is impossible to understand what these will be at this point, because changes as yet are unknown. It will be identified through the individual review programmes whether further consultation will be required linked to Equality Analysis, to help understand the impact of the proposed changes.

The reductions in costs linked to staffing changes will be considered as part of the Workforce Planning Project.

#### Proposals for Reductions 2014/2015 and 2015/2016 including position in respect of Equality Analysis

#### 1.3 ICT rationalisation and income opportunities (Saving - £0.250m in 2014/15 and £0.750m in 2015/16)

The ICT Unit will continue consolidating applications into a smaller number of core systems, reducing external spend on application support and improve data quality and the availability of information. In addition, all contracts will continue to be reviewed and renegotiated delivering further reductions in cost.

Whilst reducing external costs the ICT Unit will be looking at increasing income through the sharing of ICT services and resources.

#### **Equality Analysis**

Equality Statement	Status
Equality analysis is complete and a positive impact has been identified	
Equality analysis is planned and a positive impact is anticipated	
Equality analysis is complete and neutral impact has been identified	
Equality analysis is planned and a neutral impact is anticipated	
Equality analysis is complete and a negative impact has been identified	
Equality analysis is planned and a negative impact is anticipated	
Equality analysis is complete and both positive and negative impacts have been identified	
Equality analysis is planned and both positive and negative impacts are anticipated	
The saving is from staffing changes and therefore equality implications will be	
considered as part of the Workforce Planning Project	
No Equality Analysis Required	✓
Additional Comment:	•

It is considered that no equality analysis is required since this efficiency will be achieved through rationalisation of systems and better contract management which will not have an impact on service provision or on internal employees.

## Proposals for Reductions 2014/2015 and 2015/2016 including position in respect of Equality Analysis

## 1.4 Various Corporate Allocations (Saving - £9.200m in 2014/15 and £1.570m 2015/2016)

A review of all central resources and reserves has been undertaken which has identified capacity to release some corporate contingencies, primarily in respect of the waste strategic solution. The proposals also take into account additional income on a prudent basis in respect of council tax collection and the New Homes Bonus grant allocation.

In recent years opportunities to capitalise revenue expenditure in respect of highways and building maintenance costs have been maximised and it is proposed to continue with this approach going forward.

#### **Equality Analysis**

necessary.

Equality Statement	Status
Equality analysis is complete and a positive impact has been identified	
Equality analysis is planned and a positive impact is anticipated	
Equality analysis is complete and neutral impact has been identified	
Equality analysis is planned and a neutral impact is anticipated	
Equality analysis is complete and a negative impact has been identified	
Equality analysis is planned and a negative impact is anticipated	
Equality analysis is complete and both positive and negative impacts have been identified	
Equality analysis is planned and both positive and negative impacts are anticipated	
The saving is from staffing changes and therefore equality implications will be considered as part of the Workforce Planning Project	
No Equality Analysis Required	<b>√</b>
Additional Comment:	
This efficiency has no service or internal impact and as such no equality analysis is	s deemed

## Proposals for Reductions 2014/2015 and 2015/2016 including position in respect of Equality Analysis

## 1.5 Release of Revenue Contribution to Capital Outlay (RCCO) - (£2.000m in 2014/15)

Previous budgets have included provision for a revenue contribution to help support the capital programme. In light of the financial position facing the council it is proposed that this provision be removed from the budget.

#### **Equality Analysis**

Equality Statement	Status
Equality analysis is complete and a positive impact has been identified	
Equality analysis is planned and a positive impact is anticipated	
Equality analysis is complete and neutral impact has been identified	
Equality analysis is planned and a neutral impact is anticipated	
Equality analysis is complete and a negative impact has been identified	
Equality analysis is planned and a negative impact is anticipated	
Equality analysis is complete and both positive and negative impacts have been	
identified	
Equality analysis is planned and both positive and negative impacts are	
anticipated	
The saving is from staffing changes and therefore equality implications will be	
considered as part of the Workforce Planning Project	
No Equality Analysis Required	✓
Additional Comment:	
This efficiency has no service or internal impact and as such no equality analysis i	s deemed
necessary.	

## Proposals for Reductions 2014/2015 and 2015/16 including position in respect of Equality Analysis

#### 1.6 SWITCH Budget Repatriated (Saving - £3.200m in 2014/15)

Following the successful implementation of the severance scheme over the last two financial years and the previously agreed cessation of the SWITCH programme, the balance of the SWITCH budget can be released to support the 2014/2015 budget position.

#### **Equality Analysis**

Equality Statement	Status
Equality analysis is complete and a positive impact has been identified	
Equality analysis is planned and a positive impact is anticipated	
Equality analysis is complete and neutral impact has been identified	
Equality analysis is planned and a neutral impact is anticipated	
Equality analysis is complete and a negative impact has been identified	
Equality analysis is planned and a negative impact is anticipated	
Equality analysis is complete and both positive and negative impacts have been identified	
Equality analysis is planned and both positive and negative impacts are anticipated	
The saving is from staffing changes and therefore equality implications will be considered as part of the Workforce Planning Project	<b>√</b>
No Equality Analysis Required Additional Comment:	
Any staffing implications as a result of the cessation of SWITCH will be dealt with the Workforce Planning Project with consultation undertaken as necessary.	nrough

### Proposals for Reductions 2014/2015 and 2015/16 including position in respect of Equality Analysis

### 1.7 Maximisation of Income: (£1.100m in 2014/15 and £0.400m in 2015/16)

As a result of the Airport refinancing arrangements agreed last year, the council is to receive interest on long term loan notes issued for a period of 20 years subject to performance of the Airport. It is proposed the annual income receivable be brought into account in the budget from 2014/2015.

In addition, the City's Port has improved both turnover and trading profitability over recent years. Capital investment in the Port has provided the necessary infrastructure to allow increased tonnages and new cargos to be handled. Given this positive trend it is proposed the Port be set increased profit targets for 2014/2015 and 2015/2016 financial years.

Finally two reviews are being undertaken with a view to raising additional revenue from fees and charges (where appropriate) and advertising including outdoor advertising.

#### **Equality Analysis**

Equality Statement	Status
Equality analysis is complete and a positive impact has been identified	
Equality analysis is planned and a positive impact is anticipated	
Equality analysis is complete and neutral impact has been identified	
Equality analysis is planned and a neutral impact is anticipated	
Equality analysis is complete and a negative impact has been identified	
Equality analysis is planned and a negative impact is anticipated	
Equality analysis is complete and both positive and negative impacts have been identified	
Equality analysis is planned and both positive and negative impacts are anticipated	
The saving is from staffing changes and therefore equality implications will be considered as part of the Workforce Planning Project	
No Equality Analysis Required	<b>√</b>
Additional Comments	•

Additional Comment:

The income generated through this proposal is achieved via a re-financing arrangement and commercial business opportunities as opposed to residents of the city. As such there is no Equality Analysis deemed necessary.

## Proposals for Reductions 2014/2015 and 2015/2016 including position in respect of Equality Analysis

#### 1.8 Procurement Saving - £0.200m in 2014/15 and £0.200m in 2015/16)

In addition to all Directorates reviewing their third party spend and securing savings from other projects and reviews, a review of all corporate contracts is being undertaken with a view to reducing prices further.

#### **Equality Analysis**

Equality Statement	Status
Equality analysis is complete and a positive impact has been identified	
Equality analysis is planned and a positive impact is anticipated	
Equality analysis is complete and neutral impact has been identified	
Equality analysis is planned and a neutral impact is anticipated	✓
Equality analysis is complete and a negative impact has been identified	
Equality analysis is planned and a negative impact is anticipated	
Equality analysis is complete and both positive and negative impacts have been	
identified	
Equality analysis is planned and both positive and negative impacts are	
anticipated	
The saving is from staffing changes and therefore equality implications will be	
considered as part of the Workforce Planning Project	
No Equality Analysis Required	<b>✓</b>

**Additional Comment:** 

The savings generated through this proposal is achieved via reviewing third party corporate spend and establishing new contracts. An Equality Risk Assessment will be undertaken for new procurement activity at the preparation stage to determine the relevance of equality to the contract. If necessary, Equality Analysis will be completed to ensure no negative impact.

### Proposals for Reductions 2014/2015 and 2015/2016 including position in respect of Equality Analysis

## 1.9 CSN programme (Saving - £0.400m in 2014/15 and £0.050m in 2015/16)

With virtually all service areas now migrated to the Customer Service Network the focus has shifted to deepening the customer offering to enable decision making at the earliest point in the interaction and automating services via the web. This will enable costs to be reduced whilst maintaining and improving services.

#### **Equality Analysis**

Equality Statement	Status
Equality analysis is complete and a positive impact has been identified	
Equality analysis is planned and a positive impact is anticipated	
Equality analysis is complete and neutral impact has been identified	
Equality analysis is planned and a neutral impact is anticipated	
Equality analysis is complete and a negative impact has been identified	
Equality analysis is planned and a negative impact is anticipated	
Equality analysis is complete and both positive and negative impacts have been	
identified	
Equality analysis is planned and both positive and negative impacts are	
anticipated	
The saving is from staffing changes and therefore equality implications will be	<b>√</b>
considered as part of the Workforce Planning Project	
No Equality Analysis Required	
Additional Community	-

#### Additional Comment:

The majority of the savings will arise through staffing changes which will be taken into account in the Workforce Planning Project.

Any minor savings from the wider CSN work are linked to the Customer Access Strategy, which recognises the importance of retaining choice for customers who cannot or do not want to use a particular method of contacting the Council to avoid disadvantage. Actions have been identified to help those who cannot or do not have access to the internet.

- 2. Place and Economy (Saving £8.858m 2014/2015 and £2.823m 2015/2016)
- 2.1 Smarter Working review of premises and Repairs and Renewals (Saving £0.702m in 2014/15 and £0.100m in 2015/16)

This saving is a continuation of the Smarter Working project which has already delivered significant savings in premises costs through the planned closure of administrative buildings. The review is now focussing on delivering savings in operational buildings through collaborative working and co-location. Reductions to the Repairs and Renewals budget will be delivered by prioritisation. Optimising council properties will minimise the rates liability.

## **Equality Analysis**

Equality Statement	Status
Equality analysis is complete and a positive impact has been identified	
Equality analysis is planned and a positive impact is anticipated	
Equality analysis is complete and neutral impact has been identified	
Equality analysis is planned and a neutral impact is anticipated	<b>√</b>
Equality analysis is complete and a negative impact has been identified	
Equality analysis is planned and a negative impact is anticipated	
Equality analysis is complete and both positive and negative impacts have been identified	
Equality analysis is planned and both positive and negative impacts are anticipated	
The saving is from staffing changes and therefore equality implications will be considered as part of the Workforce Planning Project	
No Equality Analysis Required	✓
A 1.122 1.0	

Additional Comment:

Savings related to the above fall into 2 categories:

1. A reduction in the repairs and renewals budget by taking a more focussed approach to prioritisation of work.

The reduction in the Repairs and Renewals budget will not have any impact on service delivery or on council employees and therefore an Equality Analysis is not required.

2. Rationalisation of the properties that the Council owns and operates services from.

The options for rationalisation of properties over the next 2 years is still being developed. Equality Analysis will be undertaken as part of the evaluation of properties to be considered for disposal. The analysis will identify the services delivered from buildings being considered for disposal in order to understand the potential impact on service users and employees. Actions to mitigate any potential "negative" impacts on service users and employees will be implemented as far as possible to ensure an overall neutral impact.

# 2.2 Land and Property - Review of operational costs and income generation (Saving - £0.703m in 2014/15 and £0.385m in 2015/16)

A number of initiatives have been identified to increase income, including from Cash in Transit, Control Room and through rent reviews of the council's property portfolio, and through reducing costs, including in relation to Design Services where greater flexibility will be built into service provision.

### **Equality Analysis**

Equality Statement	Status
Equality analysis is complete and a positive impact has been identified	
Equality analysis is planned and a positive impact is anticipated	
Equality analysis is complete and neutral impact has been identified	✓
Equality analysis is planned and a neutral impact is anticipated	
Equality analysis is complete and a negative impact has been identified	
Equality analysis is planned and a negative impact is anticipated	
Equality analysis is complete and both positive and negative impacts have been identified	
Equality analysis is planned and both positive and negative impacts are anticipated	
The saving is from staffing changes and therefore equality implications will be considered as part of the Workforce Planning Project	<b>-</b>
No Equality Analysis Required	✓

Additional Comment:

A significant element of the above savings relates to staffing changes which will be considered as part of the Workforce Planning Project.

Rent and lease reviews for council properties will be completed where the tenant's rental \ lease period is due for review. This relates to ensuring business properties are being rented at an appropriate market value. The proposal has been subjected to an Equality Analysis which has indicated a neutral impact in relation to the protected characteristics.

The completed EA in respect of this proposal can be found at

 $\frac{http://www.sunderland.gov.uk/committees/cmis5/Meetings/tabid/73/ctl/ViewMeetingPublic/mid/410/Meeting/8010/Committee/1636/Default.aspx}{}$ 

Proposals are also in place to increase the income generated by the Cash in Transit and Alarms Monitoring functions by providing an opportunity for more public and private sector customers to benefit from the service that the Council can provide. As these will not impact on the public or Council employees an Equalities Assessment is not required.

# 2.3 Economic Development Grants Review (Saving - £0.250m in 2014/15)

A reduction in the Economic Development grant budget will be delivered through the reprioritisation of external grants provided by the Team, focussing on those grants where clear outcomes are demonstrable.

# **Equality Analysis**

Equality Statement	Status
Equality analysis is complete and a positive impact has been identified	
Equality analysis is planned and a positive impact is anticipated	
Equality analysis is complete and neutral impact has been identified	<b>✓</b>
Equality analysis is planned and a neutral impact is anticipated	
Equality analysis is complete and a negative impact has been identified	
Equality analysis is planned and a negative impact is anticipated	
Equality analysis is complete and both positive and negative impacts have been	
identified	
Equality analysis is planned and both positive and negative impacts are anticipated	
The saving is from staffing changes and therefore equality implications will be	
considered as part of the Workforce Planning Project	
No Equality Analysis Required	
A Life Life Control of the Control o	

### Additional Comment:

The proposed change in the Financial Assistance policy has had an Equality Analysis and does not have an impact on any protected characteristic as the Financial Incentives Scheme will still be open to any of the above characteristics as long as their proposal satisfies the generic criteria

The completed EA in respect of this proposal can be found at

 $\underline{http://www.sunderland.gov.uk/committees/cmis5/Meetings/tabid/73/ctl/ViewMeetingPublic/mid/410/Meeting/8010/Committee/1636/Default.aspx}$ 

# 2.4 Review of Citywide Services (Saving - £1.519m in 2014/15 and £0.789m in 2015/16)

- Review of operational arrangements for Waste Collection (£0.863m in 2014/2015 and £0.189m in 2015/2016): Having committed to retain weekly refuse collections through to 2016/2017, this proposal has identified cost reductions through the implementation of a 4-day working week to coincide with the opening of the new waste transfer station at Jack Crawford House.
- Transport and Fleet review (£0.600m in 2014/2015 and £0.600m in 2015/2016): The on-going Transport and Fleet review, will further rationalise and reduce the scale of the council's fleet, ensure better utilisation based on new management and monitoring systems and ensure more efficient hire and maintenance arrangements.
- Review of operational arrangements for Regulatory Services saving of £0.056m (2014/15): Review to include the Registrar and Coroner services

# **Equality Analysis**

Equality Statement	Status
Equality analysis is complete and a positive impact has been identified	
Equality analysis is planned and a positive impact is anticipated	
Equality analysis is complete and neutral impact has been identified	✓
Equality analysis is planned and a neutral impact is anticipated	
Equality analysis is complete and a negative impact has been identified	
Equality analysis is planned and a negative impact is anticipated	✓
Equality analysis is complete and both positive and negative impacts have been identified	
Equality analysis is planned and both positive and negative impacts are anticipated	
The saving is from staffing changes and therefore equality implications will be considered as part of the Workforce Planning Project	<b>√</b>
No Equality Analysis Required	✓

# Proposals for Reductions 2014/2015 and 2015/2016 including position in respect of Equality Analysis

Review of Operational Arrangements for Waste Collection - An Equality Analysis has been completed in relation to the implementation of a 4 day working week. A neutral impact was identified. Although a majority of households will have their existing day of refuse collections changed, the level of service will remain the same in terms of refuse being collected on a weekly basis.

The completed EA in respect of this proposal can be found at

 $\underline{http://www.sunderland.gov.uk/committees/cmis5/Meetings/tabid/73/ctl/ViewMeetingPublic/mid/410/Meeting/8010/Committee/1636/Default.aspx}$ 

The Transport and Fleet Review proposes a continuation of the rationalisation of the number of vehicles the Council operates, by ensuring that excess vehicle capacity is eradicated. Equality Analysis has taken place in relation to this and indicates a neutral equality impact. Discussions with Executive directors identified significant cross over with the Personalisation agenda which has resulted in those budgets relating to Personal care being retained in the appropriate directorate to ensure that personal transport remains part of the move towards personalisation. Where directorates come up with specific proposals which could impact on service users or staff, these will be subject to a further Equality Analysis at the appropriate time. The completed EA in respect of this proposal can be found at

 $\underline{http://www.sunderland.gov.uk/committees/cmis5/Meetings/tabid/73/ctl/ViewMeetingPublic/mid/410/Meeting/8010/Committee/1636/Default.aspx}$ 

A proposal to procure services around Household Waste Re-Cycling has been Equality Analysed and has revealed a neutral impact. The contract with any external provider will ensure that the same levels of service currently offered by the Council will continue into the future. The completed EA in respect of this proposal can be found at

 $\underline{http://www.sunderland.gov.uk/committees/cmis5/Meetings/tabid/73/ctl/ViewMeetingPublic/mid/410/Meeting/8010/Committee/1636/Default.aspx}$ 

Registration Fees linked to births, deaths and marriages have been Equality Analysed and although any cost increases will impact on everyone who uses the service, it has been deemed that there is a neutral impact as it does not have a disproportionate impact on any of the protected characteristic groups.

The completed EA in respect of this proposal can be found at

 $\underline{http://www.sunderland.gov.uk/committees/cmis5/Meetings/tabid/73/ctl/ViewMeetingPublic/mid/410/Meeting/8010/Committee/1636/Default.aspx$ 

An element of the above savings relate to staffing changes which will be considered as part of the Workforce Planning Project.

Potential savings to be generated through reduced waste disposal costs will be delivered through a marketing campaign to encourage a greater focus on maximising the amount of waste put in recycling bins by residents, therefore no Equality Analysis is required for this initiative.

Savings will also be generated through capitalised financing arrangements for wheelie bins therefore there will be no impact of this proposal on the public. Similarly a saving will be delivered through the rationalisation of waste transfer arrangements arising out of the SITA PFI contract which purely involve the contractors back office arrangements and therefore have no impact on the public. The lack of any impact on the public negates the need for an Equality Assessment to be undertaken.

The Government is proposing to bring in a statutory requirement to be administered by the Council regarding the need for all deaths to be independently reviewed. The requirement will mean that the Council would have to appoint a Medical Examiner on a cost neutral basis which would therefore require the levying of a fee on those people registering a death. The Medical Examiner will carry out a review on all "normal" deaths which would not be undertaken by the Coroner. This service will remove the need for the Council to procure the services of a Medical Referee once introduced. It is proposed that Equality Analysis will be undertaken once the timescale and application criteria has been clarified by the Government.

# 2.5 Car Parking – review of operational costs and income (Saving - £0.336m in 2014/15 and £0.433m in 2015/16)

Delivery of the new Parking Strategy will achieve savings through the implementation of a Local Parking Permit Scheme in the City Centre to improve parking utilisation and support local businesses, introducing seafront and on-street charges, taking advantage of commercial opportunities to generate new income streams, improving enforcement arrangements and reviewing parking charges.

### **Equality Analysis**

Equality Statement	Status
Equality analysis is complete and a positive impact has been identified	<b>✓</b>
Equality analysis is planned and a positive impact is anticipated	✓
Equality analysis is complete and neutral impact has been identified	
Equality analysis is planned and a neutral impact is anticipated	
Equality analysis is complete and a negative impact has been identified	
Equality analysis is planned and a negative impact is anticipated	
Equality analysis is complete and both positive and negative impacts have been	
identified	
Equality analysis is planned and both positive and negative impacts are anticipated	
The saving is from staffing changes and therefore equality implications will be	
considered as part of the Workforce Planning Project	
No Equality Analysis Required	

#### Additional Comment:

The Parking Strategy 2014 to 2020 identifies the approach that the Council will take to parking provision and management during the course of the next 12 years. It identifies guiding principles and policies that inform the approach to parking management arising from the changing need brought about by the City's economic development and regeneration plans. An Equality Analysis which evaluates the draft Parking Strategy as regards its potential impact on future parking provision and management in the City has been undertaken and has identified the following positive impacts:

- 3. All age groups will benefit from delivery of priorities that support improvements in road safety arising from effective enforcement activity.
- **4.** Disabled persons are likely to benefit from effective enforcement that reduces obstructions caused by parked vehicles to pavements.

The completed EA in respect of this proposal can be found at <a href="http://www.sunderland.gov.uk/committees/cmis5/Meetings/tabid/73/ctl/ViewMeetingPublic/mid/410/Meeting/8010/Committee/1636/Default.aspx">http://www.sunderland.gov.uk/committees/cmis5/Meetings/tabid/73/ctl/ViewMeetingPublic/mid/410/Meeting/8010/Committee/1636/Default.aspx</a>

Further more specific Equality Analysis will be undertaken where necessary as options for implementation are firmed up.

# 2.6 Bereavement Services – review of operational costs and income (Saving - £0.105m in 2014/15 and £0.150m in 2015/16)

Following the review last year to simplify burial charges, further savings will be delivered through an increase in charges for burial and cremation.

### **Equality Analysis**

Equality Statement	Status
Equality analysis is complete and a positive impact has been identified	
Equality analysis is planned and a positive impact is anticipated	
Equality analysis is complete and neutral impact has been identified	<b>√</b>
Equality analysis is planned and a neutral impact is anticipated	
Equality analysis is complete and a negative impact has been identified	
Equality analysis is planned and a negative impact is anticipated	
Equality analysis is complete and both positive and negative impacts have been identified	
Equality analysis is planned and both positive and negative impacts are anticipated	
The saving is from staffing changes and therefore equality implications will be	
considered as part of the Workforce Planning Project	
No Equality Analysis Required	

#### Additional Comment:

Bereavement Fees have been Equality Analysed and although any cost increases will impact on everyone who uses the service, it has been deemed that there is a neutral impact as it does not have a disproportionate impact on any of the protected characteristic groups. Bereavement Services will continue to provide for Contract Funerals, with dedicated times established daily in the cremation and burial diaries to accommodate such requests. In order to alleviate the financial pressures of funerals, the Dignity group currently hold the Contract Funeral contract, and DWP will continue to make provision in the form of a bereavement payment to families who are deemed to be in hardship and qualify for the allowance.

The completed EA in respect of this proposal can be found at

http://www.sunderland.gov.uk/committees/cmis5/Meetings/tabid/73/ctl/ViewMeetingPublic/mid/410/Meeting/8010/Committee/1636/Default.aspx

# 2.7 Review of Highways and Network Management including maintenance (Saving - £1.431m in 2014/15 and £0.200m in 2015/16)

A reduction in the Highways maintenance budget will be achieved through the prioritisation of the budget, multi-skilling of highways inspectors to carry out on-the-spot repairs. In addition through a review of operations to more flexibly meet the design requirements of revenue and capital schemes, by maximising income earning opportunities and focussing on statutory functions.

# **Equality Analysis**

Equality Statement	Status
Equality analysis is complete and a positive impact has been identified	
Equality analysis is planned and a positive impact is anticipated	
Equality analysis is complete and neutral impact has been identified	
Equality analysis is planned and a neutral impact is anticipated	
Equality analysis is complete and a negative impact has been identified	
Equality analysis is planned and a negative impact is anticipated	
Equality analysis is complete and both positive and negative impacts have been	
identified	
Equality analysis is planned and both positive and negative impacts are	
anticipated	
The saving is from staffing changes and therefore equality implications will be	<b>✓</b>
considered as part of the Workforce Planning Project	
No Equality Analysis Required	<b>✓</b>

#### Additional Comment:

Savings related to the above fall into 2 categories:

1. A reduction in the highways maintenance budget by taking a more focussed approach to the prioritisation of work.

The reduction in the highways maintenance budget will not have any impact on service delivery or on council employees and therefore an Equality Analysis is not required.

2. A significant element of the above savings relate to staffing changes which will be considered as part of the Workforce Planning Project.

# 2.8 Review of Pest Control Charges (Saving - £0.051m in 2014/15 and £0.050m in 2015/16)

It is proposed that pest control charges be introduced (excluding a charge for rat control) in line with other local authorities.

# **Equality Analysis**

Equality Statement	Status
Equality analysis is complete and a positive impact has been identified	
Equality analysis is planned and a positive impact is anticipated	
Equality analysis is complete and neutral impact has been identified	✓
Equality analysis is planned and a neutral impact is anticipated	
Equality analysis is complete and a negative impact has been identified	
Equality analysis is planned and a negative impact is anticipated	
Equality analysis is complete and both positive and negative impacts have been identified	
Equality analysis is planned and both positive and negative impacts are anticipated	
The saving is from staffing changes and therefore equality implications will be	
considered as part of the Workforce Planning Project	
No Equality Analysis Required	

#### Additional Comment:

The proposal to levy a charge for the treatment of all pests except rats has been Equality Analysed and although any cost increases will impact on everyone who uses the service, it has been deemed that there is a neutral impact as it does not have a disproportionate impact on any of the protected characteristic groups.

The completed EA in respect of this proposal can be found at

 $\underline{http://www.sunderland.gov.uk/committees/cmis5/Meetings/tabid/73/ctl/ViewMeetingPublic/mid/410/Meeting/8010/Committee/1636/Default.aspx$ 

# 2.9 Review of operational arrangements for Responsive Local Services (Saving - £0.761m in 2014/15 and £0.216m in 2015/16)

A reduction in the responsive local services operational budget can be achieved through focussing on rationalising and re-engineering operational supervision. Taking into account opportunities arising from workforce planning measures, the review will enable Area Response Manager and Officer arrangements to be maintained, the assimilation of existing fixed term and apprentice staff into the service and the creation of a further 30 new apprentice positions.

# **Equality Analysis**

Equality Statement	Status
Equality analysis is complete and a positive impact has been identified	
Equality analysis is planned and a positive impact is anticipated	
Equality analysis is complete and neutral impact has been identified	
Equality analysis is planned and a neutral impact is anticipated	
Equality analysis is complete and a negative impact has been identified	
Equality analysis is planned and a negative impact is anticipated	
Equality analysis is complete and both positive and negative impacts have been	
identified	
Equality analysis is planned and both positive and negative impacts are	
anticipated	
The saving is from staffing changes and therefore equality implications will be	✓
considered as part of the Workforce Planning Project	
No Equality Analysis Required	
Additional Comment:	
The above savings relates to staffing changes which will be considered as part of t	he
Workforce Planning Project.	

# 2.10 Energy - Invest to Save Initiatives (Saving - £0.500m in 2015/16)

Officers are working alongside the council's PFI contractor to develop opportunities to reduce the cost of energy, primarily in relation to Street Lighting and premises-related energy. Capital investment, to take account of improvements in technology, will be considered on an invest to save basis.

# **Equality Analysis**

Equality Statement	Status
Equality analysis is complete and a positive impact has been identified	
Equality analysis is planned and a positive impact is anticipated	
Equality analysis is complete and neutral impact has been identified	
Equality analysis is planned and a neutral impact is anticipated	✓
Equality analysis is complete and a negative impact has been identified	
Equality analysis is planned and a negative impact is anticipated	
Equality analysis is complete and both positive and negative impacts have been identified	
Equality analysis is planned and both positive and negative impacts are anticipated	
The saving is from staffing changes and therefore equality implications will be considered as part of the Workforce Planning Project	
No Equality Analysis Required	
Additional Commonts	

#### Additional Comment:

Options are currently being explored in relation to opportunities to reduce street lighting energy costs. Initial consideration has been given to the likely impact of the emerging options and it is felt that savings can be made without having an impact on the public. Equality Analysis will be undertaken in the near future once the range of options for further investigation has been agreed.

# 2.11 People Based Commissioning Reviews (Public Health) (Saving - £3.000m in 2014/15)

This reduction in budget reflects the development of the council's approach, locally, to move away from commissioning separate, unconnected services to supporting the delivery of an integrated wellness model. Services influenced through this approach include NHS health-checks, adult obesity programmes, substance misuse, infection control and public health strategic resources.

**Equality Analysis** 

Equality Statement	Status
Equality analysis is complete and a positive impact has been identified	
Equality analysis is planned and a positive impact is anticipated	
Equality analysis is complete and neutral impact has been identified	
Equality analysis is planned and a neutral impact is anticipated	
Equality analysis is complete and a negative impact has been identified	
Equality analysis is planned and a negative impact is anticipated	
Equality analysis is complete and both positive and negative impacts have been identified	
Equality analysis is planned and both positive and negative impacts are anticipated	<b>√</b>
The saving is from staffing changes and therefore equality implications will be considered as part of the Workforce Planning Project	
No Equality Analysis Required	

#### Additional Comment:

This work area comprises a broad reaching range of reviews spanning a number of areas of provision. Once complete these will require accompanying Equality Analysis for each area. Equality Analyses are currently being mapped as an integral part of the commissioning process.

To date, extensive consultation on the areas that will affect the public has been carried out via commissioned public engagement work as well as events such as the Integrated Wellness session at the Stadium of Light in November and will be further supplemented by work in the coming weeks (please see below). In addition engagement with IAGs is currently underway and proposals have been discussed at the Disability IAG and LGBT Equality Forum to date.

Overall, it is anticipated that the changes to delivery will enable more holistic, effective and responsive services for Sunderland residents. Therefore, positive impacts for those using Public Health services and universal healthy living opportunities in Sunderland are anticipated via this work stream.

However, it has been identified via review work that some directly provided services – for example in relation to obesity and weight management – have not been effective on the scale required to improve Public Health. Therefore, where any of these services will come to an end as a result of these reviews, a negative impact may be perceived/experienced by some residents.

Models for revised service provision and approaches to healthy living opportunities are currently in development and further consultation is now being undertaken. This aims to build on earlier work which used active engagement of the public across Sunderland to establish the principles that should be incorporated into improved models of provision. It will target members of the same communities that took part in earlier work to enable testing of the potential design of the service and receive further input to it.

This work is currently being advertised via Buy Sunderland First and aims to be completed at the end of March.

- 3. People (Saving £6.699m 2014/2015 and £9.934m 2015/2016)
- 3.1 Full Year Impact of previous year's decisions (Saving £1.744m in 2014/15 and £0.100m in 2015/16)

This is the full year impact of previous year's agreed savings decisions, all of which have been implemented in the current financial year in respect of Children Looked after Strategy, Review of structures, YOS, Services to Schools and School Improvement service.

**Equality Analysis** 

Status
<b>√</b> (1, ,4)
<b>√</b> (2,3,)
<b>√</b> (5,6)
<b>√</b> (7)

#### Additional Comment:

(1) Children Looked after Strategy (CLAS) - Analysis completed to assess why there has been an increase of LAC. Findings are being used to support service decisions to support the reductions of LAC. From current usage a decision was made to close a children's home particularly in light of range of alternatives including out of authority placements and support for children leaving care. However, it is recognised that future demand may lead to a further review of this strategy.

The completed EA in respect of this proposal can be found at <a href="http://www.sunderland.gov.uk/committees/cmis5/Meetings/tabid/73/ctl/ViewMeetingPublic/mid/410/Meeting/8010/Committee/1636/Default.aspx">http://www.sunderland.gov.uk/committees/cmis5/Meetings/tabid/73/ctl/ViewMeetingPublic/mid/410/Meeting/8010/Committee/1636/Default.aspx</a>

- (2) Children's Safeguarding Reviews of services are underway to access the impact of services and consider changes to improve success rates. Equality considerations will be part of the review.
- (3) Review of Safeguarding Service Children's' Safeguarding A more targeted approach to pooling resources will avoid duplication, improve the service offer and ultimately improve outcomes. An equality analysis will be completed in order to verify the impacts and outcomes.
- (4)YOS: The Legal Aid Sentencing and Punishment of Offenders Act has introduced changes that will keep young offenders out of the Criminal Justice System. Consequently the YOS has reduced its resources in order to reflect the principles of the Act.

The completed EA in respect of this proposal can be found at

http://www.sunderland.gov.uk/committees/cmis5/Meetings/tabid/73/ctl/ViewMeetingPublic/mid/410/Meeting/8010/Committee/1636/Default.aspx

#### Services to schools

(5) Admissions - No negative impact anticipated because although there will be encouragement to use electronic means, the council will retain paper copies for those who request them, in line with statutory duties

The completed EA in respect of this proposal can be found at

http://www.sunderland.gov.uk/committees/cmis5/Meetings/tabid/73/ctl/ViewMeetingPublic/mid/410/Meeting/8010/Committee/1636/Default.aspx

(6) School Improvement service -No impact on statutory provision. A similar service will be delivered to schools and schools will have the discretion over what they will allocate their budgets to. No immediate impacts are anticipated however there could be potential impacts in the longer term, if schools decide to opt out. Equality Analysis has been completed. Overall there should be no major impact because resources remain available to all schools. The completed EA in respect of this proposal can be found at <a href="http://www.sunderland.gov.uk/committees/cmis5/Meetings/tabid/73/ctl/ViewMeetingPublic/mid/410/Meeting/8010/Committee/1636/Default.aspx">http://www.sunderland.gov.uk/committees/cmis5/Meetings/tabid/73/ctl/ViewMeetingPublic/mid/410/Meeting/8010/Committee/1636/Default.aspx</a>

(7)Healthy schools-There should be no major impact on schools as they still have access to resources and there is a requirement for health lifestyles within Ofsted. In special schools there is an increase of resources creating some positive impact. There should not be a negative impact unless schools decide not to focus health issues however it is very unlikely. An equality analysis will be completed in order to verify the impacts and outcomes.

# 3.2 Reconfiguration of Family Home Care and Community Support Services (Saving - £0.100m in 2014/15 and £0.035m in 2015/16)

Reconfiguration of staffing arrangements for some support services (e.g. Family Home Care and Community Support Services) provided to children and young people.

# **Equality Analysis**

Equality Statement	Status
Equality analysis is complete and a positive impact has been identified	
Equality analysis is planned and a positive impact is anticipated	
Equality analysis is complete and neutral impact has been identified	
Equality analysis is planned and a neutral impact is anticipated	
Equality analysis is complete and a negative impact has been identified	
Equality analysis is planned and a negative impact is anticipated	
Equality analysis is complete and both positive and negative impacts have been identified	
Equality analysis is planned and both positive and negative impacts are anticipated	
The saving is from staffing changes and therefore equality implications will be considered as part of the Workforce Planning Project	<b>√</b>
No Equality Analysis Required	
Additional Comment:	
Reduction of staff any potential impact on service delivery will be potentially mitigate through use of volunteers, particularly related to transport	ed

# 3.3 Review of Commissioning Arrangements (Saving - £0.827m in 2014/15 and £1.265m in 2015/16)

A review of commissioning arrangements will lead to reductions in the following areas;

- The removal of subsidy at the Castleview Centre, review of partner contributions Sunderland Safeguarding Children's Board, and review of Housing related support.
- A Review of Home to School Transport is underway including how statutory transport is provided. This will require appropriate consultation and will include a review of commissioning arrangements, a review of eligibility criteria and an offer to parents of personalised budgets where appropriate.
- Alternative delivery models for internally delivered services are being considered including XL and Mobile Youth Provision. This will include working with partners to determine how the desired outcomes from delivery can be met. In line with all other commissioned services, commissioned contracts will be reviewed to reduce costs by approximately 30% when these are due for renewal in April 2015.

# **Equality Analysis**

Equality Statement	Status
Equality analysis is complete and a positive impact has been identified	√ (7)
Equality analysis is planned and a positive impact is anticipated	
Equality analysis is complete and neutral impact has been identified	<b>√</b> (4)
Equality analysis is planned and a neutral impact is anticipated	✓
	(2, 3, 6)
Equality analysis is complete and a negative impact has been identified	
Equality analysis is planned and a negative impact is anticipated	<b>√</b> (1)
Equality analysis is complete and both positive and negative impacts have been identified	
Equality analysis is planned and both positive and negative impacts are anticipated	√ (5) & (5a)
The saving is from staffing changes and therefore equality implications	
will be considered as part of the Workforce Planning Project	
No Equality Analysis Required	

### Additional Comment:

- (1) Potentially less community access to Castleview Centre however restrictions were already in place relating to issues in relation to safeguarding. Options for increasing access will be considered with the school e.g. ensuring the school have the opportunity to tender for future services for young people. An equality analysis will be completed in order to verify the impacts and outcomes.
- (2) The SSCB is considering new and innovative ways of working over the forth coming year; accessing funding reserves for this financial year. An equality analysis will be completed in order to verify the impacts and outcomes.

- (3) Youth Service: Alternative delivery models for internally delivered services are being considered including XL and Mobile Youth Provision. Looking at the review that was completed for the external provision in 2012/13 will also be taken into consideration. Working closely with partner organisations e.g. public health will maximise outputs and potential outcomes and avoid duplication the work is on-going and an equality analysis will be completed. The existing 2013 equality analysis will be updated to reflect these changes.
- (4) Services for Disabled People: Less money may be available in 2014/15 for the delivery of commissioned services as personal budgets are introduced. The impact of change has been considered as part of the process and by commissioning alternative services the service offer was increased not decreased, therefore a positive impact. Building on the work to date a further review of services for disabled children is about to begin and will take into account internal and external provision.

The completed EA in respect of this proposal can be found at <a href="http://www.sunderland.gov.uk/committees/cmis5/Meetings/tabid/73/ctl/ViewMeetingPublic/mid/410/Meeting/8010/Committee/1636/Default.aspx">http://www.sunderland.gov.uk/committees/cmis5/Meetings/tabid/73/ctl/ViewMeetingPublic/mid/410/Meeting/8010/Committee/1636/Default.aspx</a>

- (5) & (5a) Review of Home to School Transport (Transport (personalisation) and Transport (post 16 changes)), is likely to have a positive impact for some families who may prefer personal travel budgets, however personal budgets may not suit everyone. A highly complex consultation process has been undertaken and work in this area is on-going in preparation for September 2014 and the introduction of personalised budgets.
- (6) Youth Provision: Duke of Edinburgh, XL and mobile provision is currently being reviewed. The Impact of XL provision is well documented in relation to the reduction of ASB with police reported reductions in excess of 30% when XL is operating. It is anticipated that ASB will increase if no alternative provision is put in place. Alternative more cost effective models are being explored. The existing 2013 equality analysis will be updated to reflect these changes.
- (7) Housing Related Support: Whilst the reduction in the funding could impact on the provision in a negative way, the services will be targeted to specific groups, which will have positive impacts for those people who will be using the services.

The completed EA in respect of this proposal can be found at

http://www.sunderland.gov.uk/committees/cmis5/Meetings/tabid/73/ctl/ViewMeetingPublic/mid/410/Meeting/8010/Committee/1636/Default.aspx

# 3.4 Early Years and Childcare

# 3.4.1 Review of support for workforce development and the curriculum and quality assurance process in childcare settings (Saving - £0.439m in 2014/15)

Financial support has been provided to deliver an improved early years workforce provided by childcare settings and child-minders. It is considered appropriate to continue the phased withdrawal of this support. The review will look at other alternative ways of funding and delivering the service to reduce costs such as those relating to qualified teacher support.

# **Equality Analysis**

Equality Statement	Status
Equality analysis is complete and a positive impact has been identified	
Equality analysis is planned and a positive impact is anticipated	
Equality analysis is complete and neutral impact has been identified	
Equality analysis is planned and a neutral impact is anticipated	<b>✓</b>
Equality analysis is complete and a negative impact has been identified	
Equality analysis is planned and a negative impact is anticipated	
Equality analysis is complete and both positive and negative impacts have been identified	
Equality analysis is planned and both positive and negative impacts are anticipated	
The saving is from staffing changes and therefore equality implications will be considered as part of the Workforce Planning Project	
No Equality Analysis Required	
1 A 1 1991 1 1 0 1	

#### **Additional Comment:**

There is potential impact on EYS performance which is currently at national average and Ofsted judgements for childcare settings and child minders maybe affected. A review of the current model is underway to explore alternative delivery models and reduce the risk associated with performance outcomes if the service was eventually removed. An equality analysis will be completed in order to verify the impacts and outcomes.

# 3.4.2 Review of Children's Centre Delivery (Saving - £0.460m in 2014/15 and £0.100m in 2015/16)

A further review if Children's Centres delivery in response to the updated needs analysis and usage will be undertaken. This will involve appropriate consultation with Children Local Area Boards and elected members.

# **Equality Analysis**

Equality Statement				
Equality analysis is complete and a positive impact has been identified				
Equality analysis is planned and a positive impact is anticipated				
Equality analysis is complete and neutral impact has been identified				
Equality analysis is planned and a neutral impact is anticipated				
Equality analysis is complete and a negative impact has been identified				
Equality analysis is planned and a negative impact is anticipated				
Equality analysis is complete and both positive and negative impacts have been	✓			
identified				
Equality analysis is planned and both positive and negative impacts are anticipated				
The saving is from staffing changes and therefore equality implications will be				
considered as part of the Workforce Planning Project				
No Equality Analysis Required				

#### Additional Comment:

A comprehensive review of children's centres has been completed and findings have informed the future commissioning intentions for external services. Building on the work to date a further review is being undertaken which will look at internal service delivery and ways of reducing costs without effecting service outcomes. Strengthening work with partner organisations will continue to avoid duplication of service delivery and maximise service outcomes to provide positive impact. However a change to service delivery may reduce the number of delivery sites and this could have a negative impact for service some users. EA is complete and will be updated during the internal review process.

The completed EA in respect of this proposal can be found at

 $\underline{\text{http://www.sunderland.gov.uk/committees/cmis5/Meetings/tabid/73/ctl/ViewMeetingPublic/mid/410/Meeting/8010/Committee/1636/Default.aspx}$ 

# 3.5 Health and Social Care Integration (Saving - £0.290m in 2014/15 and £3.210m in 2015/16)

Reductions on the net budget can be achieved through integration of services and development of person centred co-ordinated care in localities. This will prevent hospital admissions and readmissions and can also be supported through additional grant funding.

# **Equality Analysis**

Equality Statement	Status
Equality analysis is complete and a positive impact has been identified	
Equality analysis is planned and a positive impact is anticipated	✓
Equality analysis is complete and neutral impact has been identified	
Equality analysis is planned and a neutral impact is anticipated	
Equality analysis is complete and a negative impact has been identified	
Equality analysis is planned and a negative impact is anticipated	
Equality analysis is complete and both positive and negative impacts have been identified	
Equality analysis is planned and both positive and negative impacts are anticipated	
The saving is from staffing changes and therefore equality implications will be considered as part of the Workforce Planning Project	
No Equality Analysis Required	

#### **Additional Comment:**

Integration across health and social care systems is anticipated to improve outcomes for people, in relation to co-ordination of care and meeting individual needs. Work has commenced on the plans for Integration within Sunderland linked to the Government's Better Care Fund. Within the Integration work programme, an Equality Analysis will be undertaken, which will identify any additional impacts.

3.6 Sunderland Cares - Local Authority Trading Company (LATC) - (Saving - £4.153m 2014 to 2018 with £2.594m in 2014/15 and £0.824m in 2015/16)

In-house Care and Support has moved to a LATC from the 1st December 2013. The separation of the Council's provider arm into a LATC will give greater opportunities to consolidate its provider options, enabling flexible solutions and the potential to develop business / generate income through innovative service provision to individual customers and commissioners.

### **Equality Analysis**

Equality Statement	Status
Equality analysis is complete and a positive impact has been identified	
Equality analysis is planned and a positive impact is anticipated	
Equality analysis is complete and neutral impact has been identified	✓
Equality analysis is planned and a neutral impact is anticipated	
Equality analysis is complete and a negative impact has been identified	
Equality analysis is planned and a negative impact is anticipated	
Equality analysis is complete and both positive and negative impacts have been identified	
Equality analysis is planned and both positive and negative impacts are anticipated	
The saving is from staffing changes and therefore equality implications will be considered as part of the Workforce Planning Project	
No Equality Analysis Required	
A delition of Common auto	

Additional Comment:

An Equality Analysis was completed and identified that there were neutral impacts as there are no changes in service provision. Rather the changes relate to how the services are managed and opportunities for the service to grow, which may have positive impacts – these will be assessed within the LATC.

The completed EA in respect of this proposal can be found at

http://www.sunderland.gov.uk/committees/cmis5/Meetings/tabid/73/ctl/ViewMeetingPublic/mid/410/Meeting/8010/Committee/1636/Default.aspx

# 3.7 Further Implementation of Personalisation (Saving - £0.245m in 2014/15 and £1.300m in 2015/16)

The continued implementation of personalisation will allow individuals to have choice and control in respect of the care and support they receive to meet their assessed need and prevent admissions to residential and nursing care.

In 2015/2016 the Government is proposing minimum national eligibility standards. The proposal is to adopt the national criteria.

### **Equality Analysis**

Equality Statement	Status
Equality analysis is complete and a positive impact has been identified	
Equality analysis is planned and a positive impact is anticipated	
Equality analysis is complete and neutral impact has been identified	
Equality analysis is planned and a neutral impact is anticipated	
Equality analysis is complete and a negative impact has been identified	
Equality analysis is planned and a negative impact is anticipated	
Equality analysis is complete and both positive and negative impacts have been identified	
Equality analysis is planned and both positive and negative impacts are anticipated	<b>√</b>
The saving is from staffing changes and therefore equality implications will be considered as part of the Workforce Planning Project	
No Equality Analysis Required	

Additional Comment:

The Equality Analysis is planned linked to the individual work programmes under Personalisation.

It is expected that the continued implementation of increased choice and control will have positive impacts on people.

The introduction of minimum national eligibility could result in negative impacts for some people, if they no longer meet eligibility thresholds; however, there are services and support within communities for people, which can be accessed without needing to meet eligibility. Work is underway with the Voluntary and Community Sector to ensure services and support are in place to meet these needs, using Council funding via grants process.

# 3.8 Sport and Leisure Review (Saving - £2.600m in 2015/16)

Cabinet agreed in October 2013 to explore the establishment of an alternative service delivery model for Sports and Leisure Facilities. Work undertaken concluded that a Joint Venture arrangement between the Council and a partner is the preferred option for the future model to operate and to manage the City's leisure complexes.

Analysis undertaken suggests that, through achieving increases in participation and customer volumes, additional revenues will be delivered to contribute to the position.

# **Equality Analysis**

Equality Statement	Status
Equality analysis is complete and a positive impact has been identified	
Equality analysis is planned and a positive impact is anticipated	
Equality analysis is complete and neutral impact has been identified	✓
Equality analysis is planned and a neutral impact is anticipated	
Equality analysis is complete and a negative impact has been identified	
Equality analysis is planned and a negative impact is anticipated	
Equality analysis is complete and both positive and negative impacts have been identified	
Equality analysis is planned and both positive and negative impacts are anticipated	
The saving is from staffing changes and therefore equality implications will be	
considered as part of the Workforce Planning Project	
No Equality Analysis Required	
considered as part of the Workforce Planning Project	

#### Additional Comment:

The outcome from the October 2013 Cabinet report (and Equality Analysis) was that a Joint Venture was the preferred alternative delivery option. The procurement process has now commenced with bidders being invited to participate in Competitive Dialogue (CD) with the Council. The CD process will build in specific reference to equalities and the Equality Analysis will be revisited as part of the procurement process to ensure that neutral impact continues to be identified

The completed EA in respect of this proposal can be found at

http://www.sunderland.gov.uk/committees/cmis5/Meetings/tabid/73/ctl/ViewMeetingPublic/mid/410/Meeting/8010/Committee/1636/Default.aspx

# 3.9 People Directorate – Review of staffing Structures (Saving - £0.500m in 2015/16)

A review of staffing structures following the amalgamation of Health Housing and Adult Services and Children's Services is to be undertaken in 2014/2015.

# **Equality Analysis**

Equality Statement	Status
Equality analysis is complete and a positive impact has been identified	
Equality analysis is planned and a positive impact is anticipated	
Equality analysis is complete and neutral impact has been identified	
Equality analysis is planned and a neutral impact is anticipated	
Equality analysis is complete and a negative impact has been identified	
Equality analysis is planned and a negative impact is anticipated	
Equality analysis is complete and both positive and negative impacts have been	
identified	
Equality analysis is planned and both positive and negative impacts are	
anticipated	
The saving is from staffing changes and therefore equality implications will be	✓
considered as part of the Workforce Planning Project	
No Equality Analysis Required	
Additional Comment:	
This review links to changes within staffing structures and is therefore part of the W	orkforce
Planning Project	

### 4. Use of One Off Resources

At this stage it is proposed to utilise one off funding of £0.5m of uncommitted SIB balances.

# **Equality and the Budget Proposals**

# 1 Equality in Decision Making

The Equality Act 2010 places a specific duty on Local Authorities through the Public Sector Equality Duty. The three aims of the equality duty are to:

- Eliminate unlawful discrimination, harassment and victimisation and other conduct prohibited by the Equality Act
- Advance equality of opportunity between people who share a protected characteristic and those who do not
- Foster good relations between people who share a protected characteristic and those who do not.

Public authorities are required to give 'due regard' to the three aims of the duty when making decisions. Understanding the effect of decisions on people with different protected characteristics is an important part of complying with the general equality duty. Due regard means:

- consider the need to remove or minimise disadvantage or to meet particular needs
- think about how to encourage participation in public life
- tackle prejudice and promote understanding.

# 2 How equality has been considered in the budget-setting process

Each Directorate has considered the Equality Analysis of their proposals. This information is included at Appendix C. Where it is timely and appropriate an Equality Analysis has been completed (this is the Council's adopted approach to analysing and recording Equality Analysis). The detail of the analysis is dependent on the nature of the proposal and its stage of development. For those proposals which are not sufficiently detailed to undertake a full Equality Analysis at the present time, an initial consideration of the impacts has been undertaken. In these cases full analysis will be carried out when the proposals are further developed.

### 3 Key Messages

Individual proposals for additional savings are currently at different stages of equality analysis depending on the stage of the development of the proposal. To reflect this the equality considerations can be summarised as follows:

 Equality Analysis, whether complete or at initial consideration, has identified or anticipated positive impacts. In some cases this may be an initial Equality Analysis that needs updating as the project progresses.

### **Equality and the Budget Proposals**

- Equality Analysis, whether complete or at initial consideration, has identified or anticipated negative impacts. Where negative impacts are identified, it is the responsibility of the services to minimise these as far as possible. Some proposals have already identified possible ways to mitigate against potential impacts.
- Equality Analysis, whether complete or at initial consideration, has identified or anticipated both positive and negative impacts within the same proposal.
- Neutral impacts have been identified or are anticipated. This
  includes instances where mitigating actions have already been put
  in place to neutralise negative impacts.
- The proposal has potential employment impacts, or the saving will be partially made from staffing changes. Where there are impacts for the Council as an employer, equality considerations will be made as part of the Workforce Planning Project.
- Initial considerations have been made, and it has been decided that an Equality Analysis is not necessary.

The summary of impacts, by directorate, is outlined below:

	Strategic and Cross Cutting Proposals Para 3.1	Place and Economy Proposals	People Proposals
Positive impact identified or anticipated	Para 3.1	Para 3.2	<b>Para 3.3</b>
Negative impact identified or anticipated	0	1	1
Neutral impact identified or anticipated Note 1	1	10	10
Both positive and negative impacts identified	1	1	4
or anticipated Note 1			
Employee implications	4	4	2
No Equality Analysis needed	5	4	0

Note 1: Where the current draft of the Equality Analysis does identify potential negative impacts, the services will be considering how these impacts can be mitigated as far as possible during the development of detailed proposals.

Note 2: The number of impacts is greater than the number of proposals due to more than one implication within a proposal (e.g. a service review with staffing implications)

### 3.1 Strategic and Cross-Cutting Proposals

There are a total of nine corporate and cross cutting proposals, with one proposal identifying two different types of impact. Within these there are five judgements identified as having no impact on the service user or on employees (including one that was looking to exploit commercial opportunities), and so it was concluded that no full Equality Analysis was needed.

## **Equality and the Budget Proposals**

Four judgements are linked with staffing changes, and therefore are to be part of the considerations of the Workforce Planning project. It was recognised that one proposal has the potential for both positive and negative impacts. However, these impacts will not be determined until a number of commissioning reviews have taken place and their respective equality analysis undertaken.

# 3.2 Place and Economy

There are a total of eleven Place and Economy proposals and these proposals are made up of a number of different elements. Therefore there are 22 equality judgements against the eleven proposals. Nine Equality Analyses have been completed, with one identifying positive impacts, and the other eight identifying a neutral impact. Of those that haven't yet had a full Equality Analysis, early considerations indicate one is likely to have positive impact, two have neutral impacts and one is likely to have both positive and negative impacts; a further proposal has a negative impact. The proposal that has been judged to have a negative impact results from the statutory introduction of a fee for registering a death. There is nothing the council can do to mitigate against this impact. The proposal for People Based Commissioning Reviews (Public Health) covers a wide-ranging area and may have both positive and negative impacts - there is a commitment to complete Equality Analysis for each of the areas that will be affected and extensive engagement is planned to feed into this process. Four proposals are linked to Workforce Planning changes and therefore will be considered as a part of that project. There are a further four that will not have a full Equality Analysis carried out due to a lack of impact on the public or on employees.

### 3.3 People

The nature of the services provided by the People Directorate mean that these are more likely to have a direct impact upon residents day to day lives. Consequently there are nine People proposals, with twenty three equality judgements against them. Of the Equality Analysis that is complete, it has been concluded that four will have positive impacts, five will have a neutral impact and there are none that have a negative impact. In those cases where full Equality Analysis is planned, early considerations indicate that three will have positive impacts, one negative and five neutral – all acknowledge the need for an equality analysis to be undertaken (or the existing analysis to be refreshed) so that the impacts can be confirmed. A further two proposals will have an impact on the workforce, and four proposals are anticipated to have both positive and negative impacts. It is also recognised that some of the proposals have interdependencies and therefore there could be some combined impacts.

# **Equality and the Budget Proposals**

#### 4 Conclusions

Across the three directorates the judgements against the budget proposals are encouraging, with:

- Eight considered positive
- Twenty-one considered neutral
- Two considered negative, and
- Six that have both positive and negative outcomes.

Ten proposals have a potential impact on employees. The Workforce Planning Project Board has agreed that equality considerations relating to changes in the workforce will be considered as a part of their project. Finally there are nine judgements that require no equality analysis.

It is clear that the Council continues to seek to meet its obligations in relation to equality and diversity. It has transparent procedures in place at both a general and budget specific level to incorporate equality and diversity issues into decision making processes and the assessment of proposals.

Where analysis does highlight some equality implications, services and directorates are responsible for assessing how these can be mitigated during the development of the detailed proposals. Where a proposal includes a review of services a full and/or updated version of the equality analysis will be undertaken and presented to decision makers as proposals are shaped.

# **Budget Consultation Results**

#### 1. Introduction

The Budget Consultation for 2014/2015 was undertaken within the context of further public spending reductions and the need for the council to achieve an additional £113 million in savings by 2016. The Budget Consultation process therefore had the following objectives:

- To improve people's knowledge and understanding of the savings achieved since 2010 through the Council's improvement programme and the current budget position
- To gain people's views on the acceptability of different approaches to providing council services in the future
- To explore views on what we are doing/planning to do, what else we can do to meet the budget challenge and areas for improvement.

# 2. Background

The annual budget consultation took place during November/December 2013, comprising a survey and a workshop.

Presentations on the budget planning framework were made to a range of stakeholder groups in accordance with the approach to Budget Consultation agreed by Cabinet in October 2013, and feedback was noted.

The following stakeholder groups were consulted:

- Trade Unions:
- North East Chamber of Commerce:
- Youth Parliament;

In addition to the presentations, members of Sunderland's citizens' panel and the voluntary and community sector (VCS) were invited to take part in a self-completion survey to ascertain residents' views on the issues set out at 1 above. The survey was available online and promoted to the general public through the Council's consultation web portal and the State of the City event.

### 3. The survey

A total of 229 respondents completed the survey.

# **Budget Consultation Results**

### 4. Workshop

A workshop was held with Community Spirit panel members and representatives from the VCS at the Civic Centre on 26 November 2013. The workshop comprised:

- A presentation on the financial context for the 2014/2015 budget and the proposed approach moving forward
- Discussion groups facilitated by Council officers to discuss the following areas:
  - o People based services
  - Place based services
  - Business growth and investment

A total of 22 panellists and representatives from the VCS participated in the workshop. The discussion groups provided participants with an opportunity to speak directly with Heads of Service and express their views on current activity and proposals for securing future savings.

# 5. The findings

Findings of the survey and discussions at the workshop are summarised below. In general, the findings demonstrate continuing support for the Council's overall approach to meeting the budget challenge and indicate broad agreement with our plans for further transformation of services, including alternative service delivery models and greater community participation and partner engagement in making savings.

# 5.1 Importance of maintaining quality of services

In last year's budget consultation, the services below were identified as the top ten services where quality needs to be maintained. Given the significant and on-going budget challenge faced by the Council, respondents were asked to rate on a scale of 1 to 5 the importance of maintaining the quality of these services.

The survey findings:

Mean score where 5 is critically important and 1 is not important at all

# **Budget Consultation Results**

Service	Average score of importance
Social care services for children and disabled and vulnerable adults	4.66
Refuse collection	4.20
Maintenance of roads, pavements and cycleways	4.19
Street lighting	3.75
Street cleaning	3.73
Environmental protection services (including environmental health, trading standards and pest control)	3.69
Recycling services	3.65
Homelessness and housing advice	3.58
Facilities and activities for children	3.48
Parks and open spaces	3.40

As can be noted, social care services for children and disabled and vulnerable adults is perceived to be the most important service to maintain quality, followed by refuse collection and a number of Street Scene services.

# 5.2 Different approaches to providing council services in the future

Survey respondents were asked where they thought different approaches to delivering services might be acceptable. The different delivery options were:

- Focus the service on those most in need
- Provide the service less frequently
- Introduce/increase charges
- Other providers delivering services on behalf of the Council
- More community involvement in making savings

They were also asked for any additional comments or further suggestions to help meet the budget challenge. In addition participants at the workshops were asked for their views on what the Council is doing and suggestions as to what else we can do to meet the budget challenge.

The sections below provide feedback in respect of these questions.

#### 5.2.1 People services

The acceptability of different options in respect of People services is shown below.

### **Budget Consultation Results**

# (a) Services for adults, families, children and young people

The option of focusing the service on those most in need is the most commonly selected option for these services. The next most frequently selected option is other providers delivering services on behalf of the Council, with the exception of support to older people and facilities and activities for children and young people, where more community involvement in making savings is the second most commonly selection option. Providing services less frequently is only acceptable to a minority of respondents in terms of support for vulnerable groups and older people but a greater proportion in terms of facilities and activities for children and young people and homelessness and housing advice services. The option to introduce / increase charges is deemed least acceptable for all services apart from facilities and activities for children and young people, where one in five respondents indicated that this approach is acceptable.

Service	Focus on those most in need	Provide less frequently	Introduce/ increase charges	Other providers delivering services on behalf of Council	More community involvement in making savings
Support to vulnerable children & families	77.7%	5.8%	3.6%	24.1%	20.5%
Support to vulnerable adult or young person	76.9%	8.1%	5.4%	23.5%	19.0%
Support to older people	81.6%	5.8%	4.0%	22.0%	23.8%
Homelessness & housing advice services	58.2%	16.4%	5.0%	25.0%	17.3%
Facilities & activities for children & young people	45.6%	15.9%	21.7%	28.8%	39.8%

In overall terms, feedback from the workshop and survey is supportive of the approaches in both Adults and Children's services, and many positive comments were received about the progress to date and future plans. The importance of children's and adult social care and the need to protect/focus on the young, old and vulnerable/most in need is recognised and there is support for the Council approach of affording social care services high priority.

The most popular topics arising in workshop discussions and qualitative survey comments relate to:

- Concerns about the impact of the welfare reforms on vulnerable individuals and families
- The importance of up-to-date information that is accessible (in different formats) and relevant to the people who need it
- Recognition that the proposed 'channel shift' towards online communication with customers rather than telephone may not be appropriate for everyone

### **Budget Consultation Results**

- Positive comments re Children Centres and mobile youth provision
- The need for greater awareness raising with respect to the purpose of / eligibility for extra care schemes, with overall support for this approach to making savings
- The importance of lifelong learning in maintaining quality of life and wellbeing, and the need for more information about where to access adult learning activities and the internet outside of libraries
- The valuable contribution of VCS organisations, particularly in relation to prevention, and Council support for the sector
- The implications of increasing volunteers' participation in service delivery, and the need for sufficient investment and support (i.e. involving volunteers is not cost-free)
- The potential for more joint-working among public agencies

# How are we responding?

In general terms, the feedback suggests we are on the right track with regards to early intervention as an approach, better targeting of services and more integrated delivery arrangements.

#### Information/communication

In respect of provision of information, different options for communications will continue to be available. Although there is increasing demand for web based options, the Council recognises that different age groups have different preferences and alternatives to online communication will remain available.

#### Extra care schemes

With regards to extra care housing in the city, we have taken on board comments received on the need to better communicate the purpose and eligibility requirements for the schemes. We will work with our partners to ensure messages to customers/potential customers are consistent in terms of the purpose of the scheme, who it is designed for, and how it can be accessed.

### Adult learning

We have taken on board comments on the need to improve residents' awareness of where this provision can be accessed. For example, Children's Centres and a number of other community venues deliver various adult learning programmes across the city. We are to reinvigorate our existing digital inclusion initiatives, including awareness-raising around Electronic Village Halls and the equipment loan scheme.

### **Budget Consultation Results**

### Multi-agency working

In terms of joint working with partners, we are currently rolling out a more integrated approach to supporting families with multiple and complex needs (Strengthening Families – Family Focus) and working closely with the city's Clinical Commissioning Group to join up services at a local level, potentially through joint-commissioning arrangements. The recently announced Better Care Fund and forthcoming legislation will make integration of health and social care a statutory requirement and further reduce duplication. We have also been working with Police, Health, Education and Early Intervention services to launch a new Multi-Agency Safeguarding Hub at Gillbridge Police Station, which will deliver an integrated safeguarding response to children at risk of harm and provide a single point of contact for initial concerns about child protection from December 2013.

# Support for VCS organisations and volunteering We are committed to making best use of the resources that we have – for example, expertise in bid writing, provision of advice and guidance, venues and meeting space – to build capacity and promote sustainability in the sector. We are also reviewing our relationship with the VCS to understand how we can better work together to achieve mutual priorities for the benefits of Sunderland

#### Community involvement

residents.

In respect of greater community involvement in People services, we are currently recruiting for a wide range of volunteering opportunities, including Shared Lives carers for vulnerable adults, Community Parents for families with young children, and Family Mentors for families participating in Family Focus.

### (b) Sport, leisure, culture and heritage activities

In contrast to services listed in (a) above, focusing on those most in need is the least frequently selected option for both sport and leisure and culture and heritage activities. Introducing / increasing charges is deemed most acceptable for these services, followed by greater community involvement in making savings, and other providers delivering services on behalf of the Council. The option of providing services less frequently is acceptable for a significant minority (approximately one fifth) of respondents.

### **Budget Consultation Results**

Service	Focus on those most in need	Provide less frequently	Introduce/ increase	Other providers delivering services on behalf of Council	More community involvement in making savings
Sport and leisure activities	14.3%	18.4%	45.6%	29.0%	29.0%
Culture and heritage activities	9.1%	21.8%	42.7%	28.2%	33.2%

In terms of feedback from the workshops and qualitative survey comments, the most popular aspects arising relate to:

- A range of suggestions about how best to provide sport/leisure and culture/heritage services in a sustainable way including aspects such as greater use of facilities, pricing and partnership working.
- Positive comments about the new leisure centre in Washington
- The potential to reduce the frequency of large scale events such as the Sunderland Airshow and fireworks displays to make savings

### How are we responding?

The feedback suggests that the Council is on the right track as far as looking at a range of different options for delivering these activities.

# Sport and leisure services

In respect of sport and leisure provision, we are currently considering a number of alternative service delivery models as part of the Council's Culture, Sport and Leisure Review.

### Pricing policies

In response to suggestions around the price of sport and leisure activities, new arrangements were introduced in 2013/2014. These arrangements take into account feedback from residents in relation to charging. As such we are continuing to promote affordable access for all and have regard to the times of the day the different sectors of our community wish to participate. We will additionally be taking a more commercial approach to promoting these services and incentivising participation through marketing activity and special offers.

#### Events

In respect of events, we have recently created a local authority trading company called 'Sunderland Live' as a way of maintaining the programme whilst allowing the company to generate its own funding and sponsorships.

# **Budget Consultation Results**

# Community involvement

In respect of greater community involvement, we are currently recruiting volunteers to support a wide range of cultural activities in the city. Library services are seeking volunteers to support their Digitalisation Project and the Books at Home service, as well as facilitate reading groups and craft sessions within the Council's static libraries. Museums and Heritage services are also looking for volunteers to help out at Monkwearmouth Station Museum and the Sunderland Museum and Winter Gardens. Sport and Leisure services continue to offer volunteering opportunities to support the delivery of healthy initiatives across the city as part of our 2013 Olympic and Paralympic Legacy Plan.

### 5.2.2 Place services

The acceptability of different options in respect of Street Scene services is shown below. For all Street Scene services, approximately one third of respondents said that other providers delivering services on behalf of the Council would be acceptable, while introducing / increasing charges is has only limited support for all services except environmental protection services. The option of greater community involvement in making savings is the most commonly selected option for neighbourhood services such as litter picking, graffiti removal, grass cutting and bulb planting (49%). Focusing the service on those areas most in need is most popular for maintenance of roads, pavements and cycleways (52%) and environmental protection services (37%). The acceptability of providing the service less frequently is lowest for the maintenance of roads, pavements and cycleways (19%) and environmental protection services (21%), and highest for recycling services (43%) and refuse collection (43%).

Service	Focus on those most in need	Provide less frequently	Introduce/ increase charges	Other providers delivering services on behalf of Council	More community involvement in making savings
Neighbourhood services (e.g. litter picking)	13.8%	40.4%	4.4%	30.7%	49.3%
Refuse collection	28.4%	43.3%	3.7%	27.9%	10.7%
Recycling services (including green waste)	17.4%	42.7%	6.0%	28.4%	21.6%
Maintenance of roads, pavements and cycleways	51.9%	18.9%	3.3%	33.5%	5.7%
Street cleaning	25.1%	41.1%	3.2%	32.4%	19.6%
Street lighting	33.2%	33.2%	3.3%	34.1%	4.7%
Environmental protection services	37.1%	21.4%	20.5%	31.0%	9.5%

#### **Budget Consultation Results**

In terms of feedback from the workshops and qualitative survey comments, the most popular aspects arising relate to:

- The opportunity for less frequent refuse collections where appropriate, with positive comments about progress on recycling
- Positive comments about Responsive Local Services and its impact on anti-social behaviour
- Opportunity for greater involvement of volunteers and Community Pay-back workers in Responsive Local Services and neighbourhood improvement projects
- The need for greater enforcement around dog fouling and litter
- The potential to dim or switch off street lights to make savings
- Questions around the necessity of some Highways works programmes

#### How are we responding?

Refuse collection arrangements

We are committed to maintaining weekly refuse collection until at least 2016/2017. This is because we were successful in securing a £4.7m grant from central government to retain weekly collection at no additional cost to council tax payers. However, we will be changing from a five day week (Monday to Friday) to a four day week (Tuesday to Friday) in March 2014 in order to reduce the disruption to collections caused by bank holiday Mondays. We will examine the case for reducing the frequency of refuse collections before the grant agreement expires. We are currently working with neighboring authorities on sharing the provision of this service.

Part of the grant from central government is to encourage recycling in communities through communications, education, advice and sign-posting to recycling opportunities. Our current campaign (including roundabout banners, competitions, tags on bins) will provide a firm platform to ensure Sunderland is prepared for fortnightly collections in the future.

Recycling services

Blue bin recycling collections and brown bin garden waste collections will remain fortnightly but will change to a four day working week from March 2014. We consider any reduction in the frequency of recycling collection to be impractical, as storage capacity would be insufficient to meet most people's needs. We are currently working with neighbouring authorities on sharing the provision of this service.

#### **Budget Consultation Results**

Street cleaning and Neighbourhood services

The Responsive Local Services model, aims to prioritise expenditure to where it has the greatest positive impact for communities by listening to what local people have to say and mapping requests for service. Moving forward, we will be placing greater emphasis on how individuals and communities can play a role in keeping their neighbourhoods clean and tidy through volunteering (see Community involvement below). Through Place Boards we will continue to target activities to where they will have the most impact rather than sticking to set routes and frequencies.

#### Street lighting

We are currently working with our provider, to investigate the potential of replacing conventional street light lamps with low energy versions that will reduce electricity costs.

Maintenance of roads, pavements and cyclepaths
 We have further extended our Responsive Local Services to
 incorporate Highways Maintenance. This will ensure a more
 tailored service that is focused on those areas most in need.
 Highways inspectors, who currently survey the network to identify
 defects that need repair, will also be trained to also carry out small
 scale repairs when they see them.

#### Environmental protection

Public Protection and Regulatory services has been aligned to Place Boards during 2013 and has moved from a model of scheduled inspections to one based on risk, helping ensure that resources are targeted to those most in need.

#### Enforcement

In terms of enforcement, our plans for 2014/2015 include: increasing the number of staff trained in enforcement, and implementing Dog Control Orders in parts of the city to help reduce dog fouling.

#### **Budget Consultation Results**

#### Community involvement

The suggestions received around greater community involvement are in line with our current "Love Where You Live" campaign, which is engaging communities in taking greater responsibility for their local environment. We are training five existing Environmental Enforcement Officers to become Community Engagement Officers within Street Scene. Their role will shift from one of formal enforcement to increasing community participation in environmental activities, and building personal and collective responsibility for the areas in which people live.

Streetscene currently works closely with the Probation Service and the Youth Offending Service on a range of environmental community payback schemes.

Positive comments about the service
 Positive comments received in the respect of general service provision further demonstrates that the Responsive Local Service approach is working

#### 5.2.3 Economy and regeneration

Although specific questions around economic development and regeneration were not included in the self-completion questionnaire, business growth and investment comprised one of the three topic areas for discussion at the workshop held on 26 November 2013.

In terms of feedback from the workshop and qualitative survey comments, the most popular aspects arising relate to:

- The need to attract more businesses and jobs to the city centre, as well as increase footfall and spending in the area
- Positive comments about the 'new public square' which is anticipated to deliver major improvements and provide a useful link to the Vaux site
- Deterrents to accessing the city centre by car, for example difficulties in navigating the one—way system and parking. Some suggestions pertained to the need for cheaper or free parking to encourage visitors.
- The importance of investing in commercial centres outside of central Sunderland, such as Washington and the Coalfields.
- The opportunity to better utilise the port
- Positive comments about improvements to disabled access in the city centre, but a general view that there is still a long way to go

#### **Budget Consultation Results**

#### How are we responding?

Attracting businesses, investment and new jobs

The Council continues to engage with private investors and businesses to bring forward new investment and development opportunities. In the last two years, Sunderland has announced 71 investment projects, worth £532m and creating 3,786 new jobs. Much of this has been in the manufacturing sector but also in other aspects of advanced engineering as well as emerging sectors such as software development. Business incubators, such as the Software Centre and Evolve, continue to provide dedicated space and support for new and emerging businesses, and the Council has used its expertise to help a number of companies successfully apply for large-scale grants through the Government's 'Regional Growth Fund'.

#### City centre

We will continue to actively support development and improvement of the City Centre, recognising its key role in relation to retail and leisure. In respect of parking, we recently trialled a free car parking scheme to encourage people to visit the city centre and support local businesses in the run up to Christmas.

In respect of business support, we offer a free programme of support for independent retailers comprising advice, training, mentoring and workshops delivered by a team of retail specialists. The Council also offers funding for new business start-ups in the form of City Centre Enterprise Grants

We are implementing a city centre 'Investment Corridor' programme, which will see £4m investment in infrastructure between 2013 and 2017. The programme will focus on the East West corridor that runs between the University's city campus, along High Street West to Sunniside. The plans have been developed to align with existing and proposed investment/activity (both private and public) in the city centre, including: St Mary's Way, the new public Square, and the new Primark and Travel Lodge developments on High Street West. The proposed investment will also support the future redevelopment of the Crowtree site.

The Council continues to work in partnership with public sector partners, including Sunderland University, the Homes and Communities Agency and Nexus, on redevelopments and improvement projects.

#### **Budget Consultation Results**

#### Other commercial centres

In respect of investing in commercial centres outside of central Sunderland, work has recently begun on the construction of a new business centre on the Enterprise Zone in Washington, which will provide more than 5,000 sq.m.of floorspace in the form of offices, workshops and hybrid units, enough to accommodate over 30 small businesses and around 150 new jobs.

The Council is leading the creation of a Local Asset Backed Vehicle (LABV), a joint venture consortium. Through the LABV, the Council will contribute strategic development sites across the city plus an investment portfolio of around 660 property interests, while the private partner will invest equity, expertise and focus in delivering our regeneration programme. The aim is to invigorate key areas of the city and offer new opportunities for employment, housing, shopping and culture.

#### Port of Sunderland

In respect of the port, we are currently exploring the potential for greater cooperation with Saint-Nazaire, one of our twinned towns.

#### Appendix F

### Consultation Responses - State of the City, Trade Unions and Chamber of Commerce

To be circulated separately

#### Appendix G

#### **Proposed Council Tax for 2014/2015**

Paper to be tabled

#### Medium Term Financial Strategy 2013/2014 – 2016/2017

#### Report of the Head of Financial Resources

#### 1 Purpose of the MTFS

- 1.1 The MTFS is a key part of the Council's Budget Policy framework which aims to ensure that significantly reduced resources are aligned to ensure that the residents of Sunderland are offered the best possible public services in future through the development of the Community Leadership approach which looks at opportunities to deliver services in new ways. The MTFS sets out the strategic financial position and financial direction of the Council over the next four years taking into account council policy objectives, government funding levels, other resources and service pressures. It is regularly updated to reflect the dynamic changes in local government finance. The key objectives of the strategy are:
  - To ensure the continued strong financial resilience of the authority
  - To identify and draw together strands of activity that will meet the reductions requirement
  - To continue to facilitate investment in alternative forms of service delivery and key priorities.

This summary draws out the current financial position and underpinning strategies and actions being followed to address the budget challenge.

#### 2 National Funding Position

#### 2.1 Deficit Reduction Plan

The Government confirmed in the December 2013 Autumn Statement that it intends to continue to address the deficit by following its deficit reduction plan. The latest position shows overall reductions in national funding available of 9.41% in 2014/2015 and 13.16% in 2015/2016. The Chancellor has indicated public sector funding will continue to be reduced up until 2019/2020 to bring about a small budget surplus.

#### 2.2 Funding

The key funding elements to support the Council revenue budget under the Business Rates Retention mechanism are:

## 2.2.1 Start-up Funding / Settlement Funding Assessment (SFA) At the outset of the new Business Rates Retention mechanism Government allocated the total funding available to councils as their Start-up Funding Assessment using the following components:

- Relative Needs Assessment
- Relative Resources Assessment;
- Central Allocation a fixed amount per head of population;
- Floor Damping
- Grants Previously Rolled in to Revenue Support Grant and new grants rolled in for 2014/15

This forms the baseline for apportionment of resources to councils for future years (known as the Settlement Funding Assessment) through to 2020 when the baseline is to be reviewed.

All councils therefore bear a share of reductions in total funding in direct proportion to their original Start-up Funding Assessment. Therefore those councils originally assessed with a higher needs / low relative resources assessment (such as Sunderland) bear a greater funding reduction than those with lower needs / higher relative resources.

The Settlement Funding Assessment allocated to individual councils comprises:

#### Revenue Support Grant

Government redistribute their 50% of retained business rates to Councils in the form of Revenue Support Grant.

The amount of Revenue Support grant to be received by Sunderland is reducing by 17.4% in 2014/2015 with a further reduction of 27.7% for 2015/2016. A similar trajectory of reduction has been assumed for the purposes of the MTFS given government indications that reductions in funding are to continue through to 2019/2020.

#### Business rates

The expected local income from business rates is divided between the central and local share

- 50% of Business rates are paid to Central Government as the national 'central' share to be redistributed to pay Revenue Support Grant and police funding;
- 50% is retained locally. Of this 50% the Council must distribute 2% to the Tyne and Wear Fire and Rescue Authority.

The Council must determine for itself the level of forecast Business Rate income to take into account in setting its budget taking account of the latest information available.

• Top Up Grant / Tariff

A system of Top Up grant and Tariffs has been established to allow locally retained Business Rates to be redistributed from high business yield authorities to low yield authorities.

Sunderland is a Top Up council. Top Up grant is increased annually by RPI.

Section 31 Grant - Cap on Business Rates RPI increase
 For 2014/2015 the government has placed a cap on the annual
 increase in Business Rates at 2% for 2014/2015. They will
 reimburse councils for the consequential shortfall in income
 through a section 31 grant which is estimated at £0.812m for
 Sunderland for 2014/2015. At this stage there is no indication of
 whether this approach is to continue in future years.

#### 2.2.2 Other Core Grant and Revenue Funding

The significant core and revenue grants include New Homes Bonus, Local Welfare Grant, Council Tax Support and Housing Benefit Administration Subsidy, Public Health Grant; NHS funding to support Social Care and Benefit Health Grant; and Education Support Services Grant. However the indicative settlement for 2015/2016 highlights the following:

- Local Welfare Provision Grant Government have indicated they have rolled this in to the SFA but it is no longer separately identifiable
- Council Tax Support and Housing Benefit Administration Subsidy government have indicated this has been specifically excluded pending the impact of wider welfare reforms
- Government have included the full allocation of the Pooled NHS and LA Better Care Funding of £22m, not all of which will be accessible by the Council. The funding incorporates a number of funding streams from which the council already benefits including NHS Support for Social Care. The Council needs to work with Clinical Commissioning Group (CCG) to develop a 2 year plan for 2014/2015 and 2015/2016 to show how the funding will be used across health and social care. Work is on-going to understand the detail and the share of the £22.4m which the Council will access.

#### 2.2.3 Council Tax

Council Tax Freeze Grant

Government have offered the funding at a rate of 1% to compensate those Authorities who decide not to increase their Council tax in both 2014/2015 and 2015/2016. As it is unclear whether the funding will be available / protected beyond 2015/2016 any use of the grant to support on-going revenue expenditure may require alternative funding to be identified in the following years should the Council decide to access and accept the grant.

Council Tax Referendum
 Government have proposed a referendum principle will apply to all
 principal local authorities. Latest indications are that a limit of 1.5%
 increase will apply, meaning any increase above this level will
 require a referendum to give the local electorate the opportunity to
 approve or veto the increase.

#### 3.0 Local Funding Position

#### **Government Funding**

3.1 The overall position in terms of grant income changes for Sunderland are set out below:

	2014/15	2015/16	2016/17	Total
	£m	£m	£m	£m
Government Funding Changes	18.4	24.8	24.9	68.1

#### **Spending Pressures and Commitments**

3.2 A summary of the financial implications of spending pressures and commitments is set out below

	2014/15	2015/16	2016/17
	£'m	£'m	£'m
Spending Pressures			
Pay, Prices and Other pressures	8.7	5.3	9.1
People - Adults Demand Pressures	2.5	2.3	2.5
People - Children's Demand - External Placements	1.2	0.0	0.0
People - Children's Special Guardianship and Residence Orders	0.7	0.0	0.0
Capital Financing	0.5	2.5	1.0
Replacement of Prior Year Use of One Off Resources	3.6	0.5	4.7
Total Estimated Pressures and Grant Reductions	17.2	10.6	17.3

The detail in relation to spending pressures is included in section 6 of the main Cabinet report.

#### 3.3 Overall Local Position 2014/2015 to 2016/2017

The Local Government Finance settlement for 2014/2015 confirmed a savings requirement of £35.6m for 2014/2015 and £35.4m for 2015/2016 and three year savings requirement for 2014/2015 to 2016/2017 is likely to be in the region of £113million. However, this position may change as the government provide further updated information.

The settlement covered the period 2014/2015 with indicative information for 2015/2016, and estimates have been made for 2016/2017 based on high level data provided.

	2014/15	2015/16	2016/17*	Total
	£m	£m	£m	£m
Government Funding Changes	18.4	24.8	24.9	68.1
Spending Pressures	17.2	10.6	17.3	45.1
Overall position / Funding Gap	35.6	35.4	42.2	113.2
* high level assumptions at this stage				

#### 4.0 Strategy for meeting the Funding Gap

- 4.1 As part of the Budget Planning Framework for 2014/2015 Cabinet agreed in October 2013 to progress the approach to meeting the funding gap by progressing the existing savings programme and developing a further programme of activity based around the Councils Community Leadership approach including:
  - understanding demand and prioritising service provision to protect core services and particularly those most vulnerable
  - maximising non frontline savings
  - ensuring services are responsive to local needs
  - targeting resources rather than universal service provision
  - developing alternative ways of providing services not necessarily by the Council
  - greater collaboration and community involvement
  - continued focus on progressing Regeneration, funding leverage and commercial opportunities
- 4.2 Proposed reductions are summarised in the following table together with an indication of plans for future years.

	2013/14	2014/15	2015/16	2016/17
Ongoing Reduction Plans	£'m	£'m	£'m	£'m
Strategic and Cross Cutting	19.48	17.97	3.97	
Place and Economy	5.12	8.86	2.82	
People -	8.88	6.70	9.93	0.55
Total Ongoing Reductions Plans	33.48	33.53	16.72	0.55
Use of One off Reduction				
SIB Balances		0.50		
Temporary Use of balances and potential grant	3.52	1.52	5.72	
_	3.52	2.02	5.72	0.00
Total Proposals to meet the Gap	37.00	35.55	22.44	0.55

- 4.3 The proposals reflect measures being implemented through the improvement programme framework which focuses on all services understanding and fulfilling their Community Leadership role which seeks to understand and meet most important community needs through the following key elements:
  - Demand Management Developing the strategies and policies that enable the Council to manage demand and deliver services in a different and more agile way within communities;
  - Development of Improved Intelligence with the aim of providing the Council with the information necessary to understand what it needs to do and ensure it is doing the right things to achieve the required outcomes;
  - Cost of Supply and Customer Services Network (CSN) development - Increased focus on the CSN as the gateway and connector of demand and supply for services with the aim of targeting resources to areas of greatest need alongside continued delivery of efficiencies within Council services;
  - Development of Alternative Service Delivery Models for services –
    continuing to look at the most effective and efficient models of
    provision for services over the short to medium term to ensure the
    residents of Sunderland are offered the best possible public
    services within the resources available;
  - Strategic Services and Fixed Assets further and continual review to meet the future needs of the Council and its communities and maximise use of Council assets.
- 4.4 The framework is supporting the development of a range of cross cutting projects which are being progressed through the Council's Improvement Programme to support the delivery of savings to address the gap into the medium term including:
  - Community development to work within communities and the voluntary sector to help build resilient and sustainable communities that can also support the delivery of services in the future
  - Customer Insight and Intelligence to support greater understanding of demand and trend analysis alongside understanding community views and need to form the basis of service transformation
  - Workforce Development In order to ensure timely delivery of savings proposals a refreshed approach to workforce planning
  - Integrated Commissioning to enable a cross cutting approach to future commissioning of People and Place based services to ensure the council commission services that meets changing needs whilst reducing the overall cost of the function

 Partnership Service Integration (Better Care) – to work in partnership with the Clinical Commissioning Group and health and social care sector to develop integrated health and social care services.

#### 5.0 Strategy for Maximising Income Levels

In addition to pursuing strategies to meet the budget requirement focus needs to be made on maximising income levels given the significant risks inherent in the Retained Business Rates system of funding for local government.

#### 5.1 Retained Business Rates

- 5.1.1 Under the Retained Business Rates Mechanism for funding local Government, the Government makes assumptions about the level of Business Rates which will be achieved and retained by a Local Authority in determining its Settlement Funding Assessment. However the Council must determine for itself the anticipated level of Business Rate Income collection. The Business Rate income for 2014/2015 to be retained by the Council is forecast to be £40.057m. This compares to a £41.201m government assessed level.
- 5.1.2 Focus on monitoring and management of the various strands that impact on levels of income collection are continuing and involves collaboration across the Council to gain intelligence about potential growth or reduction in the business rate base, performance and trends in terms of collection as well as gaining external intelligence from the Valuation office.
- 5.1.3 The report to Council in January 2014 referred to the fact that the outcome of valuation appeals has proved to be the most difficult to forecast. Appeals can be backdated to the start of the 2010 valuation list which results in a refund for prior years in addition to an adjustment for the current year. Successful appeals then reduce the base income collectable position for future years. The Council loses income to the value of 49% of the value of successful appeals.
- 5.1.4 The Government will only fund losses on business rate collection through the Safety Net mechanism after a certain level of loss has been incurred. Based on our assumptions on business rate income collection, income retained by the Council could fall by up to £5.8m in 2014/2015 before the Government will provide 100% safety net funding. This means that business rates collected would have to fall by £11.8m before the threshold is triggered and the Council receives any safety net funding.

5.1.5 The council therefore established a reserve in 2013/2014 to reflect the uncertainty of income levels and the budget planning provides for this to be maintained in order to mitigate the risk.

#### 5.2 Other Core Grant and Revenue Funding

Grant funding will be considered in the context of overall funding position and additional responsibilities.

#### 5.3 Fees and Charges

A review of all fees and charges takes place on an annual basis to ensure that opportunities to maximise resources are followed through. An independent review undertaken in October 2013 concluded that the council is in the top quartile in terms of income recovered against expenditure in most areas when compared to other councils nationally. This indicates that there is limited scope for generating additional income from fees and charges.

The review exercise did identify some limited opportunities for future growth, which have been factored into the MTFS process.

Opportunities for new charges continue to be actively pursued by Directors as part of the improvement planning process.

#### 5.4 Council Tax

Government have offered Council Tax Freeze Grant funding at a rate of 1% to compensate those councils who decide not to increase their Council tax in both 2014/2015 and 2015/2016. As it is unclear whether the funding will be available / protected beyond 2015/2016 any use of the grant to support on-going revenue expenditure may require alternative funding to be identified in the following years should the Council decide to access and accept the grant.

#### 5.5 Other External Funding

The availability of external funding for public authorities to undertake regeneration reduced economic has significantly government's public expenditure framework. In respect of European funding, the Council has sought to maximise the take-up of European Regional Development Fund resources under the 2007-2013 Competitiveness and Employment programme which closes in 2015. The Government's emphasis on involving the private sector directly in stimulating economic recovery continues, through the Regional Growth Fund and Growing Places Fund. The development of the Strategic Economic Plan (SEP) and the European Structural and Investment (ESI) Fund strategy represent two major external funding opportunities for the North East Local Enterprise Partnership (NELEP) area.

The allocation to the NELEP area under the ESI Funds is c. £460m, with the programme likely to be operational from late 2014 until 2022. The SEP will set the strategic economic framework for both ESI Funds and the Local Growth Fund which, subject to negotiations with Government, will come into effect from April 2015. Each LEP area is seeking a contribution from the £2bn / year Local Growth Fund. Early estimates are that the North East LEP area could seek up to £100m per year from this resource for a range of economic development and transport projects.

#### 5.6 Other Options for Future Funding

The reduction in both revenue and capital funding requires the Council to focus on new and existing opportunities for funding for example:

- Capital Funding Bonds, TIF, asset backed partnerships, European support
- Trading opportunities
- Alternatives to revenue funding

This will be used as a checklist for the Council and services to maximise opportunities for funding priority spending.

Some avenues are already being explored and will be proactively developed as part of improvement planning activity.

#### 6 Capital and Prudential Borrowing

- 6.1 The revenue implications of the Council's Capital Programme are considered as part of the process for setting the Capital Programme. The revenue impact of the Capital Programme is reflected in the MTFS, in particular the costs associated with the level of prudential borrowing required to deliver the Capital Programme.
- 6.2 The four year Capital Programme for 2014/2015 to 2017/2018 was set to take account of the reductions in available external funding and the increased pressure on the Council's resources.
- 6.3 A number of proposed capital schemes are currently being considered to ensure that the Council continues to achieve and promote economic regeneration and other key priorities. The borrowing strategy sets out parameters to ensure VFM considerations are safeguarded.

#### 7 Reserves and Balances

The Local Government Finance Act 1992 requires local authorities to have regard to the level of reserves needed for meeting estimated future expenditure when calculating the budget requirement.

In establishing reserves, the Council must comply with the Code of Practice on Local Authority Accounting in the United Kingdom. The Head of Financial Resources is required, as part of the budget setting process, to provide a statement on the adequacy of reserves.

#### 7.1 Reserves Policy

The Council's policy on reserves is as follows:

- The Council will maintain its general reserve at a minimum of £7m to cover any major unforeseen expenditure. The Council will aim to balance its revenue budget over the period of the MTFS without reliance on the use of the general reserve.
- The Council will maintain earmarked reserves for specific purposes which are consistent with achieving its key priorities. The use of earmarked reserves will be in line with the principles set out in the MTFS and reviewed annually.

All reserves are earmarked for specific purposes.

A general reserve of £7.6m is held to provide a level of contingency and meet any unforeseen expenditure and support the budget as planned as set out in Annex 1. A full analysis of reserves is included annually in the Statement of Accounts.

#### 8 Budget Consultation and Equality Analysis

- 8.1 The annual budget consultation commenced during October / November 2013 comprising a survey and workshop. In general, the findings demonstrate continuing support for the Council's overall approach to meeting the budget challenge and indicate broad agreement with plans for further transformation of services.
- 8.2 The Council continues to fully consider the impact of its plans by following a robust approach to equalities analysis. The Council continues to seek to meet its obligations in relation to equality and diversity and has procedures in place at both a general and budget specific level to incorporate equality and diversity issues into decision making processes and the assessment of proposals.

#### 9 Risk Assessment

A comprehensive financial risk assessment is undertaken for the Revenue and Capital Budget setting process to ensure that all risks and uncertainties affecting the Council's financial position are identified. These are reviewed each year as part of the refresh of the MTFS. The key strategic financial risks to be considered in developing the MTFS are as set out at Annex 1.

#### 10 Conclusion

- 10.1 The Government has announced funding levels for 2014/2015. Indicative funding levels for 2015/2016 are broadly as anticipated following the CSR13 and Autumn Statements. However if the reductions demonstrated in the 2015/2016 indicative settlement feed through into 2016/2017 then at this stage the three year savings requirement for 2014/2015 to 2016/2017 is likely to be in the region of £113m. This is in addition to the £136m savings already achieved in the period 2010/2011 to 2013/2014.
- 10.2 The Government's intention to eliminate the public sector spending deficit by 2018/2019 results in extremely challenging funding cuts for the Council. The local government funding arrangements under the Business Rates Retention Scheme has transferred significant risk to the Council. The combined effect presents a real challenge to ensure delivery of priorities as set out in the Sunderland Strategy and to protect frontline services.
- 10.3 Government and regional support for capital investment will also be much tighter over the life of the MTFS. If the Council wants to continue to invest in capital projects to deliver priorities it will need to be even more self-sufficient and raise income or reduce service costs to support borrowing. There will be an increased focus on use of alternative funding models to support priorities and future service provision.
- 10.4 A combination of spending pressures, funding cuts, increased risk transfer and the need to support capital investment means that difficult choices will need to be made to ensure that the Council's current sound financial position is sustainable.
- 10.5 In the short term, all funding options, including budget savings and council tax levels, will be considered to allow a balanced and sustainable budget to be considered by Council on 5 March 2014.

Annex 1

#### MTFS 2013/2014 to 2016/2017 Risk Assessment

Risk	Likelihood	Impact	Risk Management
1. Future available resources less than notified. For 2015/16 the settlement is indicative and no firm information is available for 2016/17. This is likely to be impacted upon by future Government announcements	Likely	High	Annual review of reserves and reserves policy to identify future resources. Settlement confirms funding for 2014/15 and indicative information for 2015/16. Assumptions beyond 2015/16 based on best information available and will be updated regularly for government announcements.
2. Pay Awards and price inflation higher than assumed.	Possible	Low	Central contingency budget for pay and price increases set on the basis of the best available evidence.
3. Future spending plans underestimated.	Possible	Medium	Service planning process identifies future budget pressures. Operational Reviews modelling delivery linked to Council priorities.
4. Anticipated savings/efficiencies not achieved.	Possible	High	Regular monitoring and reporting take place but the size of the funding cuts increase the likelihood of this risk into the future. None achievement of savings would require compensating reductions in planned spending within services. Principles to maintain General Reserve at £7.5m. Availability of Transitional Funding
5. Revenue implications of capital programmes not fully anticipated.	Unlikely	Low	Revenue impacts are considered in framing the capital programme approvals. Given reduced availability of funding new projects are primarily invest to save. Capital programme links to council priorities
6. Income Targets for Business Rates and Council Tax not achieved	Possible	High	Prudent approach taken in setting the forecast income levels. Rigorous monitoring processes in place to identify forecast shortfall and remedial action will be taken. Provision exists to meet any shortfall in business rates business rate income above the safety net threshold.

Risk	Likelihood	Impact	Risk Management
7. Other Miscellaneous Income targets not achieved	Possible	Medium	Current economic climate likely to impact, mitigated by planned short term use of reserves. Regular monitoring and reporting and full review of fees and charges undertaken.
8. Budget monitoring not effective	Unlikely	High	Regular monitoring and reporting in line with corporate framework. Action plans developed to address problem areas.
9. Exit strategies for external funding ceasing/tapering not met.	Possible	Medium	Regular monitoring and reporting. Government policy to remove ring fencing provides greater flexibility. External Funding Strategy in place.
10. Loss of principal deposit.	Unlikely	Medium	Limited by the controls in the Treasury Management Strategy which focus on security of deposit rather than returns. Impact limited due to the strategy of a diverse portfolio and top rated institutions and greater use of low risk, government Debt Management Office.
11. Interest rates lower than expected.	Unlikely	Low	Regular review, monitoring and reporting on interest rates. Prudent assumptions on likely interest rates for 2014/15 onwards have been incorporated into the MTFS.
12. Changes to Government and/or policy.	Likely	High	Source alternative funding options including short term use of reserves. Pressures factored into MTFS.
13. All MTFS risks not adequately identified.	Unlikely	Low	Council's Risk Management Profile ensures all operational and strategic risks are identified as part of the annual service planning process.

#### **General Balances – Financial Risk Analysis**

#### Inflation

Risk is that pay and price increases may exceed the levels provided for within the budget.

This is very unlikely to occur due to the realistic prudent provisions made:

- the Government has indicated a limit on public sector pay of a 1.0% pay increase;
- The CPI fell to the government target of 2.0% in December 2013 and is anticipated to remain around that level for the whole of 2014/2015;
- Appropriate provision for price increases has been included in the budget including a prudent provision for increases in contract prices and additional provision for fees for independent providers of care services;
- expenditure in respect of most of the budget heads can be either influenced or controlled:
- separate provision has been made for fuel and utility costs, which have been subject to significant price variations over recent years. Council procurement officers continuously monitor price changes in order to take advantage of any purchasing opportunities that may arise.

#### **Debt Charges**

Risk is that Debt Charges will be greater than budgeted.

This is very unlikely to arise due to:

- a prudent provision has been made to enable potential borrowing under the prudential framework with some limited headroom for unplanned borrowing;
- the market consensus regarding the economic outlook for the year ahead is that base rates will remain at 0.5% throughout 2014/2015;
- a contingency exists for any additional new borrowing costing more than forecast.

#### **Investment Interest**

Risk is that income generated will not match budget provision.

This is unlikely to arise as the base budget has been adjusted and a prudent rate of return has been estimated and included in the budget, which reflects the investments made to date, the prevailing market conditions and the economic forecasts for the year ahead.

#### **Contingencies**

Risk is that the contingency provision will be insufficient to meet the needs identified.

This is unlikely to occur due to:

- prudent estimates being included in respect of each category of contingency provision and specific contingencies have been created for all known spending pressures in 2014/2015;
- the total contingency provision is deemed sufficient in the context of the net revenue budget;

#### **Risk Management**

Risk is that all risks have not been identified and that major financial consequences may result.

This is very unlikely to occur due to:

- existence of Bellwin Scheme:
- the Council has a corporate risk profile in place, which is regularly and formally reviewed, and action is taken to mitigate and manage risks;
- corporate and directorate risk management action plans are maintained;
- comprehensive self and external insurance arrangements are in place;
- adequate self-insurance funds including both provisions and reserves;
- risk management practices have been subject to external assessment and found to be robust and highly rated.

#### **Financial Planning**

Risk is that a major liability or commitment is currently known but has not been taken into account in the financial planning of the Council.

This is unlikely to arise due to:

- the existence of a comprehensive Medium Term Financial Strategy process with regular updates during the year;
- benchmarking and networking with other senior finance staff in other authorities who are likely to identify similar liabilities;

#### **Revenue Budget - Budgetary Control**

Risk is that the budget will be overspent in the year.

Whilst the scale of changes in the budget and levels of savings are significant compared to previous years, enhanced monitoring arrangements were established for 2011/2012 to deal with the increased risks associated with this to support the normal arrangements in place for financial management set out below including;

- monthly budget monitoring is in place in all Directorates;
- 6 weekly exception reporting to the Leader, Portfolio-holders and Executive Management Team, with corrective action agreed or set in train;

- quarterly Council-wide Revenue Budget Budgetary Control reviews are undertaken, reported to Cabinet and corrective action agreed or set in train:
- Financial Procedure Rules relating to delegated budgets provide for virement and carry forward of under / over spending to be used / met the following financial year;
- clear budget management responsibilities are in place and recorded within the Revenue Budget and Capital Programme.

#### **Capital Programme Implications**

Risk is that funding will not be available as planned or that over spending may occur.

This is unlikely to happen due to:

- project sponsors are identified for each capital programme project and recorded within the Capital Programme;
- quarterly Council-wide Capital Programme Budgetary Control reviews are undertaken, reported to Cabinet and corrective action agreed or set in train:
- budgeted revenue contributions to fund capital expenditure and the Prudential Borrowing regime gives added flexibility in terms of financing the Capital Programme.

#### Reductions to the Revenue Budget

Risk is that planned reductions to the Revenue Budget will not occur or are unachievable.

This is unlikely to occur due to:

- the budgetary control processes that are in place fully integrate monitoring of delivery of budget reduction plans which will identify any shortfall and remedial action will be taken;
- 6 weekly exception reporting to the Leader, Portfolio-holders and Executive Management Team, with corrective action agreed or set in train;
- contingencies / transitional funds exist to safeguard against the non realisation or temporary delay of some of the budget reductions.

#### Income from Business Rates and Council Tax

Risk is that forecast levels of income from Business Rates and Council Tax are not achieved

This is unlikely to occur due to:

- a prudent approach taken in setting the forecast income levels;
- the establishment of enhanced monitoring processes to identify any shortfall and remedial action will be taken;
- provision exists to meet any shortfall in business rates income above the safety net threshold.

#### **Availability of Other Funds**

Risk is that the Council could not call on any other funds to meet unforeseen liabilities.

This is very unlikely as the Council has a range of other funds which whilst earmarked are not wholly committed in 2014/2015.

Appendix J

Major Earmarked Reserves - Position Statement

Title and Purpose of Earmarked Reserve	Opening Balance 1/4/2013 £'000	Movemen t during 2013/2014 £'000	Closing Balance 31/3/2014 £'000
Strategic Investment Reserve A reserve established to address some of the Council's key developments, strategic priorities and address other major liabilities	52,523	(12,925)	39,598
Schools Delegated Budget Surpluses These are the financial reserves held by schools under School Finance Regulations.	9,364	(2,889)	6,475
Insurance Reserve This reserve has been established to provide for potential claims associated with the housing stock transfer, future claims increases, the Port and risk management funds. The Reserve is also intended to cover the excess element of any significant claims in relation to Fire Insurance and Official and Professional Indemnity liability claims should they arise in future	3,931	0	3,931
Street Lighting PFI Smoothing Reserve The reserve was established in order to smooth the financial impact of the Street Lighting PFI contract across the 25 years of the contract life. In the early years of the contract surpluses were achieved as the full level of unitary charge was not incurred until the core investment programme for the installation of the new street lighting and highways signs was completed	6,258	(388)	5,870
Unutilised RCCO Reserve This reserve consists of unutilised direct revenue financing and is fully earmarked to fund capital projects previously approved.	3,009	(1,632)	1,377
Strategic Investment Plan Reserve A reserve to fund the Council's contribution to its Strategic Investment Plan approved by Council in April, 2008.	7,383	(1,172)	6,211
HCA Riverside Transfer Reserve The reserve was established to fund on-going maintenance of Homes and Communities Agency Riverside Land Transferred to the Council.	11,876	(105)	11,771
Sandhill View PFI Smoothing Reserve The reserve was established in order to smooth the financial impact of the Sandhill View PFI contract across the 25 years of the contract life.	2,665	(70)	2,595



# REVENUE BUDGET 2014/2015

#### SUNDERLAND CITY COUNCIL

#### REVENUE BUDGET 2014/2015 LEADER

#### **ROLES AND RESPONSIBILITIES**

The Leader Portfolio provides Executive leadership to the council on all matters and particularly all major strategic, corporate and cross-cutting, reputationally and commercially sensitive issues, and the Budget and Capital Programme. The Portfolio also provides community leadership for partners, residents and other interests in order to improve the quality of life and satisfaction in the City. The Portfolio is responsible in ensuring that the Council's approach to economic, social and physical regeneration of the City is integrated, enabling and effective.

The Portfolio has specific responsibility for the following activities and functions:

- Strategic and policy overview
- Communications, Reputation and Influencing
- Strategic economic development and Inward Investment
- Strategic partnerships
- Sunderland Way of Working and strategic improvement programmes
- International Strategy and Programmes
- Regional and sub-regional governance
- Housing Strategy
- Environmental Policy
- Carbon Management
- Seafront Strategy

#### FINANCIAL

#### **OBJECTIVE SUMMARY**

Ref.	Head of Service Ref.	Revised Estimate 2013/2014		Estimate 2014/2015
		£		£
			Office of the Chief Executive	
1	ACE	0	Corporate and Strategic Management	0
2	ACE	0	Local Strategic Partnership	0
3	BID	2,556,869	Business and Investment	2,679,717
4	BID	143,572	Employment Training Centre	134,472
5	DoCA&C	0	Corporate Affairs and Communications	0
6	DoCA&C	0	Communications - Design and Print	0
7	DCX	0	Business Development	0
8	HoCLP	0	Community Leadership Programme	0
9	HoS&AA	189,065	Scrutiny Arrangements	189,065
10	HoS&P	0	Strategy, Policy and Performance Management	0
		2,889,506	Total Office of the Chief Executive	3,003,254
			Commercial and Corporate Services	
11	HoLG	4,107,117	Democratic Core	4,230,859
12	HTCT	0	Transformational Change Team	0
		4,107,117	Total Commercial and Corporate Services	4,230,859
		6,996,623	TOTAL BUDGET	7,234,113

#### REVENUE BUDGET 2014/2015 LEADER

#### PROPOSALS FOR ADDRESSING BUDGET REDUCTIONS

Underpinning the Council wide approach to improvement is a programme of activity based around the Councils Community Leadership approach which is led by this Portfolio. This is helping to deliver savings by:

- understanding demand and prioritising service provision to protect the most vulnerable
- ensuring services are responsive to local needs
- targeting resources rather than universal service provision
- developing alternative ways of providing services not necessarily by the Council
- greater collaboration and community involvement
- continued focus on progressing regeneration and growth

The Portfolio continues to review services in order to deliver savings and also to provide services in the most effective way possible. In addition to the corporate and cross cutting budget reductions that the portfolio is leading on, in 2014/2015 savings are being implemented in the following areas:

#### Strategic and Shared Services

Building on the significant savings already delivered through reductions in back-office support, there is further savings being achieved for Support and Shared Services for 2014/2015. There will be a continued approach of refining and standardising ways of delivering support across services. The Strategy, Policy and Performance Management service has been subject to a major reconfiguration that will ensure this function continues to support the strategic direction of the council. Savings are masked in these support services by the impact of recharging the net costs of their client service areas.

#### **Economic Development**

The Business Investment Team will deliver savings through the reprioritisation of external grants provided by the team, focussing on those grants where clear outcomes are demonstrable. The team has reviewed the financial incentives / assistance scheme to a more discretionary project based approach.

A key focus of the Portfolio continues to be the delivery of the priorities set out in the Sunderland Economic Master Plan with the vision of creating "an entrepreneurial university city at the heart of a low-carbon economy". This has included the promotion and support to the North Eastern Local Enterprise Partnership's Sunderland A19 Ultra Low Carbon Vehicle Corridor Enterprise Zone, an initiative including Vantec which created new jobs, new construction and external funding towards the provision of new strategic infrastructure. The portfolio will continue to explore financial incentives, streamline planning procedures and improve transport infrastructure to support the development of business operating in low carbon vehicle development or advance manufacturing.

#### Maximisation of Income

As a result of the Airport refinancing arrangements agreed in 2012, the council is to receive interest on long term loan notes issued for a period of 20 years subject to performance of the Airport. The annual income receivable has been brought into account in the budget from 2014/2015.

Underpinning the Council wide approach to improvement is a programme of activity based around the Councils Community Leadership approach which is being led by this Portfolio.

#### PORTFOLIO GLOSSARY

DCX	Deputy Chief Executive
ACE	Assistant Chief Executive
BID	Business Investment Director
DoCA&C	Director of Corporate Affairs and Communications
HoCLP	Head of Community Leadership Programmes
HoLG	Head of Law and Governance
HoS&AA	Head of Scrutiny and Area Arrangements
HoS&P	Head of Strategy and Performance
HTCT	Head of Transformational Change Team

#### REVENUE BUDGET 2014/2015 DEPUTY LEADER

#### **ROLES AND RESPONSIBILITIES**

The Deputy Leader deputises for the Leader and has lead responsibility for matters relating to the 'Place' theme within the Council's outcome framework with specific strategic leadership responsibility for the following Portfolios:

- City Services
- Responsive Service and Customer Care

The Deputy Leader Portfolio has overall responsibility for the efficient, coordinated management and use of the Council's human and ICT resources.

The Portfolio has specific responsibility for the following activities and functions:

- Corporate human resource matters
- Corporate apprenticeships
- Corporate ICT matters
- E-government Champion, Digital Challenge and e-inclusion
- Law and Governance services
- Transactional shared services
- Elections
- Equality and diversity
- Scrutiny liaison

#### **FINANCIAL**

#### **OBJECTIVE SUMMARY**

Ref.	Head of Service Ref.	Revised Estimate 2013/2014		Estimate 2014/2015
		£		£
			Office of the Chief Executive	
1	HoS&P	232,001	Equalities and Integration	218,318
2	DoHR&OD	0	Strategic and Operational HR	0
3	HoES	604,536	Electoral Services	816,794
		836,537	Total Office of the Chief Executive	1,035,112
			Commercial and Corporate Services	
4	HoICT	0	ICT	0
5	HoLG	0	Governance Services	0
6	HoLG	6,950	Information Governance	15,406
7	HoLG	0	Legal Services	0
8	HoTS	0	Administration and PA Support	0
9	HoTS	2,059,550	Benefits, Council Tax and Business Rates	2,548,195
10	HoTS	1,268,079	Benefits Payments	1,268,079
11	HoTS	0	Shared Service Centre	0
12	HoTS	0	Transactional Finance	0
13	HoTS	0	Welfare Reform - Social Fund	0
		3,334,579	Total Commercial and Corporate Services	3,831,680
		4,171,116	TOTAL BUDGET	4,866,792

#### REVENUE BUDGET 2014/2015 DEPUTY LEADER

#### PROPOSALS FOR ADDRESSING BUDGET REDUCTIONS

The Portfolio continues to review services in order to deliver savings and also to provide services in the most effective way possible. In 2014/2015 £0.729m of savings are anticipated with plans being implemented in the following areas:

#### Strategic and Shared Services

Building on significant savings already delivered through reductions in back-office support, there is a savings target for Support and Shared Services for 2014/2015. There will be a continued approach of refining and standardising ways of delivering support across services such as Strategic and Operational HR, Legal and Governance Services, Administration and PA Support and Transactional Services to reflect the future business needs of the Council. Savings are masked in these support services by the impact of recharging the net costs to their client service areas.

#### ICT Rationalisation and Income Opportunities

The ICT Unit will continue consolidating applications into a smaller number of core systems thereby maximising the investment the council has made in ICT over the last few years. This will bring budget reductions in respect of reducing the external spend on application support and will bring improvements in data quality and the availability of information, building on the work already underway in areas such as the Customer Service Network where a single application already supports the first point of contact for many of our services (making services more accessible whilst also reducing processing costs). Whilst reducing cost, the ICT Unit will be looking at increasing income through the sharing of ICT services and resources. This will include all aspects of the ICT service from application development, hosting within the data centre and sharing of the ICT infrastructure and service.

A significant element of the councils savings plans are dependent upon implementation of workforce planning arrangements which continue to be implemented and are being led by this Portfolio. Following the successful implementation of the severance scheme over the last two financial years and the previously agreed cessation of the SWITCH programme, the balance of the SWITCH budget has been released from April 2014.

The Portfolio continues to actively manage arrangements for changes arising from Welfare Reform and administration of the Social Fund. In addition it has established robust mechanisms for monitoring risks arising from the introduction of the Business rates retention scheme from April 2013. 2014/2015 will see a continuation of efforts to mitigate against any adverse impacts arising from this.

#### **PORTFOLIO GLOSSARY**

HoS&P	Head of Strategy and Performance
DoHR&OD	Director of HR and OD
HoES	Head of Electoral Services
HolCT	Head of ICT
HoLG	Head of Law and Governance
HoTS	Head of Transactional Services

#### REVENUE BUDGET 2014/2015 CABINET SECRETARY

#### **ROLES AND RESPONSIBILITIES**

The Cabinet Secretary provides support and assistance to the Leader with responsibility for all matters relating to the 'People' theme within the Council's outcomes framework and has specific strategic leadership responsibility for the following Portfolios:

- Children and Families
- Health
- Adult Social Care and Housing

The Cabinet Secretary Portfolio has overall responsibility for the efficient, coordinated management and use of all of the Council's financial resources and assets.

The Portfolio has specific responsibility for the following activities and functions:

- Budgetary and financial affairs
- Strategic management of council land and buildings
- Port of Sunderland
- Strategic Procurement Champion
- Efficiency Champion
- Risk Management Champion
- Performance management
- Emergency Planning
- Strategic cultural developments

#### **FINANCIAL**

#### **OBJECTIVE SUMMARY**

Ref.	Head of Service Ref.	Revised Estimate 2013/2014		Estimate 2014/2015
		£		£
			Office of the Chief Executive	
1	HoS&P	423,368	Strategy, Policy and Performance Management – Planning Policy	415,622
2	HP&P	0	Asset Management	0
3	HP&P	237,988	Building Control	224,056
4	HP&P	205,195	Civil Contingencies	216,107
5	HP&P	297,621	Development Control	330,086
6	HP&P	(203,447)	Industrial Estates	(272,630)
7	HP&P	52,286	Miscellaneous Land and Property	(181,461)
8	HP&P	2,465,154	Planning Implementation	2,533,070
9	HP&P	0	Repairs and Renewals	0
10	HP&P	(194,368)	Retail Market	(199,425)
11	HP&P	176,845	Security Services	169,418
12	PD	(250,000)	Port of Sunderland	(300,000)
		3,210,642	Total Office of the Chief Executive	2,934,843
			Commercial and Corporate Services	
13	HCAP	0	Audit, Risk and Assurance	0
14	HCAP	0	Procurement	0
15	HoFR	0	Financial Resources	0
16	HoFR	188,153	Strategic External Funding Unit	194,491
17	HoFR	4,689,883	Corporate Management	4,694,953
18	HoFR	599,087	Non Distributable Costs	580,787
		5,477,123	Total Commercial and Corporate Services	5,470,231
		8,687,765	TOTAL BUDGET	8,405,074

#### REVENUE BUDGET 2014/2015 CABINET SECRETARY

#### PROPOSALS FOR ADDRESSING BUDGET REDUCTIONS

The Portfolio continues to review services in order to deliver savings and also to provide services in the most effective way possible. In addition to the corporate and cross cutting budget reductions that the portfolio is leading on, £1.471m savings are anticipated in 2014/2015 with plans being implemented in the following areas:

#### Strategic and Shared Services

Building on significant savings already delivered through reductions in back-office support, there is a savings target for Support and Shared Services for 2014/2015. This reduction will continue the approach of refining and standardising ways of delivering support across services such as Audit, Risk and Assurance and Financial Resources. Savings are masked in these support services by the impact of recharging the net costs of their client service areas

#### **Smarter Working**

The Smarter Working project has already delivered significant savings in premises costs (utilities, repairs and renewals etc.) through the planned closure of administrative buildings. This review is now focussing on delivering savings in operational buildings through collaborative working and co-location. Further savings will be delivered by prioritising the Repairs and Renewals budget and by optimising the use of council properties to minimise the rates liability.

#### Land and Property

Planning and Property Services has identified a number of proposals aimed at increasing income, including from the Cash in Transit and Control Room services and through rent reviews of the council's property portfolio, and through reducing cost, including in relation to Design Services where an alternative approach to service delivery will build greater flexibility into service provision.

#### Maximisation of Income

The Portfolio will continue to see the commercial development of the Port of Sunderland with a specific target for 2014/2015 to enhance existing income opportunities whilst developing new sources of revenue. The improvement in financial performance of recent years is expected to continue.

The Portfolio continues to explore wider commercial opportunities for the council that will assist with the economic regeneration and prosperity of the city. This includes the recent appointment of a preferred bidder in respect of the Local Asset Backed Vehicle, which will leverage additional private sector finance and expertise to accelerate regeneration in the city. Once arrangements in respect of the LABV are finalised, the 2014/2015 budget will be realigned accordingly. The Portfolio will also continue to assist in maximising external income and developing opportunities for alternative service delivery across council services.

While the Local Government Finance Settlement provides indicative funding levels for 2015/2016, funding into the medium term remains very uncertain. The Government have indicated they intend to eliminate the public sector spending deficit by 2018/2019 which is likely to result in extremely challenging funding cuts for the council. In addition the local government funding arrangements from April 2013 under the Business Rates Retention scheme has transferred significant risk to the council. The combined effect presents a real challenge for the council.

The Council continues to seek to proactively influence the Government to establish a fairer and more equitable approach to the allocation of funding cuts. In addition the impact of the global and national economies are continually monitored. The medium term financial strategy will be continually updated as details emerge.

#### **PORTFOLIO GLOSSARY**

HCAP	Head of Corporate Assurance and Procurement
HoFR	Head of Financial Resources
HoS&P	Head of Strategy and Performance
HP&P	Head of Planning and Property
PD	Port Director

#### REVENUE BUDGET 2014/2015 CHILDREN'S SERVICES

#### **ROLES AND RESPONSIBILITIES**

The Children's Services Portfolio provides leadership to improve the life chances of children and young people in the city. The portfolio is responsible for leading the city's response to education, skills and training issues and opportunities in order to promote economic and social regeneration.

The portfolio has specific responsibility for the following activities and functions:

- Children's Trust
- Corporate Parenting
- Protecting children, young people and families from harm
- Safeguarding and Securing the wellbeing of children, young people and families
- Promoting good health and health awareness in children and young people
- Reduction of child and family poverty
- School renewal and improvement programmes
- Developing the potential of children and young people through education, training, personal development and preparation for working life
- Promoting the development of skills and capacity which will enable children, young people and families to support and benefit from the city's continuing economic development.

#### REVENUE BUDGET 2014/2015 CHILDREN'S SERVICES

#### **FINANCIAL**

#### **OBJECTIVE SUMMARY**

Ref.	Head of Service Ref.	Revised Estimate 2013/2014		Estimate 2014/2015
		£		£
			Office of the Chief Executive	
1	ACE	0	Strengthening Families	0
		0	Total Office of the Chief Executive	0
			People Services	
			Educational Attainment and Lifelong Learning	
2	HoEA&LL	- //	Individual Schools Budgets	134,881,048
3		(137,280,611)	School Grants – Education Funding Agency	(135,463,535)
4	HoEA&LL		Retained Activity - Schools and Other	6,996,693
5	HoEA&LL		School Support and Intervention	1,127,023
6	HoEA&LL		Special Educational Needs	4,481,113
7	HoEA&LL	431,832	Derwent Hill Trading Operations	426,749
8	HoEA&LL	225,841	Hub Connexions - Trading Operations	243,815
		12,818,758	Total Educational Attainment & Lifelong Learning	12,692,906
			Children's Safeguarding	
9	HoCS	17,622,660	Children Looked After Strategy	18,826,789
10	HoCS	2,283,975	Disabled Children	2,183,552
11	HoCS	8,314,761	Children's Social Work	8,514,715
12	HoCS	1,792,528	Youth Offending Service	1,695,807
13	HoCS	160,239	Sunderland Safeguarding Children's Board	115,780
14	HoCS	582,847	Independent Reviews	605,489
15	HoCS	72,267	Safeguarding Advisory Team	74,646
		30,829,277	Total Children's Safeguarding	32,016,778
			Community and Family Wellbeing	
16	HoC&FW	17,135,084	Locality Based Working	17,545,019
17	HoC&FW	175,733	Parent Partnership	245,489
18	HoC&FW	(115,429)	Health and Well Being	(121,972)
		17,195,388	Total Community and Family Wellbeing	17,668,536
		60,843,423	Total People Services	62,378,220
		60,843,423	TOTAL BUDGET	62,378,220

#### REVENUE BUDGET 2014/2015 CHILDREN'S SERVICES

#### PROPOSALS FOR ADDRESSING BUDGET REDUCTIONS

Children's Services proposals for 2014/2015 are consistent with its 3 year priorities around; new relationship with schools, review of early years and Children's Centres, a whole family, whole community responsive local service approach and an improving safeguarding story Savings were achieved in 2013/2014 through following the portfolio's efficiency strategy with further budget reductions of £3.089m anticipated in 2014/2015. Plans are being implemented in respect of the following key strands of business:

#### Review of Commissioning Arrangements.

This includes the removal of subsidy at the Castleview Centre, and a review of partner contributions to Sunderland Safeguarding Children's Board.

In addition a Review of Home to School Transport is underway. This will require appropriate consultation and a review of policy as appropriate as we propose to explore how statutory transport is provided for children and young people. This will include a review of commissioning arrangements, a review of eligibility criteria and an offer to parents of personalised budgets where appropriate.

The Portfolio is also looking to develop alternative delivery models for internally delivered services including XL and Mobile Youth Provision. This will include working with partners to determine how the desired outcomes from delivery can be met (including reducing ASB, increasing participation and opportunities). We will also include consideration of the likely useful life of the most costly assets (e.g. buses).

#### Review of Early Years and Childcare.

Over recent years we have provided financial support which has delivered an improvement in the early years workforce provided by childcare settings and child-minders. It is therefore considered appropriate to continue the phased withdrawal of this support. We will also reduce the cost of Qualified Teacher posts who work directly with settings to improve quality and narrowing the gap in development and readiness for school by looking at alternative ways of funding and delivering the service.

Within Children's Centres we will change delivery in response to the updated needs analysis and usage following consultation with Children Local Area Boards and elected members.

In addition to reduction proposals, there continues to be increasing demand pressures in relation to safeguarding and specifically external placements, The Children Looked after Strategy has been reviewed and pressures identified with prudent provision made for this purpose.

#### **PORTFOLIO GLOSSARY**

ACE	Assistant Chief Executive
HoC&FW	Head of Community & Family Wellbeing
HoEA&LL	Head of Educational Attainment & Lifelong Learning
HoCS	Head of Children's Safeguarding

# REVENUE BUDGET 2014/2015 HEALTH, HOUSING AND ADULT SERVICES

#### **ROLES AND RESPONSIBILITIES**

The Health, Housing and Adult Services portfolio provides leadership and support for the council and its partners in securing the social and health care of all adults. The Portfolio also provided leadership in ensuring that the council's strategic and statutory roles in relation to housing are met and deliver the homes that meet the current and future needs of the city.

The Portfolio has specific responsibility for the following activities and functions:

- Adult social care services
- Strategic partnership with the health community of Sunderland
- Mental health commissioning
- Supporting people including people with disabilities
- Supporting carers
- Promotion of Decent Homes and good housing standards in private sector housing
- Specialist housing support services and provision
- Housing renewal
- Strategic relationships with Registered Social Landlords and private sector housing providers
- Homelessness and Housing Advice.

#### **FINANCIAL**

#### **OBJECTIVE SUMMARY**

Ref.	Head of Service Ref.	Revised Estimate 2013/2014		Estimate 2014/2015
		£		£
			Office of the Chief Executive	
1	HP&P	608,830	Housing Renewal	575,665
		608,830	Total Office of the Chief Executive	575,665
			People Services	
2	HOC&S	16,249,590	Care and Support	0
3	HOP	57,135,343	Personalisation	56,681,609
4	HOSC	7,569,216	Strategic Commissioning	18,481,098
5	HOHSCL	1,217,649	Access to Housing	914,431
6	HOHSCL	3,043,245	Housing Related Support	2,279,360
		85,215,043	Total People Services	78,356,498
		85,823,873	TOTAL BUDGET	78,932,163

#### PROPOSALS FOR ADDRESSING BUDGET REDUCTIONS

2014/2015 will see a continuation of modernisation and improvement plans previously identified with an emphasis on increasing choice and control, supporting independent living, ensuring equal access to services, delivering overall improvement to people's health and well-being and the development of alternative service delivery options. Continued investment within these plans will help deliver value for money and ensure budget reductions are realised.

The increasing longevity of the national and specifically, the city's population continues to place significant pressure on Adult Social Services budgets. In addition, client expectations and increasing demand to support clients with complex cases to enable clients to maintain independent living, is requiring reconfigured services and additional investment, with additional provision included within the 2013/2014 budget.

Savings were achieved in 2013/2014 through following the portfolio's efficiency strategy with further budget reductions of £3.944m anticipated in 2014/2015. Plans are being implemented in respect of the following key strands of business:

#### Health and Social Care Integration

The development of integrated services and development of person centred co-ordinated care in localities to prevent hospital admissions and readmissions.

## REVENUE BUDGET 2014/2015 HEALTH, HOUSING AND ADULT SERVICES

#### **LATC Sunderland Cares**

The In-house Care and Support service moved to a LATC from the 1st December 2013. The establishment of a LATC has enabled the Council to become more focused in its crucial role as a place-shaping strategic commissioner. The separation of the Council's provider arm into a LATC will give greater opportunities to consolidate its provider options, enabling flexible solutions and the potential to develop business / generate income through innovative service provision to individual customers and commissioners. Savings will be achieved by reduction in overhead costs by operating more effectively and efficiently, generating income through increasing business opportunities and reviewing service models.

#### Further Implementation of Personalisation

The continued implementation of personalisation will allow individuals to have choice and control in respect of the care and support they receive to meet their assessed need and prevent admissions to residential and nursing care.

In 2015/2016 the Government is proposing minimum national eligibility standards. The proposal is to adopt the national criteria.

#### **PORTFOLIO GLOSSARY**

HOC&S	Head of Care and Support			
HOSC	Head of Strategic Commissioning			
HOP	Head of Personalisation			
HOHSCL	Head of Housing Support and Community Learning			

# REVENUE BUDGET 2014/2015 PUBLIC HEALTH, WELLNESS AND CULTURE

## **ROLES AND RESPONSIBILITIES**

The Public Health, Wellness and Culture Portfolio leads partners to achieve improvements in public health, health awareness and wellness in the city. The portfolio has responsibility to develop and promote the cultural strategy and initiatives.

The Portfolio has specific responsibility for the following activities and functions:

- Promotion of Public Health and Wellness
- Effective transition of public health responsibilities to the City Council
- Transformational approach to the achievement of improved health and wellbeing outcomes
- WHO EuroHealthy City Network
- Health awareness
- Healthy lifestyles
- Healthy environment
- Sports and Wellness initiatives and facilities
- Tourism, Resorts and Events

#### **FINANCIAL**

#### **OBJECTIVE SUMMARY**

Ref.	Head of Service Ref.	Revised Estimate 2013/2014		Estimate 2014/2015
		£		£
			Office of the Chief Executive	
1	HCLP	1,066,067	Events	1,074,835
2	DoCA&C	126,319	Tourism	127,754
3	DOPH	0	Public Health	0
		1,192,386	Total Office of the Chief Executive	1,202,589
			People Services	
4	HCS	719,606	Arts and Creative Development	763,632
5	HCS	1,157,893	Community Sports and Physical Activity Development	1,110,177
6	HCS	88,166	Grants to Community Projects and Miscellaneous Contributions	88,745
7	HCS	227,620	Heritage (including Fulwell Mill)	228,468
8	HCS	3,972,635	Libraries	3,987,661
9	HCS	1,984,453	Museums and Archives Service	2,055,003
10	HCS	345,568	Resorts	297,698
11	HCS	6,410,829	Sport and Leisure Facilities	6,039,840
12	HCS	1,257,158	Theatre	1,258,752
		16,163,928	Total People Services	15,829,976
		17,356,314	TOTAL BUDGET	17,032,565

# REVENUE BUDGET 2014/2015 PUBLIC HEALTH, WELLNESS AND CULTURE

#### PROPOSALS FOR ADDRESSING BUDGET REDUCTIONS

The Portfolio continues to review services in order to deliver savings and also to provide services in the most effective way possible. In 2014/2015 £3.031m savings are anticipated with plans being implemented in the following areas:

## People Based Commissioning Reviews - Public Health

The intent of the transition of Public Health to Local Government in April 2013 was to enable a more focused and aligned approach to addressing health and wellbeing. Savings are being generated through the development of our approach locally which includes a move away from commissioning separate unconnected services to supporting the delivery of an integrated wellness model. Through reprofiling monies into a range of areas, we will increase opportunities for people to make different decisions around their lives and activities leading to healthier outcomes for them and their families. Services influenced through this approach include NHS health-checks, adult obesity programmes, substance misuse, infection control and public health strategic resources.

#### Sport and Leisure Review

Cabinet agreed in October 2013 to explore the establishment of an alternative service delivery model for Sports and Leisure Facilities. Work undertaken concluded that a Joint Venture arrangement between the Council and a partner is the preferred option for the future model to operate and to manage the City's leisure complexes. Analysis undertaken suggests that, through achieving increases in participation and customer volumes, additional revenues will be delivered to contribute to the position.

#### **PORTFOLIO GLOSSARY**

DoCA&C	Director of Corporate Affairs and Communications	
HCS	Head of Community Services	
HCLP	Head of Community Leadership Programmes	
DOPH	Director of Public Health	

## REVENUE BUDGET 2014/2015 CITY SERVICES

#### **ROLES AND RESPONSIBILITIES**

The City Services Portfolio has responsibility for ensuring that the council and its partners succeed in making the city attractive and accessible for all. The Portfolio provides leadership for the council and its partners to ensure that the local environment is well managed and meets customer expectations.

The portfolio has specific responsibility for the following activities and functions:

- Management of Place
- Neighbourhood environmental services and street scene
- Highways, traffic and transportation
- Highways maintenance
- Strategic transport
- Parking and road safety
- Facilities management
- Registrars, cemeteries and crematoria
- Play Provision and urban games
- Grounds and building maintenance
- Waste Management including strategy, refuse collection and recycling
- Coastal Protection
- Seafront management
- Licensing, licensing regulation and Controlled Drinking Zones
- Trading Standards
- Public and environmental health

#### REVENUE BUDGET 2014/2015 CITY SERVICES

#### **FINANCIAL**

#### **OBJECTIVE SUMMARY**

Ref.	Head of Service	Revised Estimate 2013/2014		Estimate 2014/2015
	Ref.	2013/2014		
		£		£
			Office of the Chief Executive	
1	HP&P	(489,828)	Building Services	(346,105)
2	HSS	(671,869)	Bereavement	(846,911)
3	HSS	0	Contract and Compliance	0
4	HSS	707,210	Coroner's Court	721,234
5	HSS	0	Depots	0
6	HSS	0	Fleet	0
7	HSS	7,287,910	Highways and Transportation	7,298,857
8	HSS	6,369,100	Street Lighting	6,875,982
9	HSS	3,235,710	Network and Traffic Management	2,914,419
10	HSS	711,149	Parking Services	269,630
11	HSS	1,471,721	Public Protection and Regulatory Services	1,476,294
12	HSS	257,721	Registrars	236,420
13	HSS	10,980,957	Responsive Local Services	10,368,304
14	HSS	6,868,485	Waste Collection and Recycling	6,451,584
15	HSS	8,961,005	Waste Disposal	9,111,280
		45,689,271	Total Office of the Chief Executive	44,530,988
			Commercial and Corporate Services	
16	HCAP	0	Building Cleaning	0
17	HCAP	0	Civic Catering	0
18	HCAP	0	Civic Centre Management	0
19	HCAP	0	Facilities Management	0
20	HCAP	319,303	Public Conveniences	314,744
21	HCAP	(383,797)	School Meals	(213,706)
		(64,494)	Total Commercial and Corporate Services	101,038
	-	45,624,777	TOTAL BUDGET	44,632,026

#### PROPOSALS FOR ADDRESSING BUDGET REDUCTIONS

The Portfolio continues to review services in order to deliver savings and also to provide services in the most effective way possible. In 2014/2015 £4.203m savings are anticipated with plans being implemented in the following areas:

#### Review of Citywide Services

Whilst continuing with the commitment to retain weekly refuse collections through to 2016/2017, further savings will be delivered in Waste Collection through the implementation of a 4-day working week to coincide with the opening of the new waste transfer station at Jack Crawford House. The creation of new collection routes will enable the introduction of the most cost effective start / finish points and waste transfer tip locations in order to maximise route efficiency. Further savings will be introduced by moving to a shared service model through the South Tyne and Wear Waste Management Partnership and through planned reductions in the tonnage of waste disposed of.

The continuation of the Transport and Fleet review will further rationalise and reduce the scale of the council's fleet, ensure better vehicle utilisation based on new management and monitoring systems and ensure more efficient hire and maintenance arrangements.

#### REVENUE BUDGET 2014/2015 CITY SERVICES

#### Car parking

Delivery of the new Parking Strategy will achieve savings through the implementation of a Local Parking Permit Scheme in the City Centre to improve parking utilisation and support local business, introducing seafront and onstreet parking charges, by taking advantage of commercial opportunities to generate new income streams, improving enforcement arrangements and reviewing parking charges.

#### Pest Control

The approach to maximising income generation within the Portfolio includes the introduction of charging for pest control (excluding rat control) in line with other local authorities, with further savings being delivered through consequential staffing reductions.

#### **Bereavement Services**

Following the review last year to simplify the charging policy for burial services, further savings will be delivered through an increase in charges for burial and cremation.

#### Highways and Network Management

Building on member engagement through Place Boards, savings will be delivered through the prioritisation of the Highways Maintenance budget and the multi-skilling of highways inspectors to carry out on-the-spot repairs. Further savings will be delivered within Highways and Transportation and Network Management through the further roll-out of the Technical Consultancy model of operation that will allow the service to more flexibly meet the design requirements of revenue and capital schemes, by maximising income earning opportunities and by focussing on the delivery of statutory functions.

In addition, officers are working alongside the council's PFI contractor to develop opportunities to reduce the cost of energy, primarily in relation to Street Lighting. Capital investment, to take account of improvements in technology, will be considered on an invest to save basis.

#### **Responsive Local Services**

A review of operational arrangements for Responsive Local Services will deliver a major redesign of the service, including the integration of existing fixed term and apprentice staff and the creation of a further 30 new apprentice positions. The review maintains the Area Response Manager arrangements which have proved successful and will focus on rationalising and re-engineering operational supervision.

The portfolio continues to work closely with the successful school meals consortium to ensure a high quality schools service is provided at low cost. This close working relationship will be required in 2014/2015 to assess the likely impact of the proposed free school meal for nursery and primary school children.

#### **PORTFOLIO GLOSSARY**

HCAP	Head of Corporate Assurance and Procurement			
HP&P	Head of Planning and Property			
HSS	Head of Street Scene			

## REVENUE BUDGET 2014/2015 RESPONSIVE SERVICES AND CUSTOMER CARE

#### **ROLES AND RESPONSIBILITIES**

The Responsive Services and Customer Care Portfolio champions improvement in the responsiveness of services to local needs and customer feedback. The Portfolio provides leadership for the continuing development of area arrangements as a principal means of improving the relevance of services to local communities and circumstances. The Portfolio has responsibility for championing the continuing improvement of customer care policy and practice. The Portfolio is also responsible for developing the community's capacity to engage in the shaping, delivery and review of services and their neighbourhoods and provides leadership for the Council and its partners in order to make a safer City.

The Portfolio has specific responsibility for the following activities and functions:

- Responsive Local Service Area Committees
- Area Committees, Partnerships and Area Boards
- Local Area Plans
- Area Budgets including the Community Chest
- Customer care policy and practice
- Contact Centre and Customer Services Network including Customer Services Centres
- Community development
- Adult and community learning
- Section 17 responsibilities
- Safer Sunderland Partnership
- Anti-social behaviour
- Drugs awareness, prevention and treatment
- Local multi-Agency Problem Solving Groups (LMAPS)
- Community Resilience

#### **FINANCIAL**

#### **OBJECTIVE SUMMARY**

Ref.	Head of Service Ref.	Revised Estimate 2013/2014		Estimate 2014/2015
		£		£
			Office of the Chief Executive	
1	HoCSD	0	Customer Service Network	0
2	HoS&AA	2,156,833	Area Arrangements	2,151,386
3	HoS&AA	1,676,666	Strategic Initiative Budget / Community Chest Grant	1,676,666
4	HoS&P	313,731	Safer Communities	341,580
		4,147,230	Total Office of the Chief Executive	4,169,632
			Commercial and Corporate Services	
5	HCAP	92,274	Area Facilities	92,502
		92,274	Total Commercial and Corporate Services	92,502
			People Services	
6	HOSC	19,968	Family Adult and Community Learning	28,356
7	HOP	122,140	Drug Awareness, Prevention and Treatment	117,757
8	HOHSCL	412,577	Anti-Social Behaviour	422,221
		554,685	Total People Services	568,334
		4,794,189	TOTAL BUDGET	4,830,468

## REVENUE BUDGET 2014/2015 RESPONSIVE SERVICES AND CUSTOMER CARE

#### PROPOSALS FOR ADDRESSING BUDGET REDUCTIONS

The Portfolio continues to review services in order to deliver savings and to provide services in the most effective way possible. Plans for 2014/2015 are being implemented in the following areas:

#### **Customer Services Network**

The enabling role the Portfolio undertakes remains central to the strategy of delivering improved services for lower cost. The Customer Services Work Programme already has, and will continue to, drive forward customer focused improvements across a wide range of important services. With virtually all service areas now migrated to the Customer Service Network, the focus has changed to deepening the customer offering to enable decision making at the earliest point in the interaction. This will involve cutting the cost of the supply chain by removing all non-value adding activity from the customer journey. The portfolio will continue to focus upon developing greater e-enablement and automation supporting both improved access to services and efficiencies in service delivery. The portfolio will also concentrate on gathering valuable customer intelligence to inform future delivery arrangements and to ensure need is being met and outcomes are being improved.

The implementation of more efficient ways of working, reduced levels of demand and a growing number of customers migrating to online services will enable the delivery of these savings through reduced staffing levels whilst maintaining high quality services. Recent examples of success include the launch of the new online school admissions tool where over 70% of all admissions have this year been made on-line. This has enabled significant savings in printing, distribution and data input and has delivered a much improved service to the customer.

#### Area Arrangements

The Portfolio continues to embed as a way of working the Area Committees and Board roles in influencing the design, delivery, review and commissioning of public services at a local level. Critical to this is the ongoing development of the communities' capacity to engage in the shaping, delivery, review and provision of public services through these newly introduced area arrangements.

Unutilised Strategic Initiative Budget balances of £0.5m will be utilised to support the overall council budget in 2014/2015.

## PORTFOLIO GLOSSARY

HCAP	Head of Corporate Assurance and Procurement
HoCSD	Head of Customer Service Development
HoS&AA	Head of Scrutiny and Area Arrangements
HoS&P	Head of Strategy and Performance
HOHSCL	Head of Housing Support and Community Learning
HOSC	Head of Strategic Commissioning
HOP	Head of Personalisation

#### 2013 - 2014 SCHOOL PERFORMANCE

# REPORT OF HEAD OF SERVICE: EDUCATIONAL ATTAINMENT AND LIFELONG LEARNING

#### 1. PURPOSE OF THE REPORT

- 1.1 To receive a presentation regarding school performance data for the academic year 2012 2013.
- 1.2 Beverley Scanlon, Head of Education Attainment and Lifelong Learning and a School Improvement Service member will be in attendance to provide Members with information and progress.

#### 2. BACKGROUND

- 2.1 The council is committed to raising standards of achievement across all key stages, listening to those who use its services.
- 2.2 This report presents an overview across the full range of academic outcomes and the key priorities for the school improvement service.
- 2.3 In light of the proposed inspection of local authorities there is a clear need to ensure that members of scrutiny have a good understanding of the academic performance of across the City.

## 3. Outcomes of performance analysis

Detail of current position for EYFS and Key Stage 1, 2 and 4 will be provided during the meeting.

- 3.1 The <u>framework for the inspection of school improvement service</u> has now been published. HMCI may cause a local authority to be inspected, in relation to its support and challenge for schools and other providers, so that they improve, including where one or more of the following apply including particular reference to the highlighted bullet point below:
  - "where attainment levels across the local authority are lower than that found nationally and/or where the trend of improvement is weak."
  - "where rates of progress, relative to starting points, are lower than that found nationally and/or where the trend of improvement is weak."
- 3.2 The school improvement team has carried out a thorough analysis of standards across the City for the academic year 2012/2013 and will report to Members the key themes emerging from this analysis.

## 4 RECOMMENDATION

4.1 The Scrutiny Committee is recommended to consider and comment on the information provided regarding school performance data.

**Contact Officer:** Beverley Scanlon; Head of Service for Educational

Attainment and Lifelong Learning.

Email: Beverly.sclanlon@sunderland.gov.uk

Telephone:

#### SCRUTINY COMMITTEE

#### **13 FEBRUARY 2014**

## BUILDING PARTICIPATION IN PHYSICAL ACTIVITY, LEISURE AND SPORT

## 1. PURPOSE OF THE REPORT

- 1.1 The purpose of this report is to inform Scrutiny Committee of the work being undertaken to develop a policy position for participation in physical activity, leisure and sport.
- 1.2 The report also asks Scrutiny Committee to commission the Public Health, Wellness and Culture Panel to act as the consultative group to gather views and comments to contribute to the production of the policy position.

#### 2. BACKGROUND

- 2.1 As Members may be aware, Scrutiny Committee led on the development of a Olympic and Paralympic Legacy Plan as part of a policy review for 2011/12; Building a Sustainable and Lasting Legacy in Sport and Physical Activity.
- 2.2 Following the completion of all actions associated with this work plan, it is proposed that the next step is to establish a policy position for physical activity, leisure and sport. The policy position will provide a new strategic direction of travel and one which engages and involves partners in achieving shared priority outcomes for the people of Sunderland.

#### 3. CONTEXT

- 3.1 Sunderland, in common with the rest of the North East region has relatively low, static levels of participation when compared with the national position.
- 3.2 Sport England's Active People Survey shows that Sunderland has made significant progress in the last year by increasing its performance from 32.1% in 2012, to 34.0% in 2013, for those residents (16+) participating in sport and physical activity once per week. This position is now only slightly behind the national average of 35.7%.

#### 4. CURRENT POSITION

4.1 The challenge facing the Council is to create the conditions for more people to become more active more often, whether in informal activity such as going for a walk with friends, cycling to work, having a swim, or in more formal activity such as joining a sports club or gym. Adopting a strategic approach to improving participation levels will enable us to maximise the impact that physical activity and sport has in Sunderland. Specifically, our proposed approach may include but may not be limited to:

- a) impacting on the greatest number of people (children and adults)
- b) enabling children and young people to have the best start in life and form good habits
- c) supporting people in communities that are benefiting least from the opportunities that being physically active brings
- d) providing universal access to our sport and leisure facilities and where possible to supporting sporting excellence.
- 4.2 There is strong evidence to suggest that by increasing participation this will make a positive contribution not only to health and wellbeing, but also the wider social and economic shared objectives of the Council and its partners. More specifically it will ensure the effective planning and co-ordination of an integrated range of opportunities to increase participation, meet the needs of residents, and in doing so impact on the following key areas:
  - Health & Wellbeing
  - Skills and Attainment
  - Community Cohesion
  - Creating Confidence and Opportunities
- 4.3 The policy position will inform the future development of physical activity, leisure and sport in Sunderland, underpinning all action planning, investment and the design and delivery services. Ultimately it will enable the Council and key stakeholders and partners to make a real and positive impact on quality of life in the city by achieving a range of outcomes.

#### 5. RECOMMENDATIONS

- 5.1 Scrutiny Committee is asked to:-
  - Note the content of this report.
  - Commission the Public Health, Wellness and Culture Panel to drive the policy position forward and act as a consultative group in the process.

**Contact Officer:** Name Victoria French

Email Victoria.french@sunderland.gov.uk

#### **13 FEBRUARY 2014**

## **SCRUTINY COMMITTEE**

## **SCRUTINY POLICY REVIEWS 2013/14**

## REPORT OF THE CHIEF EXECUTIVE

#### 1. PURPOSE OF THE REPORT

1.1 To provide the Scrutiny Committee with the draft recommendations of two of the scrutiny policy reviews undertaken by the Lead Scrutiny Members and their supporting Panels.

#### 2. BACKGROUND

- 2.1 The scrutiny operating commissioning model is now in its second year. As part of the arrangements the Scrutiny Committee commissioned the Lead Scrutiny Members along with their respective scrutiny panels to undertake up to two policy reviews during 2013/14, the topics having been brought forward from discussions at the Annual Scrutiny Debate in May 2013.
- 2.3 Detailed evidence gathering for the two policy reviews before Committee has taken place since June 2013, with the City Services and Children's Services Scrutiny Panels agreeing the content, conclusions and recommendations of the final reports at meetings in January and February 2014. The final reports of two policy reviews are attached (Reports A and B) and are summarised below:-

Report	Panel	Policy Review Topic
7A	Children's Services	Child Obesity
7B	City Services	Alcohol and Licensing in Sunderland

#### 3. POLICY REVIEWS 2013/14 – PROPOSED RECOMMENDATIONS

## Children's Services Scrutiny Panel

- 3.1 The recommendations of the Child Obesity Scrutiny Policy Review 2013/14 are:-
- (a) That research is conducted, through Public Health Strategy, to establish the impact of the School Food Plan on schools following the introduction of reforms and associated additional funding in September 2014;

- (b) That Public Health and Planning teams within the local authority look to conduct joint training sessions related to Health Impact Assessments (HIA) considering the practicalities to incorporating HIAs within the planning process;
- (c) That data gathered from the National Childhood Measurement Programme (NCMP) along with intelligence gathered from the impact of other obesity and lifestyle programmes, including LAF Programmes and community based or led services across Sunderland, is utilised to model and target intervention resources effectively; and
- (d) That Public Health Strategy explore and consider ensuring that key policy documents including the Joint Strategic Needs Assessment, the Joint Health and Wellbeing Strategy, and other local needs assessments and strategies, take into account realistic opportunities to increase active travel.

## City Services Scrutiny Panel

- 3.2 The recommendations of the Alcohol and Licensing Policy Review 2013/14 are:-
- (a) That further work be undertaken to assess evidence from Accident and Emergency in order to identify any areas of the city that may demonstrate a link between the level of crime and disorder and the number of licenced premises;
- (b) That the Council, in consultation with partners, considers whether there is any evidence of a need for a Cumulative Impact Policy in any part of the city;
- (d) That the Council investigates the activities of premises selling takeaway food in relation to the delivery of alcohol with a view to obtaining evidence which may inform future licensing decisions;
- (e) That the Council, at the next revision of the Licensing Policy Statement, includes a model condition which would require an alcohol licensee to be a member of a relevant Pubwatch Scheme;
- (f) That the introduction of a voluntary agreement with licensed premises for a suitable closing hour be explored firstly with partners and then, if necessary, with the relevant Pubwatch scheme in any appropriate areas of the City;
- (g) that the Council lobbies central government to introduce measures to tackle the low unit cost of alcohol sold in many supermarkets and other off licensed premises, which can lead to the excessive consumption of alcohol and associated harm to health, and the disparity in cost with alcohol sold at on-licensed premises where alcohol consumption occurs in a regulated environment;

(h) That the Place Boards receive information on licensing law in order to facilitate the assistance of residents in pursuing their rights to apply for the review by the Council of the licences of premises that they feel create problems for the community.

## 4. RECOMMENDATION

4.1 It is recommended that the Scrutiny Committee considers and endorses the two scrutiny policy reviews presented at **Appendices A** and **B**, in particular the recommendations as outlined in section three of this report, prior to submitting to the Cabinet at its April meeting.

#### 5. BACKGROUND PAPERS

• Scrutiny Committee Agenda and reports: 13 June 2013

**Contact Officer:** Helen Lancaster, Scrutiny Coordinator

Helen. lancaster@sunderland.gov.uk

## Children's Services Scrutiny Panel Policy Review 2013 – 2014

## **Child Obesity**

## **Draft Report**

## **Contents**

1	Foreword from the Scrutiny Lead Member	2
2	Introduction	3
3	Aim of Review	3
4	Terms of Reference	3
5	Membership of the Panel	
6	Methods of Investigation	
7	Findings of the Review	5
8	Conclusions	16
9	Recommendations	17
10	Acknowledgments	18
11	Background Papers	18
Apı	pendix 1	19

## 1 Foreword from the Scrutiny Lead Member for Children's Services

Child obesity is regarded as a global epidemic and continues to be a worldwide health concern to developed countries including the UK. There are many factors which contribute to obesity levels including the consumption of unhealthy foods, a lack of exercise, a lack of sleep and the socio-economic situation to name a few. Children who are classed as obese are at far greater risk of developing serious medical conditions including Type II diabetes, asthma and musculoskeletal disorders.



Modern society looks to make things easier, quicker more convenient and in doing so often removes the physical aspects from life. People use cars more and more instead of walking or cycling, young people are obsessed with social media, computer games and the internet to the detriment of playing games or sport, and food is fast, on the go and calorie laden rather than a home cooked family shared experience. In gathering our evidence it was good to see strong examples of projects and programmes that are looking to address these changes by offering cooking on a budget, taster sessions in sports and games and interventions that look to support families in improving their lifestyle choices.

Increasingly we hear the term 'the obesogenic environment' and how a variety of social, cultural and environmental factors are contributing towards the obesity problems within communities and regions. The prevalence of fast food takeaways, the demise of the traditional high street and the ever increasing pace of life all contribute and influence an individual's lifestyle choices. The battle against obesity is only just beginning and the importance of gathering extensive data and intelligence will be paramount to ensure that local authorities and their key partners remain proactive in providing targeted programmes and interventions for local communities.

I would like to take this opportunity to express my gratitude to all the witnesses and council officers who gave of their time to provide invaluable evidence to the panel. I would also like to thank my colleagues on the Children's Services Scrutiny Panel who all contributed their time, experience, knowledge and enthusiasm to this review.

Councillor Debra Waller, Scrutiny Lead Member for Children's Services

## 2 Introduction

2.1 The Scrutiny Debate provided a variety of scrutiny topics for potential review during the coming year. The Children's Services Scrutiny Panel, commissioned by the Scrutiny Committee, agreed to undertake a spotlight review around the issue of child obesity in Sunderland.

## 3 Aim of the Review

3.1 To look at how Sunderland City Council and its partners are tackling child obesity.

## 4 Terms of Reference

- 4.1 The title of the review was agreed as "Childhood Obesity" and its terms of reference were agreed as:
  - (a) To investigate the effectiveness of current obesity programmes that the Council undertakes or commissions:
  - (b) To consider the drivers and changes in national policy around child obesity and how this is reflected at a local level;
  - (c) To examine the importance of multi-agency/multi-setting approaches in tackling child and family obesity;
  - (d) To explore some of the social determinants on child obesity including the council's scope of influence on such factors.

## 5 Membership of the Panel

5.1 The membership of the Children's Services Scrutiny Panel during the Municipal Year is outlined below:

Cllrs Debra Waller (Scrutiny Lead Member for Children's Services), Florence Anderson, Anthony Farr, Bob Francis, Doris MacKnight, Robert Oliver, Philip Tye, Linda Williams, and co-opted member Rose Elliott.

## 6 Methods of Investigation

- 6.1 The approach to this work included a range of research methods namely:
  - (a) Desktop Research:
  - (b) Use of secondary research e.g. surveys, questionnaires;
  - (c) Evidence presented by key stakeholders;
  - (d) Evidence from members of the public at meetings or focus groups; and,
  - (e) Site Visits.
- 6.2 Throughout the course of the review process the panel gathered evidence from a number of key witnesses including:
  - (a) Nonnie Crawford Director of Public Health;
  - (b) Lorraine Hughes Public Health Lead;

- (c) Victoria French Assistant Head of Community Services;
- (d) Tracy Webb Senior Specialist Dietician Sunderland Hospitals;
- (e) Professor Mike Kelly Director of the Centre of Public Health (NICE);
- (f) Simon Marshall Headteacher Highfield Community Primary School;
- (g) Christine Bulmer Wellness Programme Manager;
- (h) Felicity White Head of Nutrition & Dietetics;
- (i) Dan Hattle Planning Implementation Technical Manager.
- 6.3 All statements in this report are made based on information received from more than one source, unless it is clarified in the text that it is an individual view. Opinions held by a small number of people may or may not be representative of others' views but are worthy of consideration nevertheless.



## 7 Findings of the Review

Findings relate to the main themes raised during the panel's investigations and evidence gathering.

## 7.1 What is Obesity?

- 7.1.1 Overweight and obesity are defined as abnormal or excessive fat accumulation that may impair health. Body Mass Index (BMI) is a simple index of weight-for-height that is commonly used to classify overweight and obesity in adults. It is defined as a person's weight in kilograms divided by the square of their height in metres (kg/m2). The World Health Organisation (WHO) definition is:
  - a BMI greater than or equal to 25 is overweight
  - a BMI greater than or equal to 30 is obesity.
- 7.1.2 BMI provides the most useful population-level measure of overweight and obesity as it is the same for both sexes and for all ages of adults. However, it should be considered as a rough guide because it may not correspond to the same degree of fatness in different individuals.
- 7.1.3 Children need a healthy, balanced diet that gives them enough energy to grow and develop. This means that children usually need to take in more energy than they use and this extra energy forms new tissues as they grow. However, if children regularly take in too much energy, this is stored as fat and they will put on excess weight. According to WHO, in 2010, there were around 40 million children under the age of five who were overweight worldwide. In the same year, three out of 10 children aged two to 15 were obese in the UK alone.
- 7.1.4 Data for Sunderland over the past two years shows that the prevalence of obesity among Reception year children, at 10 per cent, is close to the regional and national average (9per cent). It should be noted that there are areas in Sunderland where the local prevalence of obesity is anywhere between 13 per cent and 17 per cent. At Year 6 (ages 10-11) 21 per cent of children are obese and has fallen from a peak in 2011/12 of 24 per cent and is also close to regional averages, the national average is 19 per cent. However, as with Reception year data there are areas where this average can range from between 26 per cent and 34 per cent.
- 7.1.5 In adults obesity is established using waist circumference and the Body Mass Index (BMI), in children and adolescents it is more complex as they are still growing and BMI differs between boys and girls. To address this children and adolescents' weight status in the UK is assessed by reference to the BMI percentile charts which are comparable growth charts. Each child has its own growth chart where weight and height information is plotted. There are trigger points on the chart which alerts practitioners when action is required.

0 - 5 Percentile – Underweight

5 - 85 Percentile - Healthy Weight

85 - 95 percentile - Overweight

95 - 100 percentile - Obese

-

<sup>&</sup>lt;sup>1</sup> Public Health Advice, Information and Intelligence for Gateshead, South Tyneside and Sunderland. December 2013.

7.1.6 Actions are triggered from 85th percentile. The term 'excess weight' is used to describe children whose weight is found to be greater than 85th percentile which includes overweight and obese.

## 7.2 National Policy Context

- 7.2.1 The importance and implications to the nation's health of obesity has not been lost on government with the introduction of a raft of reports, policies and strategies on obesity since 2004. The House of Commons 'Report on Obesity' (2004) highlighted the need for joined up solutions requiring cultural and societal changes and as a result obesity was identified by the UK Government as a policy priority.
- 7.2.2 Healthy Lives, Healthy People A Call to Action on Obesity (2011) recognises the scale of the obesity issue and endeavours to explain the importance on economic and social levels. The report is intended to act as a rallying cry to everyone. The approach through national ambitions, around a sustained downward trend in the level of excess weight in children by 2020 and a downward trend in the level of excess weight averaged across all adults by 2020, illustrates what could be achieved if everyone works together.
- 7.2.3 The main components of this new approach are outlined as:
  - (a) *Empowering Individuals* through the provision of guidance and a focus on equipping people to make the best possible choices.
  - (b) Partners to play a full role through developing a greater role for business, other partners in change4life and the food and drinks industry.
  - (c) Local government to lead in driving health improvements and harnessing partners at a local level through the freedom to determine local approaches which work for local people and for the specific population groups facing the greatest challenges.
  - (d) Build the evidence base through recognising that there is a need to further develop the evidence on effectiveness and cost effectiveness in many areas of action on overweight and obesity.
- 7.2.4 Healthy People, Healthy Lives Our Strategy for Public Health, (2010), indicates schools and local communities will be empowered to provide opportunities to forge local partnerships with the intention of delivering better health outcomes for children and young people.
- 7.2.5 Healthy Lives, Healthy People: Update and Way Forward introduced reforms to the Public Health system to come under local authority control from April 2013. Local authorities will now take the lead for improving health and coordinating local efforts to protect the public's health and wellbeing. The document clarifies the role of local authorities and the Director of Public Health in relation to health improvement, health protection and population healthcare.
- 7.2.6 Recent figures from the HSE giving statistics on obesity, physical activity and diet for England(2012) indicated that children living in the highest income quintile are also the least likely to become obese. The proportion of children who were overweight (including obese) generally increased as the income quintile decreased.

- 7.2.7 The National Institute for Clinical Excellence (NICE) has in the past recommended that any interventions or programmes should be based on:
  - Careful planning taking into account the local and national context and working in partnership with recipients;
  - A sound knowledge of community needs;
  - Existing skills and resources by identifying and building on the strengths of individuals and communities and the relationships within communities.
- 7.2.8 NICE have also identified and commented on what it terms a 'paucity of data on the cost effectiveness of interventions, particularly interventions undertaken in the UK and with more than a year follow up'. NICE highlighted the lack of evidence surrounding the cost effectiveness of interventions which focus largely on diet, physical activity or behavioural treatments. To this end NICE has recently published guidance (October 2013) and recommendations on lifestyle weight management services for overweight and obese children and young people aged under 18.
- 7.2.9 The Secretary of State for Education is to re-introduce compulsory competitive sport and PE back into the National Curriculum. Following on from the London Olympics which 'inspired a generation' the Government's new PE curriculum will see pupils from the age of seven comparing personal bests at the running track and learning to swim at least 25 metres using a range of swimming strokes. Children will also take part in competitive football, netball, cricket, hockey and tennis matches as part of a normal school week. The changes will:
  - Enable pupils to be physically active for sustained periods of time;
  - Develop pupils' competence in a broad range of physical activity programmes;
  - Provide opportunities for pupils to engage in competitive sport and activities and help pupils to lead healthy and active lifestyles.
- 7.2.10 The Government is also set to make cookery lessons compulsory for pupils aged 7 to 14 from September 2014 in a bid to improve their diets. Government advisers Henry Dimbleby, son of broadcaster David, and John Vincent, founders of the Leon fast-food chain, have also proposed that head teachers ban pupils from bringing in packed lunches or leaving school premises during their lunch break in an effort to get young people to eat healthier cooked meals.

## 7.3 Local Policy Context

- 7.3.1 While national policies demonstrate the need to reduce current obesity levels if serious health consequences for future generations are to be avoided, on a local level the Clinical Commissioning Group has reflected this with four out of the five localities in Sunderland listing childhood obesity as one of the top six priorities in their Clear and Credible Plans. The current strategy (NHS SoTW Overweight and Obesity Strategy) was published in 2010 and is in need of a refresh to reflect recent changes in structure, policy and legislation, specifically Healthy Lives Healthy People: A Call to Action on Obesity (2011).
- 7.3.2 Halting and reducing childhood obesity is a key local priority of the Joint Strategic Needs Assessment, Sunderland Strategy 2008-2025 and Corporate Plan 2012/12-2014/15 and is identified within council service plans and partnership plans, such as the Children and Young People Plan Strategy 2010/2025 and the Public Health

Plan 2013-15. It is also important that there are strategic linkages of plans to help ensure actions and measures are complementary and add value to one another, whilst maximising the potential partnership and multi-agency working for better outcomes for children and young people.

- 7.3.3 Breastfeeding support continues to improve, reflected in increased levels of initiation and continuation, which is shown to be an important part of efforts to reduce levels of childhood obesity. In Sunderland there is still a long way to go until breastfeeding is considered the norm, however good quality ante-natal and post-natal support is pivotal in supporting those mothers who choose to breastfeed. Public Health funding continues to support services including a Public Health Midwife and peer support services. There is clearly a continued drive to increase rates of breastfeeding within Sunderland and is recognised in a number of key policy documents.
- 7.3.4 Sunderland's Child Poverty needs assessment also identifies that there is a correlation between low income and a greater risk of obesity in childhood as well as adulthood. Local and national data tells us that children who grow up in poverty are more likely to suffer from poor health and less likely to access cultural and leisure activities. Recent data for Sunderland indicates that over the past six years the gap between the prevalence of obesity among the most disadvantaged and the most advantaged socioeconomic groups has widened for both Reception and Year Six children<sup>2</sup>.

## 7.4 Changing Behaviours and Promoting Healthy Lifestyles in Sunderland

## Change4Life

- 7.4.1 One of the most recognisable brands in health improvement is the Change4Life programme. It is a brand that is both trusted and utilised by the public, private and voluntary sector organisations. The goal of change4life is fundamentally to help all families in England eat well, move more and live longer and its ambition is to create a movement in which everyone in society can play a part, leading to essential changes to those behaviours that can help people lead healthier lives. The Department of Health intend it to become the sole branded programme for all healthy lifestyle information, products and tools for families and adults.
- 7.4.2 Change4life is supported by a wide range of national and local supporters all sharing the goals and ambitions of the programme. It is interesting to note that Change4life has had the fastest awareness build of any government campaign according to independent audits by the Central Office of Information, with 88 per cent of mothers with children, 11 years old or under, recognising the change4life brand<sup>3</sup>.
- 7.4.3 The Change4Life campaign was launched in Sunderland in August 2013 with events running at various locations across the city highlighting to families the benefits of improved diets, exercise and community involvement. Sunderland also has a number of key initiatives that support the Change4Life objectives and look to promote the healthier lifestyles in young people and their families. This includes secondary schools games organisers who are working with feeder primary schools on a range of activities designed to promote the Change4Life objectives. There is an amount of ring-fenced funding within school budgets for this and it can help to

-

<sup>&</sup>lt;sup>2</sup> Public Health Advice, Information and Intelligence for Gateshead, South Tyneside and Sunderland. December 2013.

<sup>&</sup>lt;sup>3</sup> Change4Life tracking study, TNS/BMRB, 2010

support a range of out of school activities, training and support for families to help young children become more active and also support parents in making healthier lifestyle choices for the whole family.

7.4.4 This development and introduction to Change4Life for children and their families early into school life can help to change attitudes and lifestyle choices. It can also provide a link for those individuals and families that need extra support to consider and become involved in one of the LAF programmes.

## Children's Centres

- 7.4.4 The various Children's Centres across Sunderland provide a range of universal support programmes to aid the early development of children through a variety of courses including Busy Bodies which aims to keep children healthy, active and on the move and, Time for Rhyme which helps grow confidence and develop a child's speech. There are also more specific provisions that centre around nutrition and healthy eating including Cooking on a Budget which instructs parents how to make healthy meals as well as developing budgeting skills and making the most of ingredients. Cooking with Kids also provides a free two hour session, once a week, for four weeks. The sessions include tips for cooking on a budget, introducing healthy options while parents have fun preparing and cooking food with their children (birth to four years).
- 7.4.5 The GIGGLES programme has also been developed with Children's Centres to provide support for young children, whose weight is above the healthy range, and their families. The programme is family centred and aims to be a fun and exciting way to learn about healthy lifestyles and how families can make changes to their lifestyles to help their child to reach his/her healthy weight. Topics include portion size, reading food labels, managing difficult behaviour, fussy eating and the benefits of physical activity. The GIGGLES programme is available to all families who have pre-school children to four years old.

"All the sessions were helpful and fun for kids."

"Playing and getting exercise he didn't know he was getting."

Feedback from families on the Giggles Programme

## The National Child Measurement Programme

- 7.4.6 The National Child Measurement Programme (NCMP) was established in 2006 to measure the weight and height of children in reception class (aged four to five years) and year six (aged 10 to 11 years) to assess overweight children and obese levels within primary schools. This data can be used at a national level to support local public health initiatives and inform the local planning and delivery of services for children. The programme is now recognised internationally as a world-class source of public health intelligence and holds UK National Statistics status. The NCMP was set up in line with the Government's strategy to tackle obesity and to:
  - inform local planning and delivery of services for children;
  - gather population-level data to allow analysis of trends in growth patterns and obesity:
  - increase public and professional understanding of weight issues in children and be a vehicle for engaging with children and families about healthy lifestyles and weight issues.

Children's heights and weights are measured and used to calculate a BMI centile. The measurement process is overseen by trained healthcare professionals in schools.

- 7.4.7 The Panel noted that participation in the programme was not compulsory, but non-participation was on an opt-out basis only. Before the programme starts each school year, local authorities write to the parents and carers of all children eligible for measurement to inform them of the programme and to give them the opportunity to opt their children out. Until March 2013 PCTs were responsible for the collection, holding and processing of NCMP data. However, following legislation changes local authorities are now responsible for the collection of NCMP data. Local authorities are asked to collect data on children's height and weight from all state maintained schools within their area. The data is collated and validated by the Health and Social Care Information Centre (HSCIC).
- 7.4.8 Sunderland has a 97 per cent inclusion rate in the NCMP programme. It was also recognised by the Panel that children with certain disabilities and medical conditions were excluded from the measurement programme, as such measurements would be inappropriate. Although it is not possible to openly share individual results, including with participating schools, all parents are informed directly of their child's measurement outcome. In Sunderland once a child is classified as overweight or obese through the NCMP the parent receives a letter with a Change4Life leaflet and a link to the website along with a self-referral form to a weight management scheme. This gives parents the option to be proactive and also through self-referral there is the greater likelihood of taking up and completing the course. The Panel acknowledged the importance of having parents on board along with schools to provide and promote a healthier lifestyle.

## Sunderland Lifestyle, Activity and Food (LAF) Programme

7.4.9 The Sunderland LAF Programme, funded through the Public Health budget, is an integral part of Sunderland City Council's plans to combat child obesity in conjunction with the Government's National Obesity Strategy. The LAF programme is available to any child aged 5-15 years who is above the 91<sup>st</sup> centile on the UK BMI chart. The programme looks to encourage and support children and their families to eat well, become more active and ultimately live longer. Young people identified can be triaged to a LAF programme only, LAF programme and dietitian, dietitian only (for initial assessment then if suitable transferred to LAF), dietitian only (for initial assessment then if suitable transferred to LAF and a 1:1 review following the programme) or dietitian only with 1:1 follow up.

"The visit from the LAF team to our school has had a positive impact on the children. They have an increased understanding of the importance of exercise and eating healthy foods."

Bishop Harland Primary School

7.4.10 Members highlighted the difficult and sensitive nature of the subject and that a lot of parents do not see the overweight issue within their own family. They therefore do not address the problem and fail to engage readily with services and the LAF programme. Due to these factors it can be very difficult to engage with those that the programme is aimed at, and that would benefit from it. A range of promotional and awareness raising methods have been developed to overcome this situation. These include:

- A range of leaflets for referring agents, self-referral and the next steps following referral;
- LAF promotional DVD which is played across the city in GP Practices, Wellness Centres and Children's Centres;
- LAF Facebook page;
- Assembly presentations at primary and secondary schools including the distribution of self-referral leaflets;
- Drop-in sessions at secondary schools;
- Local media coverage;
- o Taster sessions; and
- Attendance at a variety of community events across the city.
- 7.4.11 The LAF Team has also increased its involvement with the National Childhood Measurement Programme (NCMP) including the delivery of a pilot measurement programme in schools aimed at Years Three, Four and Five. This has seen the team engage with over 3,000 children around prevention and further enhanced the opportunities to promote the programme directly to those most in need.

"It was good to see so many children had a good idea of what constitutes a healthy diet following the session."

New Penshaw Academy

7.4.12 It was noted that during 2012/13 a total of 306 children and their families were referred to the LAF programme, of which 191 were self-referrals, with 159 of these families starting the programme. Both services accept referrals from over 125 GP's and practice nurses from all 59 GP practices across the city. In addition other referral routes included school nurses, health visitors, paediatricians, allied health professionals, social workers, Community and Adolescent Mental Health Services and self-referral.

"Working with the LAF programme, has really helped to bring the importance of healthy eating to the children and their families."

Broadway Junior School

7.4.13 Members of the Panel noted that the LAF programme ran as an eight week block intervention programme with sessions lasting between 1½ to 2 hours. These sessions are delivered from a range of venues including schools, church halls, community venues and leisure facilities across the city. The programme includes education around portion sizes, practical cooking and nutritional information, as well as physical activity sessions that include swimming, gym sessions, dance, zumba and sports. The LAF team will also signpost families to additional existing activities across Sunderland.

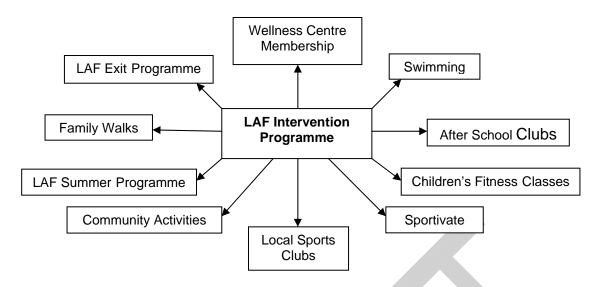


Figure 1: Typical activities available to families on the LAF Programme

7.4.14 Like with many interventions families can often struggle on their own following the initial eight week LAF programme so with this in mind monthly follow up sessions, with the LAF team, are offered. These monthly follow up sessions allow families to try new activities as well as the continued measurement of the child. Most follow up sessions involve physical activity and allow the team to stay in contact with families which can lead to greater adherence to the lifestyle ideals of the programme and ultimately improved long term results.

"The programme has helped me loads, my mam works in a bakery and would always be bringing things home. I only have them once a week and I have lost weight as well as this my confidence has improved."

LAF Programme Participant

7.4.15 The LAF programme has enjoyed great success and has supported over 881 families since it began in 2010. Following completion of the programme many have seen good results, increased confidence and self-esteem and have shown positive lifestyle changes. This was illustrated to the Panel when they met with a family who had been on the LAF programme and there was clear evidence of the confidence in the young person and a positive attitude to continue to make healthy lifestyle choices. However, the problem still exists that it is difficult to get families engaged with the programme, it is hoped that through the increased involvement of schools with the Change4Life programme from a primary age and the support and drive of headteachers, secondary schools games organisers and governing bodies that this reluctance can be broken down.

## Specialist Childhood Weight Management Service

7.4.16 Working as an integrated part of the LAF programme is the Specialist Childhood Weight Management Programme which caters for children and young people (aged between 0-16 years) and their families where the child has been identified as having a BMI on or above 99.6<sup>th</sup> centile on the UK BMI or above the 91<sup>st</sup> centile with additional complex needs. The nature of the work undertaken by the Specialist Childhood Weight Management Service has resulted in long term contact with families who often have very complex needs. Due to the complexities encountered, interventions are tailored to meet the specific requirements and needs of each individual and family, this can include 1:1 appointments with a dietitian, group work with a dietitian or a combination of these with attendance on a LAF programme. The

interventions are aimed to be holistic in approach and focused on helping families to make sustained changes to tackle the young person's unhealthy weight.

"All advice provided helped to change my child's lifestyle, also made my child look at the things that we needed to change."

Comment on Specialist Childhood Weight Management Programme

- 7.4.17 The weight management programme interlinks and works in conjunction with the LAF programme and in moving forward the Local Authority and NHS are looking at developing further an integrated wellness service model that provides for the multiple lifestyle risks that many people in Sunderland have. The aim will be to have services that are more aligned to the needs, assets and values of local communities so that there is a co-design approach, working with families, which eventually develops into a co-production model.
- 7.4.18 It was acknowledged by Members that often a lot of work was required with families to unpick many of the 'myths' and 'misinformation' that exists around food and diet. It was also highlighted that it was not necessarily foods that were unhealthy but diets, the importance was to ensure moderation and portion control. It was essential that there was a consistency of message on and around diet.
- 7.4.19 The programme continues to see a significant number of children and has focused very clearly on seeing families on a 1:1 basis through an increased availability of appointments in a variety of settings and at convenient times. The service continues to have a positive impact on children and their families through weight management, lifestyle choices and general wellbeing.

## Family Feedback

- 7.4.20 The true measure of such programmes and interventions are the outcomes for the young people and their families and while weight measurements and BMI calculations provide a very quantifiable assessment of progress, in talking with families it is clear that there are other positive benefits and outcomes. Members of the Panel met with a family who had undertaken, and continue to be involved with, the LAF programmes and it was evident that healthy lifestyle changes were not the only outcomes of involvement.
- 7.4.21 It was understood by Members that R (young person who provided evidence to the Panel) had been bullied through early school life and had been referred to the Specialist Childhood Weight Management Programme via the hospital. It was interesting to note that such a big step was undertaken by the whole family and the whole family supported each other. It was clear that R had undertaken a number of physical activities as part of the LAF programme and R informed the Panel that LAF activities were more enjoyable than those at school. R explained that in the LAF programme everyone was treated as an equal and was of a similar ability, with the programme designed to develop skills and enjoyment. Through these programmes R has made new friends and has increased his own confidence, which was evidenced by Members through R's attendance at the scrutiny panel meeting.
- 7.4.22 The single biggest change that the family made to their lifestyles was around portion sizes. The family, it was acknowledged, were not eating particularly unhealthily but needed advice and support around meal sizes and quantities. Also with the whole family in support changes are so much easier to adopt. In fact the family made a very simple change to help combat this issue, they bought smaller

- plates. RP (young person's parent) also highlighted the ability to contact the service for support and guidance at various times to help R and the family from straying off course.
- 7.4.23 The family had no reservations about undertaking the programme as they had, importantly, acknowledged that there was a problem. R also stated that all the LAF team were very approachable and very friendly which makes the programme very accessible and enjoyable.

## 7.6 The School Setting

- 7.6.1 Children divide the majority of their time between home and school and it is in these settings that children will work, play, rest and eat. So important to the issue of childhood health that the Government commissioned John Vincent and Henry Dimbleby, the founders of the food company Leon, to tackle the poor public image of school meals. The School Food Plan suggests a link between nutrition and academic performance highlights that parents currently spend almost £1bn on packed lunches but only 1 per cent of them actually meet nutritional standards. In contrast, scientific studies show most school meals are a healthier option.
- 7.6.2 The report also suggests a range of measures for headteachers to increase take-up of school meals. They include banning unhealthy packed lunches full of sugary drinks, crisps and sweets, or even a total ban on all packed lunches. Children could also be barred from leaving school premises at break time, preventing them from buying unhealthy food, such as takeaways. But schools should also make their meals more exciting and ensure unhealthy snacks are not served during midmorning breaks.

	Total Schools	ccs	Opt Out	% Take- Up of	Pupil Roll - CCS	Take- Up	% Take- Up
Primary	82	74	8	Schools 90.2%	17,806	10,305	57.9%
Secondary	17	4	13	23.5%	3,401	1,831	53.8%
Nursery	9	9	0	100.0%	720	168	23.4%
Special	7	6	1	85.7%	466	346	74.2%
TOTAL	115	93	22	80.9%	22,393	12,650	56.5%

Figure 2: Sunderland School Meal Take-Up

- 7.6.3 In investigating some of the themes highlighted by the School Food Plan the Children's Services Scrutiny Panel visited Highfield Community Primary School to discuss school lunches, packed lunches and general issues around children's diet. Highfield Community Primary School has a well above average proportion of pupils known to be eligible for pupil premium, which provides additional funding for children in the care of the local authority, children of service families and pupils known to be eligible for free school meals.
- 7.6.4 The school was specifically chosen due to its lunchtime policy of not allowing pupils to bring packed lunches. In speaking with the Headteacher it was noted, by Members, that the school had opened five years ago with children coming from various schools within the area, and in these previous schools packed lunches had been a regular part of school life. The Headteacher discussed how the implementation of school meals for all, in place of packed lunches, had been managed concluding that communication was the key. Before implementing what was in essence a radical policy into the school it was important to ensure that key

- groups including school governors, teachers and support staff were on board before any such changes were communicated to parents.
- 7.6.5 Members were informed, during their visit, that the Senior Management Team of the school was a visible presence every morning, lunch and home time to speak with parents regarding any issues relating to these changes or other more general issues. This added to teachers speaking with classes and also assemblies about the changes and why they were happening, through to inviting parents into school to sample the quality of school meals, had helped to make the transition. However it was reported that the school had faced a number of parents with issues relating to these changes but through a firm approach, supported by the whole school, backed by sound reasoning and justification for the actions the Headteacher and school successfully implemented a new school lunch policy.
- 7.6.6 The School was identified, by the Scrutiny Panel, as part of the school meals consortium (local authority provision) and offered a two choice lunch option every day for pupils. The school was also very responsive to the needs of its pupils and works closely with families where pupils are proving difficult to feed. The Headteacher explained that there were a lot of 'narrow' and/or traditional diets within the school and part of the role of the school was to engage with and educate pupils to broaden their tastes over time. There was also a senior member of staff at the pass everyday working and communicating with the children, ensuring that all pupils had a meal and supporting those with 'narrow' or traditional diets to broaden their tastes. In conjunction with this the School also runs cookery courses for parents. The Headteacher explained the importance of engaging with pupils around eating habits from a very early age otherwise there was always the risk that these habits become established and extremely difficult to change.
- 7.6.7 Crucially a real driver for healthy eating in the school was identified as family learning. The school holds cookery lessons with a 'party' at the end of the course where the food is prepared and cooked by the parents. The Headteacher highlighted the importance of developing relationships within the community and that involving those families that were clearly seen as community leaders also aided the initiative and made implementation and involvement easier.
- 7.6.8 The Headteacher informed the Panel that school results were very positive with pupils narrowing the gap in attainment by Year One and by Year Six pupils attainment was above the Sunderland average. These improvements cannot be simply attributed to a healthier diet or pupils eating a hot meal at lunchtime and it would be foolish to say otherwise. However, the Headteacher certainly believed that it contributed to these successes through improved concentration from healthier, nourished pupils.
- 7.6.9 The Food Plan is supported by the Department of Education who are to invest £17.4 million over the next two years, including £4.8m to help thousands of schools get help to increase take-up of school food, £9.6m to help schools get ready to provide school meals to all infant pupils in England from September 2014, and £3m to ensure healthy breakfasts are available for thousands of children who arrive at school hungry. It will be interesting to monitor and review the impact of these reforms and additional funding on school food standards.
- 7.6.10 In considering the debate around packed lunches and school meals the Scrutiny Panel Members invited a group of secondary school pupils to attend a meeting and

discuss the pros and cons of packed lunches and school meals. The pupil's comments are detailed in the table below:

PACKED	LUNCHES	SCHOOL	LUNCHES
Positive	Negative	Positive	Negative
Cheaper	Sweets	Hot well-cooked dinners	Price
Supervised	No hot food	Variety of drinks	Overall poor standards
Your choice of food	Crowd	Nice area to sit in	Tougher dinner nannies
No queues	Not enough seats	Healthy Portions	Overcrowded, not enough seats
Pick healthy choices	No hot food	Clean	Expensive
Quick	Fizzy Drinks	Spacious	Dinner ladies aggressive
Wide variety of the healthy eatwell plate	Crisps	Healthy	Lines are poorly organised
Uncrowded	Area untidy, unorganised	Veg & Meat	Queues!!
Respectful	Chocolate	You don't have to carry your food around all day, more hygienic.	Bad food e.g. poorly cooked, hair in food, lack of food, poor sandwiches
Fruit	Cake	Variety of hot & cold meals	Sweet puddings & custard
Can provide a 'healthy lunch'	Stodgy puds	Different food everyday	Long Queues, it affects our lessons
Own choice	Crisps	Wide choice	Litter
Yoghurt	Litter!!	Can be cheap and tasty	Temptation
No queue in packed lunch hall	Kids can bring in items of food/drink which aren't healthy	Food is high quality and changes	Thumb print machines always breaking
Know you'll have something you like	Same thing every day in some cases	Most foods are healthy	Sometimes you can't get dinner because you've queued too long
Cheese	Could fill with unhealthy food inside	Large portions	Dirty rubbish, litter and food left on table
Sandwiches	You can choose what you want which can turn out unhealthy	Vegetables, meat, pasta	Fatty foods, not monitored so you could buy loads of fatty foods and get away with it.
		Convenience of hot food on site	Limited menu options

Figure 3: Pupil comments on school meals and packed lunches

- 7.6.11 The Scrutiny Panel also surveyed a number of schools about lunchtime policies and it was noted that the majority of schools do operate a form of lunchtime 'lockdown' whereby pupils are prohibited from leaving the school site at lunchtimes. However, some schools will allow pupils to go home at lunchtime provided that parental permissions have been given.
- 7.6.12 Many schools do not operate a packed lunch policy as there are issues related to the managing and policing of any such policy. It was also noted that those who did operate such a policy faced significant opposition from parents over specific elements including not allowing sugary or fizzy drinks, chocolate and sweets etc. Some schools operating packed lunch policies do try to monitor what students consume although sometimes have fallen short of banning certain foods. While other schools actively discourage fizzy/sugary drinks and will confiscate cans if seen. Schools surveyed argued that there was always drinking water available so that students do not necessarily have to buy drinks. Some schools were also looking to promote their own site-made packed lunch bag, containing healthy choice items. Other schools were providing a pre-order grab and go healthy choice packed lunch, thereby offering healthy alternatives to traditional school meals.
- 7.6.13 Schools also promote healthy lifestyles in a number of ways particularly through the curriculum, Sunderland Healthy Schools, Healthy Early Years and Personal, Social, Health & Citizenship Education (PSHCE). Some schools even maintain their own

gardens where the children grow fruit, vegetables and herbs, which encourages young people to learn about healthy eating. The produce is also used in the kitchens so pupils witness and understand the whole food cycle from planting through to eating. Also many schools offer a wide range of sporting and physical activity opportunities with PE as part of the curriculum. Some schools also promote healthy eating cookery workshops which encourage students to cook and eat healthily.

## 7.8 Community Projects

## Stay & Bake

7.8.1 Members visited a Stay & Bake course as part of their review into childhood Obesity. It was an opportunity to understand how the Stay and Bake sessions work and how they interact and engage with hard-to-reach families around a number of key themes. The development of cooking skills and greater awareness of nutrition are only part of the benefits from the sessions, as it also allows secondary messages to be relayed to parents around key issues. In tackling child obesity such courses can act as a springboard to families cooking healthier meals, eating together and taking a greater interest in what they eat.

"I have loved this course. It has given me confidence to experiment more at home."

Stay and Bake Participant

7.8.2 The Stay and Bake course was developed from a workshop between West Children's Centres and Pennywell Early Years' Centre in 2012 where the key issues for under five year olds and their families were identified as obesity, oral health, bottle/breast feeding, speech/language development and money management. The aim of the 'cooking on a budget' style courses are to engage more effectively with hard-to-reach families needing support in the five identified areas. With parents attending the course an opportunity is created to invite specialist speakers to attend the sessions and talk with parents while their food is cooking, the secondary message. At the end of each session, parents are joined by their children to eat the food they have just cooked together for lunch.

"My little girl is so fussy but she has tried the food we made and enjoyed them. We made the food at home too."

Stay and Bake Participant

7.8.3 The courses have had a number of outcomes including the implementation of healthy eating at home, recipe requests at home from children, instigating community interest from other parents to attend the course and multi-agency interaction was very positive. The courses have continued to engage with Stay and Bake parents through follow-on courses around food hygiene, first aid, employability skills and fitness & healthy eating. The retention rates have been high with 40 per cent of parents who have attended every session going onto employment, education or training. All attendees reported feeling fitter and happier with two parents also having stopped smoking. Further feedback from previous courses highlights that parents are using their knowledge to help other family members with their cooking and healthy eating.

"We specifically supported three 'fussy eaters', focussing on encouraging them to sit at the table, participate in the meal time and ultimately to choose to try new foods."

Stay and Bake Course Supervisor

7.8.4 Members of the Panel were informed that some of the families who had been involved with the course had lacked even basic equipment in their kitchen at home, which included a cooker, fridge, bowls, and utensils. This obviously put these families at a disadvantage from many other families in being able to prepare and cook fresh healthy meals for their families. As part of the course the group would also be taken shopping to show the types and variety of foods that could be bought on a budget and how this equated to family meals. The courses were also an opportunity to get people to try new foods. Members were informed that over the six week course a variety of meals were cooked each week with ingredients being supplied through the course. The meals cooked were manageable and cost effective using simple everyday ingredients.

## Other Projects

- 7.8.5 There are many other projects and community initiatives that aim to provide opportunities for young people and their families to improve their lifestyle choices. This includes family health projects that deliver practical information and skills development around food safety, cooking, healthy eating and providing exercise opportunities. Such projects within communities also provide valuable links with LAF project workers, exercise class providers and other partner agencies providing a multi-agency approach to improving children and their families' lifestyle.
- 7.8.6 Easington Lane Community Access Point have developed in association with MBC Ceramic an innovative project that looks to encourage both changing lifestyles around food and diets and providing the skills to families to develop healthy eating. The project, which is supported by the Council's Coalfields Area Committee, will also introduce ceramics as a tool to look at producing good food on a low budget. The project will also facilitate the production, by the children, of a recipe book and ceramic bowls and will be taken to the voluntary and community sector networks for wider circulation and the project will also work with local groups and schools.
- 7.8.7 There are also numerous sports and physical activity courses which run through the school holidays that provide a combination of physical activity and sports sessions for young people. These are often delivered by the existing Local Authority commissioned youth provision services and can link in and access LAF project workers to compliment their work with information around nutrition and healthy eating. The youth provision across the city already has established relationships with many young people and can provide an access route for a number of services as well as promoting and signposting young people to a variety of services for support and help.
- 7.8.8 In Sunderland, like many cities, the football club is at the heart of the community and it is important that it recognises this responsibility and is able to use its effect as a role model to help to positively influence many of the young people who so avidly support the club. The Foundation of Light (formerly SAFC Foundation) is the official charity of Sunderland Football Club. The Foundation engages over 42,000 children, young people and families per year, using football and the SAFC brand to deliver education, health and sports programmes. Programmes include bespoke projects enhancing the national curriculum across all key stages; health and wellbeing initiatives and multi-sports coaching and targeted youth provision. The Foundation's 'Tackle It' programmes use a combination of sports coaching, classroom and workshop sessions to teach people about positive choices which impact on their academic, health and social lives. Tackle It Health/Fit for Football addresses key issues in health, nutrition and exercise which can then be incorporated into

everyday activity, facilitating and encouraging a healthy lifestyle by the whole family. The Foundation has strong links with the local authority and often delivers such projects in partnership with Sunderland City Council and other partner organisations.

## 7.9 The Obesogenic Environment

7.9.1 The term 'obesogenic environment' is often cited and has been defined as the 'sum of the influences that the surroundings, opportunities or conditions of life have on promoting obesity in individuals and populations'. The term embraces the entire range of social, cultural and infrastructural conditions that influence an individual's ability to adopt a healthy lifestyle.

## Active Travel & Physical Activity

- 7.9.2 The Department of Health (DH) recommends that children over five should engage in at least 60 minutes of moderate to vigorous intensity physical activity every day. Physical activity that can be incorporated into everyday life, such as brisk walking and cycling, has been found to be as effective for weight loss as supervised exercise programmes. Creating an environment that encourages or promotes walking and/or cycling as part of everyday life can have a significant impact on public health. The Government sees this as an essential component of a strategic approach to increasing physical activity and may even be more cost-effective than other initiatives that promote exercise, sport and active leisure pursuits.
- 7.9.3 Sunderland has looked to promote the benefits of cycling through large scale events like the Sunderland Big Bike Ride which first took place in May 2011, attracting over 500 participants, and continues to go from strength to strength. The cities Walking, Cycling and Active Travel network groups also continue to work together to examine opportunities for new provision and improve cycling and walking infrastructures in the city.
- 7.9.4 The Local Transport Plan, setting out priorities and objectives for the development of transport, for Tyne and Wear (Gateshead, Newcastle, North Tyneside, South Tyneside and Sunderland) has clear objectives for promoting and improving the access to cycling and walking within the region. The Plan contains both cycling and walking strategies which look to achieve improved accessibility by prioritising walking and cycling; providing an improved context for public transport and reducing the over reliance on motor cars. In Sunderland accessibility will be integral to all master plans and development briefs for the city.
- 7.9.5 Local authorities also have an important influence over whether planning applications for new developments prioritise the need for people to be physically active as part of their daily life. Public Health England recognise that people are more likely to walk and cycle if there are destinations (such as shops, schools and employment) within walking and cycling distance. Joint Strategic Needs Assessments (JSNAs), joint health and wellbeing strategies, and other local strategies also present opportunities to consider the roles of walking and cycling. These opportunities all present numerous potential benefits for policy areas such as air quality, community safety, social inclusion, road safety, and public health.
- 7.9.6 The JSNA around increasing and improving physical activity is currently being refreshed but it is clear that Sunderland through a variety of initiatives, including Change4Life, LAF Programmes, Active Sunderland and school sports, want to

encourage young people to be more active and importantly enjoy the sports and physical activity they undertake. It can help develop a healthy lifestyle approach and encourage more young people and their families to become more active as sports skills are developed. In speaking with Professor Kelly, Director of the Centre of Public Health (NICE), it was acknowledged how important the local environment was to encouraging sport and physical activity through the accessibility of sports, physical activities, green spaces, and facilities. It was noted that across the city there were a range of partners and established sports clubs contributing to sport and physical activity opportunities for residents of the city.

## Healthy Food Choices

'The increase in fast food outlets will be a contributory factor in the growth of the obesogenic environment.'4

- 7.9.7 Improving the quality of the food environment, and in particular around schools, has the potential to influence families and children's food-purchasing habits, possibly influencing future diets. Action on the food environment is supported by the NICE public health guidance, 'Prevention of Cardiovascular Disease'. In this NICE recommends encouraging planning authorities "to restrict planning permission for takeaways and other food retail outlets in specific areas (for example, within walking distance of schools)".
- 7.9.8 The National Planning Policy Framework (NPPF) makes it the duty of local planning authorities (LPAs) to promote healthy communities. Local plans should "take account of and support local strategies to improve health, social and cultural wellbeing for all".
- 7.9.9 There has been extensive media coverage of a number of local authorities looking to use planning to restrict hot food takeaways as a way of tackling the levels of obesity in both young people and the adult population. A number of LPAs have such policies or draft policies to do just this. As would be expected these are urban authorities with high levels of deprivation. In a review conducted by LGiU (Local Government Information Unit) it was found that 15 councils had supplementary planning documents (SPDs) that focused on hot food takeaways or had a wider SPD on retail, shopping and town centre activities.

#### **CASE STUDY**

Takeaways near schools in Salford could be banned from selling "hot food over the counter" before 17:00 to encourage children to eat healthily. The ban would affect new outlets opened within 400m (1,300ft) of a school.

The Draft Planning Policy has been out for consultation and recommends that no over the counter hot food sales are conducted before 5pm from fast food outlets. The consultation, despite widespread media coverage, only received 22 responses of which 7/8 were specific objections to either restricting people's choice or business.

This potential planning restriction could not be implemented retrospectively and would apply only to future take away outlets. There is also an issue around the classification of such premises and this would not cover newsagents, mini-supermarkets, garages and bakeries all of which can provide hot food of a similar nature.

Also in speaking with Salford City Council officers it was highlighted that if the restriction was subject to an appeal an independent appeal board could take a very different view and this could jeopardise the enforcement of the policy.

Salford City Council

7.9.10 Most of the policies, and the Panel's own research corroborates this, are based on restricting access to hot food takeaways through some form of exclusion zone to designated areas or imposing specific opening time restrictions on new premises. Local concerns can also play a factor through potential increases in anti-social behaviour, late night noise, litter and crime. An overconcentration of fast food outlets can also affect a local environment and remove the diverse mixture of shops that can create a vibrant high street and encourage young people and families to invest both physically (through walking to the shops) and financially.

Local Authority	No. of Fast Food Outlets	Population at 2010	Crude rate per 100,000 population
Darlington	105	100,843	104
Durham	397	510,804	78
Gateshead	185	191,690	97
Hartlepool	105	91,304	115
Middlesbrough	140	142,370	98
Newcastle	274	292,179	94
North Tyneside	167	198,478	84
Northumberland	220	311,991	71
Redcar & Cleveland	113	137,398	82
South Tyneside	120	153,670	78
Stockton	159	192,389	83
Sunderland	251	283,509	89

Figure 4: The Prevalence of Fast Food Outlets in the North East Source: Public Health England

7.9.11 It is also worth considering that a number of authorities have had their planning decisions challenged through the appeals process. While some of these appeals have been successful many have also been rejected. The common challenge being the lack of direct evidence to link takeaway proximity with health outcomes, in many cases the existence of an exclusion zone may be a consideration in an appeal, but the decisions are very often made on other planning grounds.

#### **CASE STUDY**

Sandwell Council adopted an SPD for hot food takeaways in 2012, which included a 400m buffer near schools. In one appeal, it was noted that as there was little support from the school affected and little secondary evidence, the application was approved. Council officers reported that they have subsequently made efforts to work more closely with public health colleagues and to engage with schools on the issue.

All subsequent appeals that have gone to the Planning Inspectorate have been dismissed, so the SPD appears to have been effective.

Sandwell Council

**Source**: Healthy People, Healthy Lives Briefing. Public Health England. November 2013

7.9.12 Public Health England advocates that health professionals concerned with the rise and proliferation of fast food outlets should look to local councillors and lead officers to act as champions over the issue and liaise with planning officers. There is also the opportunity to set up Health Impact Assessment (HIA) training for public health and planning teams with the ultimate aim of looking at the practicalities and process for incorporating HIAs into the planning process. 7.9.13 The fact still remains that, at present, there is a lack of an evidence base to support any causal links between fast food outlets and obesity and this puts LPAs in a much weaker position if and when challenges arise. In conversation with Professor Kelly, the Panel were aware that NICE has called upon local authorities to use their existing powers in order to control the number of takeaways and other food outlets in an area, particularly near schools. Professor Kelly also highlighted the importance of developing local practices within a multi-agency field of diet, physical activity and environment to influence strategies that help people to change. NICE are very keen to urge local authorities to engage with local communities to identify the environmental barriers, and improve access to healthy eating.

## Lifestyle & Social Pressures

- 7.9.14 UK culture often stigmatises the overweight and obese and this is reinforced by the fashion industry and media, impacting on the psychological well-being of children. This can manifest itself in low self-esteem, low self-confidence and can often lead to bullying issues which may result in comfort eating. It is at this point that the problem becomes circular often developing into a downward spiral. However, as already highlighted the causes of obesity are extremely complex and include numerous factors including genetics, lifestyle, environment, culture and economics.
- 7.9.15 Added to this is the fact that over the last two decades there have been significant changes to the way in which we live our lives, and these have impacted on children and young people. Technological advancements have changed the way children play and spend their free time. Children play video games, surf the internet and use social media and mobile phones on an ever increasing basis, all of which a very sedentary functions. Parents are also more inclined to drive their child to places and may be anxious if their child is playing out, often out of genuine concern from all too frequent incidents reported in the media. Eating habits have changed too. Children tend to graze by repeatedly snacking and eating and drinking more high energy, calorie laden foods but fail to use up the energy or calories they consume due to lack of physical activity.
- 7.9.16 In speaking with young people Members discovered just how brand conscious, in relation to food and drink, young people really are. Members asked a number of young people to recognise food and drink products and restaurant chains only from their logo. It was interesting to see that the young people recognised the brands very easily and this illustrated the power of advertising on creating brand awareness in young people. This was reinforced by Professor Kelly who reported that the commercial sector has much better understanding of communities and its demographic customer base and reacts better to changes in local populations or trends. The retail food sector is no different and is able to tailor their offer to the needs of specific areas and it is a strategy that is very well developed.

#### 8 Conclusions

The Panel made the following overall conclusions:-

8.1 Obesity is now being referred to as a ticking time bomb so critical is the situation. The World Health Organisation calls it a global epidemic with over one billion adults overweight. Perhaps more concerning is that childhood obesity is also reaching epidemic proportions with 17.6 million children under 5 estimated to be overweight worldwide. The problem is global and accounts for 2-6 per cent of total health care costs in several developed countries and the true costs are far greater when

- obesity-related conditions are included. These stark figures are clearly not lost on the UK government with a raft of policies and strategies focusing on and driving for improvements to these extremely important issues.
- 8.2 Change4Life is an important campaign which provides a multimedia marketing approach that helps to raise awareness to the lifestyle issues associated with obesity and has had a positive impact on recruiting families to sign up to the campaign nationally. Change4life has had a tremendous impact but how do we know that families in need of help are the ones signing up to the campaign? Other than parents, school is the one place of fundamental influence on children's habits including eating and physical activity programmes. Therefore by promoting change4life and its various sub-brands in school provides children and families with the information to start to make changes in their lifestyles and be able to recognise change4life logos on healthy products.
- 8.3 The Sunderland children's weight management service, known locally as the LAF Programme, which includes community based programmes and a hospital based clinician led programme are well established and continue to deliver very positive outcomes for those involved. The instigation of self-referral routes to the programme has helped to make access for young people and families much easier. However it still remains a concern that many families do not recognise or deny any problems and fail to engage with the LAF Programme. The team use a variety of methods to improve referrals and the development of links with schools through the Change4Life initiative may help to encourage families to seek further support once engaged. The greater shift toward family focused provision could also help, and its virtues were well illustrated by the family interviewed by the Panel. This could be delivered as part of the integrated wellness service model.
- 8.4 The paucity of research around child obesity is recognised by NICE and organisations are only just beginning to gather data and develop research. To this end NICE have recently published guidance which is aimed at local commissioners, the NHS and providers of community-based services that take a lifestyle approach to tackling overweight or obesity in young people. It also goes to highlight the importance of the National Childhood Measurement Programme (NCMP) as a vehicle for collecting data and is an important scheme that provides evidence to help develop and target interventions. The interrogation of this and other data could also help to identify localities and population groups that are of greatest need. The NCMP could also provide the impetus to follow-up on those individuals who opt out of the measurement programme and also those identified as overweight or obese. The continued use of the NCMP will increase the evidence base available to the local authority and health partners and continue to develop a picture of Sunderland leading to the identification of trends and patterns which could assist the future development of intervention programmes.
- 8.5 Schools look set to be a key battleground for health professionals and policy makers in the fight to improve children's diet. The School Food Plan supports important reforms, from September 2014, to promote the provision and take up of healthy school food and the banning of packed lunches. As the Panel's research confirms the drive to implement such radical changes lies with the management structure within each school and ultimately the headteacher. Many schools canvassed are acutely aware of the importance of a healthy meal at school but also of the practicalities of policing children's lunches, and it is often difficult for schools to prioritise obesity as an issue. Schools do look to address the issue through

specific focus on curriculum work, school meal policies, nutrition and physical activity guidelines, lunchtime pupil management, work with parents, out of hours provision. This is most effective when recognised as part of a more comprehensive strategy.

- 8.6 The School Food Plan has many positive recommendations and in speaking with a number of young people highlighted a number of interesting factors that could further contribute to its success. To be truly effective perhaps young people need a greater involvement and understanding over food choices and their eating environment to ensure that the school meal offer is as attractive as it can be to young people. It will be of interest to review the impact of the School Food Plan on schools following the introduction of reforms in September 2014.
- 8.7 Community focused interventions look to support families and young people to develop their skills around cooking, nutrition and other healthy lifestyle choices. A number of area committees are aiding the drive to tackle obesity issues through supporting a number of community based projects that aim to promote and develop family skills around cooking, physical activity and healthy lifestyle choices. These are positive steps and can help develop that whole family approach and also provide the spur that some families may need to take further support through access to more intensive support provided by Sunderland LAF programmes.
- 8.8 The Stay and Bake Courses have received positive feedback from many of the participants and the establishment of cookery courses for families on a budget are initiatives that are being used or developed in many community and school settings which again support the whole family approach. The ability of such courses to also provide additional information around many other healthy lifestyle issues including orals hygiene, debt management etc. only helps to strengthen the support available. Again it will be important to review these programmes and look to measure the outcomes in terms of the difference these courses can make to families lifestyle and the choices they make.
- 8.9 The increased reliance on the car over the last fifty years has contributed to the decline in people walking and cycling. This steady decline mirrors the increase in the proportion of inactive, overweight and obese people within the population. Public Health England recognises that US research has indicated that each additional kilometre walked per day is associated with a 4.8 per cent reduction in the likelihood of obesity; conversely each additional hour spent in a car per day increases the likelihood of obesity by 6 per cent. In looking to boost active travel local authorities can provide a cost-effective investment to tackle obesity and support the active transport components within local transport plans. As well as supporting evidence based guidance from NICE and the Association of Directors of Public Health. Active initiatives like the Sunderland Big Bike also helps to promote active travel and the local transport plan and JSNA both set out clear priorities and objective for developing and supporting active travel locally and regionally.
- 8.10 Fried chicken, beef burgers, pizza, kebabs the list of fast food options goes on and on and is almost as endless as the number of outlets that seem to flourish in town and city centres. The vibrancy of the local environment, brought about by a mixture of retail outlets on the high street, is in danger of being lost or overwhelmed by fast food takeaways, money lending shops and licensed betting offices. Increasingly local authorities are looking to planning policy to prohibit or restrict fast food takeaways and promote healthy communities. There are of course issues with this

and gathering evidence that directly links takeaway proximity with health outcomes remains difficult. However this should not deter from the opportunity for both planning and public health teams to explore the practicalities of health impact assessments within the planning process in relation to fast food takeaways.

8.11 The way young people and families play, interact and eat has changed in line with modern fast paced lifestyles and the traditional physical activities associated with play have often been replaced by more hi-tech sedentary pastimes. There is no doubt that the rise in obesity and child obesity is at the forefront of global, national and regional policy makers as the issue has no signs of declining. The importance of focusing on prevention and treatment with families is crucial and through developing robust evidence bases, demonstrated by the NCMP, policy makers can look to targeted interventions. However the impact of interventions will need to be monitored closely, and as the evidence grows policy makers and service designers will need to determine those interventions that prove most effective in the battle against obesity.

# 9 Draft Recommendations

- 9.1 The Children's Services Scrutiny Panel has taken evidence from a variety of sources to assist in the formulation of a balanced range of recommendations. The Panel's key recommendations are as outlined below:-
- (a) That research is conducted, through Public Health Strategy, to establish the impact of the School Food Plan on schools following the introduction of reforms and associated additional funding in September 2014;
- (b) That Public Health and Planning teams within the local authority look to conduct joint training sessions related to Health Impact Assessments (HIA) considering the practicalities to incorporating HIAs within the planning process;
- (c) That data gathered from the National Childhood Measurement Programme (NCMP) along with intelligence gathered from the impact of other obesity and lifestyle programmes, including LAF Programmes and community based or led services across Sunderland, is utilised to model and target intervention resources effectively;
- (d) That Public Health Strategy explore and consider ensuring that key policy documents including the Joint Strategic Needs Assessment, the Joint Health and Wellbeing Strategy, and other local needs assessments and strategies, take into account realistic opportunities to increase active travel.

# 10. Acknowledgements

- 10.1 The Committee is grateful to all those who have presented evidence during the course of our review. We would like to place on record our appreciation, in particular of the willingness and co-operation we have received from the below named:-
  - (a) Nonnie Crawford Director of Public Health;
  - (b) Lorraine Hughes Public Health Lead;
  - (c) Victoria French Assistant Head of Community Services;
  - (d) Tracy Webb Senior Specialist Dietician Sunderland Hospitals;

- (e) Dan Hattle Planning Implementation Technical Manager;
- (f) Professor Mike Kelly Director of the Centre of Public Health (NICE);
- (g) Simon Marshall Headteacher Highfield Community Primary School;
- (h) Christine Bulmer Wellness Programme Manager;
- (i) Felicity White Head of Nutrition & Dietetics;
- (j) Stay and Bake Participants;
- (k) Staff and Pupils from Thornhill School;
- (I) LAF Programme Participants and Families.

# 11. Background Papers

- 11.1 The following background papers were consulted or referred to in the preparation of this report:
  - (a) Obesity and the environment: increasing physical activity and active travel. Public Health England. 2013;
  - (b) Obesity and the environment: regulating the growth of fast food outlets. Public Health England. 2013;
  - (c) Healthy Lives, Healthy People: A call to action on obesity in England. Department of Health. 2011;
  - (d) Healthy People, Healthy Lives Briefing. Public Health England. November 2013:
  - (e) Change4Life: Three Year Social Marketing Strategy. Department of Health. 2011;
  - (f) Obesity: working with local communities. National Institute for Health and Clinical Excellence. 2012;
  - (g) Obesity, hot food takeaways and planning: Salford and beyond. Local Government Information Unit. 2013:
  - (h) The School Food Plan. Henry Dimbleby and John Vincent. 2013;
  - (i) The views of young people in the UK about obesity, body size, shape and weight: A systematic review. University of London. 2013; and
  - (j) Sunderland Lifestyle, Activity and Food (LAF) Programme and Specialist Childhood Weight Management Service: Annual Report. Sunderland City Council. 2013.

# **Appendix B**

# **City Services Scrutiny Panel Spotlight Policy Review 2013 – 2014**

# Alcohol and Licensing in Sunderland Draft Report

# **Contents**

1	Foreword from the Scrutiny Lead Member	2
2	Introduction	3
3	Aim of Review	3
4	Terms of Reference	3
5	Membership of the Panel	4
6	Method of Investigation	4
7	Findings of Review	5
8	Conclusion	18
9	Recommendations	20
10	Acknowledgements	21
11	Background Paners	21

# 1 Foreword from the Scrutiny Lead Member for City Services

It gives me great pleasure to introduce the City Services Scrutiny Panel's policy review into Alcohol and Licensing in Sunderland.

At the start of the year, when the Scrutiny Committee was considering the range of issues it wished to examine, the Panel was asked to undertake a brief spotlight review into Alcohol and Licensing in Sunderland.

The Panel's review has focused on operation of licensing policy in Sunderland and the new powers available to the council under recent licensing legislation and the extent to which the council may wish to exercise those powers.

In presenting our findings, the Panel considers that it is important to bear in mind that the majority of drinkers consume alcohol in a responsible manner and that it would be wrong and counter- productive for the Council to approach licensing policy in a high handed and draconian manner.

It is also vital to recognise the important role of well run pubs and clubs in the fabric of social life and as part of a vibrant city centre. The council and its partners have an important role in promoting the livelihood of the licensed trade and the contribution it makes to the city economy.

However, the Panel do have a number of concerns relating to the low price of alcohol in many of the city's supermarkets and off licences, its increasingly widespread availability and the use of inappropriate marketing and promotions often aimed at the young. There is strong evidence to suggest that this can encourage severe alcohol misuse which in turn can lead to long term harm. There is also evidence to suggest cheap alcohol can encourage both preloading and binge drinking which are associated with increases in alcohol-related violence.

Clearly, the misuse of alcohol and its associated problems is a complex issue involving a wide range of social and cultural factors which are largely outside of local authority control. However, licensing policy is one of the tools that can have a direct impact and just as importantly send out a message to the public.

In conclusion, I would like to thank my colleagues on the City Services Scrutiny Panel and all of the officers and staff involved for their hard work during the course of the review and thank them for their valuable contribution.

Councillor Stephen Bonallie, Lead Scrutiny Member for City Services

# 2 Introduction

- 2.1 In 2010/11, the Community and Safer City Scrutiny Committee conducted a policy review into Alcohol, Violence and the Night Time Economy. This was a broad ranging review that looked in detail at the relationship between alcohol and violent crime and the action being taken by the Council and the Safer Sunderland Partnership.
- 2.2 During the review, the Committee highlighted the potential implications of the Police Reform and Social Responsibility Act 2011 on licensing policy and alcohol consumption in the city. As the Act had at that stage yet to be introduced, the Committee suggested that this issue be monitored and revisited in more detail at a later date. In view of the on-going public concern regarding the effects of excessive alcohol consumption, the Panel considered that it would now be a good time to review this issue.
- 2.3 It should be stressed that it was not the intention of the Panel to duplicate the work undertaken by the Community and Safer City Scrutiny Committee. Instead, the Panel has focused on the new licensing powers made available by the Act and their applicability for the situation in Sunderland.
- 2.4 Nevertheless, the Panel has taken the opportunity to briefly review the impact of alcohol on health, crime and public safety in Sunderland in order to obtain a clearer understanding of the challenges faced by the city.

# 3 Aim of the Review

3.1 To examine the operation of licensing policy in Sunderland and the new powers available to the council under recent licensing legislation.

#### 4 Terms of Reference

- 4.1 The Panel agreed the following terms of reference for the review:-
  - (a) the national and local context to licensing policy:
  - (b) the range of powers available to the local authority in relation to licensing legislation;
  - (c) the extent and areas in which the council may wish to exercise those powers;
  - (d) whether the council's approach to the exercise of licensing powers needs to be modified to meet the aspirations of the city.

# 5 Membership of the Panel

5.1 The membership of the City Services Scrutiny Panel consisted of Councillors Stephen Bonallie (Lead Member), Michael Essl, Stephen Foster, Neville Padgett, Stuart Porthouse, Lynda Scanlan, Dianne Snowdon, Amy Wilson.

#### 6 **Methods of Investigation**

- The following methods of investigation were used for the review: 6.1
  - (a) Desktop Research

  - (b) Use of secondary research e.g. surveys and questionnaires;(c) Evidence from relevant Council officers and key stakeholders.

# 7 Findings of the Review

Findings relate to the main themes raised during the Panel's investigations and evidence gathering.

# 7.1 Licensing of Alcohol – Current Legislation

7.1.1 The Panel was informed of the development and operation of the licensing regime in Sunderland, including the two key pieces of government legislation; the Licensing Act 2003 and Police Reform and Social Responsibility Act 2011.

Licensing Act 2003

- 7.1.2 The Licensing Act 2003 transferred responsibility for issuing licenses from Magistrates to local authorities and established a single integrated scheme for licensing premises which are used for the sale or supply of alcohol.
- 7.1.3 The Act represented an attempt to liberalise the licensing system, promote a more vibrant evening economy and redress the problems of disorder associated with the standardised closing time. Key measures included:-
  - abolishing set licensing hours in England and Wales, with the potential for up to 24 hour opening, seven days a week;
  - decisions to be subject to consideration of their impact on local residents, businesses, and the expert opinion of a range of authorities in relation to the licensing objectives;
  - a new system of personal licences relating to the supply of alcohol to enable holders to move more freely between premises; and
  - any person or responsible authority being able to apply to the licensing authority for a review of an existing premises licence, with the aim of amending its conditions or revoking it entirely.
- 7.1.4 As part of the Act, licensing authorities were expected to promote the statutory licensing objectives of preventing crime and disorder; preventing public nuisance; public safety; and protecting children from harm.
- 7.1.5 However, licensing authorities were also expected to grant licence applications unless there was a well-founded and evidenced objection based on the above. In practice such objections have often proved difficult to evidence with the legislation effectively weighted toward the applicant.
- 7.1.6 The 2003 Act also required a licensing authority to publish a statement of their licensing policy on a minimum of a five year period. Sunderland's most recent statement was made in January 2010, meaning another will need to be published by January 2016.

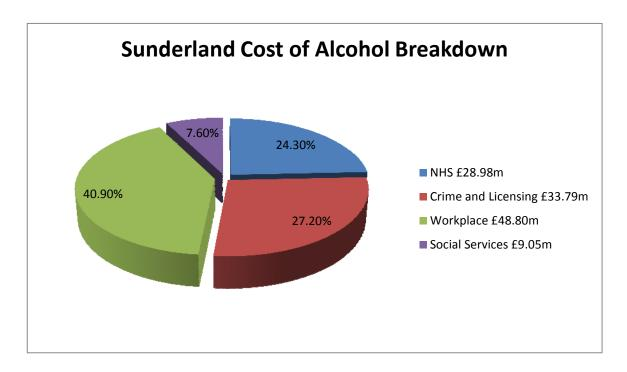
Police Reform and Social Responsibility Act 2011

- 7.1.7 In April 2012, the Government introduced the Police Reform and Social Responsibility Act 2011 amid concerns over the levels of alcohol related crime and binge drinking in our city centres.
- 7.1.8 The Act effectively overhauled the provisions of the Licensing Act 2003. The Government's stated intention was to balance licensing policy more in favour of local communities. The new measures were designed to give the police and licensing authorities more powers to tackle the irresponsible premises and crack down on sales of alcohol to children.
- 7.1.9 Measures contained in the Act include:-
  - Doubling the fine for persistent underage sales to £20,000 and making it easier to shut down businesses found to be culpable. Also increasing the period of voluntary closure, as an alternative to a fine, from 48 to 336 hours;
  - Empowering licensing authorities to introduce a Late Night Levy so that businesses trading late contribute to policing costs;
  - Providing stronger powers to remove or refuse to grant licences to premises that are causing problems without having to wait for the police or another responsible authority;
  - Empowering licensing authorities to introduce Early Morning Alcohol Restriction Orders which enable local areas to restrict alcohol sales late at night where they cause problems;
  - Stronger powers through licensing to control density of licensed premises;
  - Reducing the evidential requirement placed upon licensing authorities when making their decisions;
  - Removing the vicinity test for licensing representations to allow more people to comment on alcohol licences; and
  - Health bodies being made responsible authorities so that they are automatically notified about new premises applications and can make representations, although these must be relevant to the existing statutory licensing objectives.
- 7.1.10 The introduction of the Act was accompanied by the Government's Alcohol Strategy published in March 2012. Again this focused on greater powers for local areas to tackle alcohol- related issues. The Strategy also emphasised the importance of securing the support of the alcohol industry, including plans to build on the Public Health Responsibility Deal. The Responsibility Deal, which was launched in March 2011, is a voluntary partnership for businesses and influential organisations to work collaboratively to improve public health.
- 7.1.11 The Strategy also called for the introduction of a Minimum Unit Price (MUP). However, following lobbying from the alcohol industry this was not introduced on the grounds that such a move required a clearer clearer evidential base.
- 7.1.12 The Strategy also referred to the important role of the new Police and Crime Commissioners in raising alcohol related crime as a priority and the

importance of partnership working between police, local authorities, the licensing trade and health.

#### 7.2 The Cost of Alcohol to Sunderland

7.2.1 The Panel considered it important to obtain an overview of the cost of alcohol misuse to the people of Sunderland. Research conducted by Balance indicates that in 2012/13, the cost of alcohol misuse in Sunderland totalled almost £120m. The table below shows the cost in terms of a breakdown between the NHS, Crime and Licensing, the Workplace and Social Services:-.

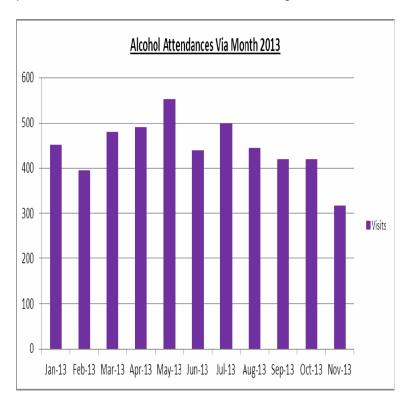


7.2.2 Annually, this represents a cost to each resident of £433; higher than the north east average of £419 and the national average of £402.

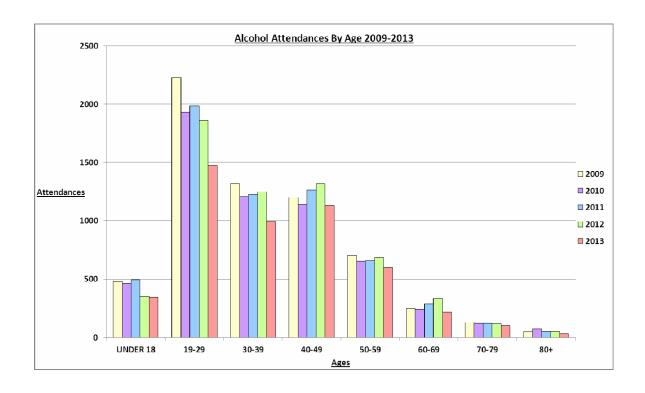
## Health

- 7.2.3 Economic costs are not the only concern. There is also the serious cost in terms of the health and well- being of individuals and families. At a local level, Sunderland has some of the most worrying trends regarding alcohol related harm in the country; including higher than average numbers of alcohol specific and related mortalities and alcohol specific and attributable hospital admissions for men, women and under 18 year olds. Furthermore, alcohol harm is also connected to health inequalities with people on lower incomes suffering a greater risk than those on higher incomes.
- 7.2.4 Statistics provided by Balance show that on average there have been 44 alcohol related deaths per year since 2001, with death rates in Sunderland higher than those for the North East. Mortality rates for chronic liver disease are increasing and years of life lost through drink are higher than the national average.

7.2.5 Dr Kate Lambert, Consultant in Emergency Medicine (City Hospitals) outlined to the Panel the impact that of alcohol related attendances on the hospital and provided the latest us with the latest figures for 2013.



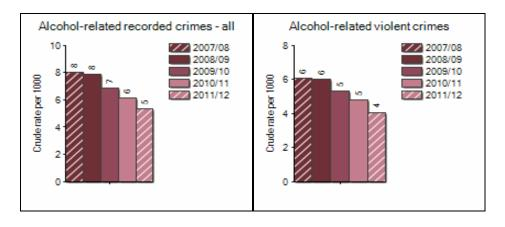
7.2.6 Dr Lambert, noted that while there has been a decline in the number of young people attending hospitals, there has been a rise in the 20-30yrs age bracket of both sexes. While alcohol consumption peaked in 2005 it is still at high level with a small number of people drinking increasing amounts of alcohol and causing themselves considerable long term harm. Alcohol attendances across age groups are set out below:-



7.2.7 Dr Lambert referred to the important work of Turning Point who are based in the A&E and can discuss with patients their level of alcohol use to determine whether an assessment or brief intervention is needed.

#### Crime and Disorder

7.2.8 The Community and Safer City Scrutiny Committee report into Alcohol Violence and the Night Time Economy examined in detail the link between alcohol and crime and disorder in Sunderland and it is not the intention of this report to go into further detail. Suffice to say that, though as a city we have seen a fall in the overall rate of crime, the issue of alcohol- related violent crime remains a major issue as demonstrated with data Local Alcohol Profiles England (LAPE).



- 7.2.9 The Panel heard from Chief Inspector Jerry Pearson on the relationship between alcohol and crime and disorder. It was considered that while there were generally few major crime and disorder issues in the city centre on an evening, there were lower level disorder issues and anti-social behaviour associated with alcohol misuse that affected both the city centre and a number of public areas.
- 7.2.10 C.I. Pearson highlighted the influence that binge drinking can have on the likelihood of a person both becoming aggressive and being a victim of crime. Pre-loading the drinking of cheap alcohol at home before going out to pubs and clubs was also seen to be associated with higher overall alcohol intake and a factor in crime and disorder offences.
- 7.2.11 Since the change in licensing hours, the Police had noticed that people tended to start drinking later in the night with the city centre only filling up around midnight on a weekend. While there has been no overall increase in crime there has been an increase between the hours of 3.00am and 6.00am; indicating that that problems of disorder have moved to later in the evening. Overall, the Police were in favour of returning to fixed licensing hours of the past.
- 7.2.12 Inspector Mick Hall confirmed that Police are proactive in targeting areas known for street drinking but they also tried to avoid moving the problem to areas that were less safe for the young people involved.

# 7.3 Challenges Facing the City

- 7.3.1 After looking at the cost to health and wellbeing posed by alcohol misuse, the Panel looked at the main challenges facing the city, namely:
  - the low cost of alcohol:
  - · widespread availability of alcohol; and
  - the marketing of alcohol

#### Low Cost of Alcohol

- 7.3.2 The Panel was informed that there existed strong evidence that an increase in the unit price of alcohol could lead to a reduction in demand and thereby a corresponding reduction in harm. It is the view of the Panel that the major problem lies with the sale of very cheap alcohol in many supermarkets and off licences, the use of loss leaders and promotions and the availability of super strength lagers and ciders which are cheap but very high in alcohol content.
- 7.3.3 Despite their previous commitment to introduce a Minimum Unit Price (MUP) for alcohol and stating they were consulting purely on the cost per unit, the Government has announced they are to delay the implementation of MUP until there is further empirical evidence to support it. The Government instead intends to introduce a ban on the sale of alcohol in England and Wales below the level of alcohol duty for a product plus 'VAT'. Balance referred to recent

- studies in Canada that have demonstrated the positive impact a MUP has had in reducing the number of alcohol related deaths.
- 7.3.4 Balance also expressed concern that the Government has also decided not to introduce a ban on multi-buy promotions such as three bottles of wine for £10 as they consider evidence is not available to suggest this would significantly reduce consumption. Again, research indicates that such promotions can have a big impact on levels of alcohol consumption.
- 7.3.5 The Panel noted that the low cost of alcohol is less of a problem in pubs who would be mostly unaffected by the introduction of a Minimum Unit Price. However, it would be wrong to ignore some of the irresponsible promotions carried out by those pubs and clubs offering cheap drink targeted at young people.
- 7.3.6 The Panel was informed of attempts by Association of Greater Manchester Authorities to use licensing powers to make it illegal to sell alcohol below a certain unit price though this has been blocked through legal challenge.
- 7.3.7 The Panel heard that a minimum 40 pence unit price for alcohol would not affect the price of a pint sold in the city's pubs or clubs but would deter the sale of strong beers and lagers at low prices in some of the supermarkets and off licences.
- 7.3.8 Clearly, at the present time there is a limited amount that can be done on MUP by the local authority other than lobby the Government. However, it is important that the situation be monitored and regularly reviewed.
  - Accessibility and Availability of Alcohol
- 7.3.9 The Licensing Act 2003 represented a liberalisation of the country's licensing laws and a central tenant of the Act was that new licensing authorities were expected to grant licence applications unless there was a well-founded and evidenced objection.
- 7.3.10 The new licensing law therefore made it easier to get a licence and, as a result, we have seen a proliferation of outlets selling alcohol across the city. Nonnie Crawford, Director of Public Health referred to the clear relationship that exists between the increased number and density of alcohol outlets and alcohol consumption in adults and young people. The evidence shows that increases in the density of alcohol outlets tend to be associated with not only an increase in alcohol consumption, but also alcohol-related crime and violence and under 18 alcohol specific hospital admissions. It was the Director's view that alcohol was now too easy to access and that the number of outlets in the city had reached a virtual saturation point and that the city needed to think long and hard as to whether a limit had now been reached.
- 7.3.11 Balance also referred to the Government's decision to introduce one new, light touch authorisation called a Community and Ancillary Sellers Notice (CAN). This will provide ancillary sellers, such as hairdressers, beauty salons

and gift shops and community groups with a cheaper, simpler and easier alternative to either a full premises licence or using multiple Temporary Event Notices (TENs). No application or hearing process will be required for applicants. Instead, CAN users will just need to notify their licensing authority, alongside payment of a small fee, that they will be selling a small amount of alcohol over the course of a year. This will make it significantly easier for ancillary sellers to provide alcohol as part of their business, but also makes alcohol even more readily available than before.

- 7.3.12 It is the view of Balance that the commitment from the Government to reduce the "red tape" for businesses in areas such as ancillary sales, means there will be further opportunities to increase the availability of alcohol and with reduced means by which it can be controlled.
- 7.3.13 The Government has also consulted on lifting restrictions on the sale of alcohol at motorway service areas (MSAs), which has caused many significant concerns, particularly around the encouragement of drink-driving. The Panel expressed concern at the prospect of restrictions being lifted further and alcohol being more readily available on motor ways, sending confusing and contradictory messages to the public on the safety of drink-driving.
- 7.3.14 The UK is also seeing new means of accessing alcohol that make it difficult to control and enforce. Balance referred to recent research from Alcohol Concern Cymru which showed 15% of their research sample of 14-17 year olds, who had previously bought or attempted to buy alcohol for themselves or someone else, had been successful in buying alcohol online, and over two thirds of these said they find it "easy" to do so. Similarly, 13 per cent said they have successfully bought alcohol by telephone from a home delivery service, and again over two thirds of these said it was "easy" to do so. Both online and telephone alcohol delivery services were chosen by many because they regarded them as easy ways to bypass age verification checks, and as a quick and convenient way of acquiring alcohol.
- 7.3.15 In order to combat this problem, many areas were reviewing their licensing policy in relation to the home delivery of alcohol through services such as 'dial a drink' and take aways who deliver alcohol alongside food. Gateshead Council has recently successfully opposed an application to allow a take away pizza shop to deliver alcohol alongside their food and Newcastle Council, as part of its Licensing Policy has stated the Licensing Authority considers that it will normally be inappropriate to grant an alcohol licence at premises which are principally used as a take away.
- 7.3.16 The Panel expressed its concerns at the potential ease with which young people in particular can access alcohol. It is important to review the avenues for tightening licensing policy in this area.

Marketing of Alcohol

- 7.3.17 During the review, the Panel heard that there was an established link between advertising and consumption of alcohol, particularly among those less than 18 years old. The Panel saw the marketing of alcohol as being associated with fun, success and attractiveness, making no reference to the potential effect on health and wellbeing. As a result we are in danger of sending out mixed messages to young people.
- 7.3.18 In supermarkets there is frequent use of multi sale promotions that effectively encourage the purchaser to buy and consume more alcohol than they originally intended. Alcohol offers are often prominently displayed in shops and at the end of aisles and made as accessible as possible.
- 7.3.19 The Panel considers that there is a pressing need to promote a more responsible and balanced image. In particular there is a need for greater action by the alcohol industry to make greater progress on sale, marketing and promotion of alcohol.

# 7.4 New Powers Available to Licensing Authorities

7.4.1 The Panel took evidence to gain more detail on the range of new licensing powers available and the use being made of existing licensing legislation. It also took the opportunity to consider the increased influence of health issues as a factor in determining licensing applications and the potential for greater partnership working.

Late Night Levy

- 7.4.2 The aim of a Late Night Levy is to allow local areas to charge businesses that supply alcohol late into the night for the extra enforcement costs that the night-time economy generates for police and licensing authorities. This power was made available from October 2012 and covers the whole of the licensing authority's area. The licensing authority does have the power to choose the period during which the levy applies every night, between midnight and 6am, and decide what exemptions and reductions should apply. Potential exemptions from a Late Night Levy include premises within a Business Improvement District (BID), those with overnight accommodation, bingo halls and theatres and cinemas.
- 7.4.3 The amount charged for a late night levy has been set at a national level and is calculated according to rateable value. This system applies to the existing licence fee and the levy charge is intended to be collected alongside the annual licence fee. The rate of a levy per premises depends upon rateable values and ranges from £299 to £1493. Licensing authorities have the discretion to offer a 30% reduction from the levy to premises that are either a member of a best practice scheme, or in receipt of Small Business Rate Relief and have a rateable value of less than £12,000. For those areas which have high rateable values and a high number of licensed premises operating between the hours of midnight and 6am, there is potential to generate significant funds through the introduction of a levy. The monies generated are intended to be split on a 70/30 basis between the areas' Police and Crime

- Commissioner and the licensing authority and can be spent on tackling alcohol-related crime and problems associated with the night time economy.
- 7.4.4 Balance referred to the example of Newcastle City Council which became the first in the country to introduce a Late Night Levy. The Council also introduced a best practice scheme to stand alongside their levy and a 30% reduction for successful applicants. They estimate given the high number of licensed premises operating during midnight and 6am in the city, the levy will generate between £300k to £400k to be split between the police and council. Other areas currently consulting on the introduction of a levy include York City Council and the London Borough of Islington.
- 7.4.5 The Panel questioned whether the introduction of a late night levy would be suited to the particular needs and circumstances in Sunderland. Such a levy could have the potential to detrimentally affect pubs and clubs in Sunderland many of whom already face stringent economic circumstances. The Panel was also conscious of the Business Improvement District for the city centre, which would potentially limit the number of premises the Levy could be applied to.
- 7.4.6 In these circumstances the Panel would suggest that the introduction of a Late Night Levy would not be an appropriate measure for Sunderland but that the situation continues to be monitored.
  - Early Morning Restriction Orders
- 7.4.7 Early Morning Restriction Orders (EMROs) are a power made available for licensing authorities from October 2012. They are intended to enable licensing authorities to restrict sales of alcohol in the whole, or a part of, their areas for any specified period between 12 midnight and 6 am, if they consider this appropriate for the promotion of the licensing objectives. In practice this means a licensing authority can use local evidence to determine where an EMRO should be applied, for example if data suggests alcohol-related crime and disorder is occurring within only a few streets and is only problematic between specific hours. If introduced it would be applicable to premises licences, club premises certificates and temporary event notices that operate within the specified EMRO period only. This reduces the need for a blanket ban on sales in other areas where there is no crime and disorder.
- 7.4.8 During consideration of this issue it was noted that EMRO's were an untested power as each authority proposing an EMRO to date has not proceeded with their implementation. Balance updated the situation with regard to a number of other authorities:-
  - Hartlepool Borough Council was the first in the country to consult and hold a hearing on the potential introduction of an EMRO. Despite initial evidence for a need for an EMRO in the town, it was felt following consultation, the evidence was not strong enough to warrant proceeding with the process and it was suggested the premises may instead wish to

pursue other opportunities to improve their night time economy, such as the introduction of a Best Bar None Scheme.

- The Police have also requested an EMRO in other authorities such as Northampton and Manchester. However despite significant evidence for the need for an EMRO, it has been decided they are not appropriate for these localities. Much of the concern and representations made as part of the consultation process has focussed on the negative impact an EMRO would have on local businesses if they had to close at a terminus hour, for example at 3am. Whilst the impact on local business is not a licensing objective, it is mentioned in EMRO guidance and appears to be impacting upon their implementation.
- 7.4.9 Clearly, the legal situation and the evidential base required for the success of an EMRO in the face of a challenge is open to doubt. It is also far from clear as to whether there is a need for an EMRO in Sunderland. The Panel would however suggest that further work be undertaken to determine its applicability for the city.

## Cumulative Impact Policy

- 7.4.10 The Licensing Act 2003 allows a licensing authority to consider the introduction of a Cumulative Impact Policy (CIP) if a large concentration of licensed premises in any area is impacting upon crime and disorder or public safety. If there is sufficient evidence and following consultation, this area can be determined to be a Cumulative Impact Area (CIA). This indicates that the licensing authority intends to restrict the introduction of new premises or extensions to current licences in the designated area.
- 7.4.11 Balance informed the Panel of several examples from across the region of Cumulative Impact Policies. Newcastle City Council, as part of its licensing policy review, has recently consulted on and agreed to extend CIAs which now cover the city centre, Jesmond, Gosforth, Chillingham Road and Ouseburn to include all pubs, off licences and take aways in these areas. They have also agreed to introduce a further three CIA's for off licences in Elswick, Benwell and Scotswood and Shields Road in Byker.
- 7.4.12 A Cumulative Impact Policy can set out the operating hours that the licensing authority would expect premises to work within and licensees would not be able to assume that longer opening hours will be available in the designated area
- 7.4.13 However, central to the establishment of any CIP is the need for a rigorous evidence base in order to know what effect drinking is having on a particular area, which in practice can be difficult and resource intensive to compile.
- 7.4.14 One of the key sources of information may come from Accident and Emergency statistics. Dr Kate Lambert informed the Panel that the hospital was now compiling statistics which would improve our understanding of the link between alcohol and health in a particular locality. This included

information on the date, location and type of incident involved which could be shared with other agencies such as the licensing authority and potentially provide an evidenced and objective measure of community violence and disorder in a particular area. For example, local health bodies will potentially be able instigate a review of a licence if A &E is regularly dealing with patients as a result of violence at a particular pub.

- 7.4.15 The system was based on the Cardiff Model which looked into the effects of alcohol upon the night time economy, and also studied the numbers of alcohol related assaults which present to Accident and Emergency Departments. In Cardiff this has seen a sustained reduction in violence of up to 40%.
- 7.4.16 The Panel consider that Cumulative Impact Policies represent a potential tool for dealing with a large concentration of licensed premises in any area that is impacting upon crime and disorder or public safety. It suggests that further work be undertaken between partners to determine their applicability for the city and whether robust data base can be developed.

Role of Health in Licensing

- 7.4.17 The Police Reform and Social Responsibility Act 2011 provides for an increased role for health in the licensing of alcohol. Whilst the Government, following consultation, has not made health a licensing objective, health are now a responsible authority and as such can actively contribute to the licensing agenda.
- 7.4.18 As public health is now a function of local authorities, there is an opportunity to enhance closer working relationships between public health and licensing colleagues / committees to ensure it is fully aware of how and why it should contribute to this agenda.
- 7.4.19 The Panel welcomes this approach which places the issue of licensing firmly in the realm of its contribution to the health and wellbeing of the public.

Partnership Working

- 7.4.20 During the review, the Panel was impressed by the level of partnership working at a city wide and regional level. The problem of alcohol misuse is a complex issue which will only be tackled by a variety of agencies working together in order to maximise the powers and resources available.
- 7.4.21 It is not only with other agencies that the Council must work in partnership. It is also important that the Council works with local residents and seeks to achieve greater community involvement in local licensing decisions. Local residents and the community have the right to object to licences but only objections based on sound evidence are likely to have any impact upon licensing decisions. Many residents may not be aware of this. The Panel considers that the Council has an important role in raising public awareness of the legal situation.

# 7.5 Supporting the Alcohol Industry to Improve

- 7.5.1 The Council's Trading Standards Team already do a considerable amount of work behind the scenes in working with the off licence trade to develop good practice. The Panel thinks that it is crucial for the Council to continue to work closely with the licensed premises to improve standards.
- 7.5.2 A central theme of Government policy on alcohol is the important role of the alcohol industry itself in self- regulating and developing a responsible approach to the sale, promotion and marketing of alcohol. The industry has also pledged to fund arm's length education programmes for young people to better navigate the mixed messages sent out about alcohol and tackle the issue of online access to alcohol by young people.
- 7.5.3 The Panel was informed of the development of the Best Bar None (BBN) scheme which promotes the responsible management of alcohol licensed premises. The aim of BBN is to reduce alcohol related crime and disorder by building a positive relationship between the licensed trade, police and local authorities, as well as improving the knowledge and skills of enforcement and regulation industries, licensees and bar staff.
- 7.5.4 The process for Best Bar None includes assessing venues that have entered the scheme against a variety of categories which include how they manage the internal and external environment of the premises, their drink and drugs policy, crime prevention and emergency procedures.
- 7.5.5 It was considered that whilst these schemes can be costly to operate, they have shown great outcomes.

**Pubwatch** 

- 7.5.6 As another example of self-regulation within the alcohol industry, the Panel met with Elaine Griffiths Chair of Sunderland Pubwatch to obtain her view on the issue of licensing and alcohol in the city.
- 7.5.7 Pubwatch was originally set up in 1997 with the aim of promoting safety for customers, staff and the local community. Pubwatch members meet regularly with the Police, City Centre Management, City Council and Apex to discuss ways of improving safety and sharing of information. It was felt that the rapid growth of the scheme also shows the value placed on Pubwatch by both the licensed trade and the Police.
- 7.5.8 The Panel referred to the potential for membership of PubWatch to be made compulsory as part of the licensing regime in order to broaden its scope and encourage self-regulation.

## 8 Conclusion

- 8.1 The Panel considers that it is important to bear in mind that the majority of drinkers consume alcohol in a responsible manner and that it would be wrong and counter- productive for the Council to approach licensing policy in a high handed and draconian manner.
- 8.2 It is also vital to recognise the important role of well run pubs and clubs in the fabric of social life and as part of a vibrant city centre. The council and its partners should help to promote the livelihood of the licensed trade and contribution it makes to the city economy.
- 8.3 There is a danger to overdramatise the crime and disorder issues in the city centre on a weekend as has often occurred in the national TV and Press.
- 8.4 The Panel also deems it essential to tailor our approach to the particular situation in Sunderland. Different areas of the country such as Blackpool and Newcastle will inevitably face different challenges. Nor does the Panel think that it is possible or desirable to "turn back the clock" and reverse the changes that have been made to licensing hours and the liberalisation of alcohol licensing.
- 8.5 However, the Panel does have a number of concerns relating to the low price of alcohol in many of the city's supermarkets and off licences, its increasingly widespread availability and the use of inappropriate marketing and promotions often aimed at the young. There is strong evidence to suggest that this can encourage severe alcohol misuse which in turn can lead to long term harm. There is also evidence to suggest cheap alcohol can encourage both preloading and binge drinking which are associated with increases in alcohol-related violence.
- 8.6 Clearly, the misuse of alcohol and its associated problems is a complex issue involving a wide range of social and cultural factors which are largely outside of local authority control. However, licensing policy is one of the tools that can have a direct impact and just as importantly send out a message to the public.
- 8.7 As part of the review, the Panel looked at the potential use and applicability of tools such as Cumulative Impact Policies, the Late Night Levy and Early Morning Restriction Orders. We also note that a number of these policies are subject to legal challenge and it will be important to monitor the outcome.
- 8.8 The Panel considers that the success of licensing policy will greatly depend on the quality of information available. Information is a powerful tool in tackling alcohol- related problems and we need to strengthen data sharing within local partnerships, in particular between crime and health agencies and the licensing authority.
- 8.9 Information provided by Accident and Emergency can help to ensure that health issues are given greater role in the consideration of licensing

- processes. This should allow the licensing authority to take wider alcohol related health harm into account when developing new policies.
- 8.10 The Panel would also emphasise the value of good partnership working in order to focus and coordinate efforts of local agencies, industry and the voluntary sector. The Council and its partners need to work closely with pubs and encourage self-regulation. Schemes such as Pubwatch can help ensure that we marry the encouragement of the night time economy with the tackling of excessive drinking and attendant issues of crime and disorder.
- 8.11 There is also an important role for local agencies such as the Health and Wellbeing Boards, the Police and Crime Commissioner and organisations such as Balance to take the lead and promote issues relating to alcohol misuse.
- 8.12 But perhaps most importantly we need, as a society, to develop a more mature and sensible approach to alcohol. The misuse of alcohol and its associated problems is a complex issue involving a wide range of social and cultural factors. Largely these are outside of local authority control. However, the local authority does have some influence and one of those areas is in its licensing policy. It is for this reason that the Panel sees the use of its licensing powers as an important tool in tackling many of the issues associated with excessive drinking.

## 9 Recommendations

- 9.1 The Panel's recommendations are as outlined below:-
- (a) That further work be undertaken to assess evidence from Accident and Emergency in order to identify any areas of the city that may demonstrate a link between the level of crime and disorder and the number of licenced premises;
- (b) That the Council, in consultation with partners, considers whether there is any evidence of a need for a Cumulative Impact Policy in any part of the city;
- (d) That the Council investigates the activities of premises selling takeaway food in relation to the delivery of alcohol with a view to obtaining evidence which may inform future licensing decisions;
- (e) That the Council, at the next revision of the Licensing Policy Statement, includes a model condition which would require an alcohol licensee to be a member of a relevant Pubwatch Scheme;
- (f) That the introduction of a voluntary agreement with licensed premises for a suitable closing hour be explored firstly with partners and then, if necessary, with the relevant Pubwatch scheme in any appropriate areas of the City;
- (g) that the Council lobbies central government to introduce measures to tackle the low unit cost of alcohol sold in many supermarkets and other off licensed premises, which can lead to the excessive consumption of alcohol and associated harm to health, and the disparity in cost with alcohol sold at onlicensed premises where alcohol consumption occurs in a regulated environment;
- (h) That the Place Boards receive information on licensing law in order to facilitate the assistance of residents in pursuing their rights to apply for the review by the Council of the licences of premises that they feel create problems for the community.

# 10. Acknowledgements

- 10.1 The Panel is grateful to all those who have presented evidence during the course of our review. We would like to place on record our appreciation, in particular of the willingness and co-operation we have received from the below named:-
  - (a) Les Clark Head of Street Scene;
  - (b) Tom Terrett Assistant Head of Street Scene
  - (c) Nonnie Crawford Director of Public Health;
  - (d) Richard Reading Trading Standards and Licensing Manager;
  - (e) Dr Kate Lambert Consultant in Emergency Medicine, City Hospitals;
  - (f) CI Jerry Pearson Northumbria Police;
  - (g) Inspector Mick Hall Northumbria Police
  - (h) Jan Van Wagtendonk Independent Chair of Sunderland Safeguarding Board:
  - (i) Elaine Griffiths Chairperson of Sunderland City Centre Pub Watch;
  - (j) Sue Robinson Balance Crime and Disorder Manager (North East Public Protection Partnership);
  - (k) Leanne Davis Balance Regional Coordinator (North East Public Protection Partnership)

# 11 Background Papers

- 11.1 The following background papers were consulted or referred to in the preparation of this report:
  - (a) Home Office Government Alcohol Strategy
  - (b) Home Office Next Steps on Delivering the Government's Alcohol Strategy
  - (c) Home Office Research Report Impact of Licensing Act 2003 on Levels of Crime and Disorder
  - (d) Alcohol, Violence and the Night Time Economy Community and Safer City Scrutiny Committee Policy Review 2010/11

#### **SCRUTINY COMMITTEE**

#### MEMBER DEVELOPMENT OPPORTUNITY

#### REPORT OF THE CHIEF EXECUTIVE

#### 1. PURPOSE OF REPORT

1.1 To provide scrutiny members with details of the CfPS Annual Conference.

#### 2. BACKGROUND INFORMATION

2.1 The council's Scrutiny Handbook contains a protocol for use of the Scrutiny Committee's budget by members to attend training and conferences relevant to their remit.

#### 3. CFPS ANNUAL CONFERENCE 2013

3.1 An invitation has been received from the Centre of Public Scrutiny to attend its Annual Conference to be held 10 June 2014.

Title: 'You have reached your destination': scrutiny's role on the

road to better places'

**Date:** 10 June 2014

**Venue:** Local Government House, Westminster

- 3.2 Commissioning, outsourcing, co-operation or transformation whatever word you use to describe them, there are big changes happening across public services. The 12th annual conference will focus on public sector commissioning as a lever for change and how scrutiny and accountability are vital to ensure commissioning improves outcomes for communities and places as well as saves money. Delegates are invited to share their story with fellow practitioners and learn about how to apply practical solutions to the challenges they face.
- 3.3 Guest speakers include:-
  - Rt Hon Margaret Hodge MP Chair, Public Accounts Committee
  - Helene Donnelly Ambassador for Cultural Change and former Mid Staffordshire nurse whistleblower
  - Mike Cladingbowl (National Director, Schools & Regional Director, North West)
- 3.4 Collaborative workshops focusing on in-depth reform issues will be run by expert facilitators. The full programme can be found at **appendix 1**.
- 3.5 Delegate rates are as follows:

An early booking rate (up to 29 March 2014) is available for £215. After 29 March rates for the full conference will be £239.

3.6 It is suggested that the Committee nominate the Chair of the Scrutiny Committee, the Scrutiny Coordinator and one other delegate to attend the Conference.

#### 4. **RECOMMENDATION**

4.1 The Committee is requested to nominate the Chair of the Scrutiny Committee, Scrutiny Coordinator and one other delegate to attend the Conference.

#### 5. BACKGROUND PAPERS

CfPS Annual Conference Papers

**Contact Officer:** Helen Lancaster

**Scrutiny Coordinator** 

Helen.lancaster@sunderland.gov.uk

# Appendix 1

# CfPS Annual Scrutiny Conference - Programme 10 June 2014

10:30 - 11:00	Registration and morning refreshments
11:00 - 11:10	Welcome from Chair Rt Hon Nick Raynsford MP, Chair of CfPS
11:10 - 11:45	Opening keynote: All change in 2015? Rt Hon Margaret Hodge MP - Chair, Public Accounts Committee
11:45 - 12:45	Plenary: What Does Data Tell You: Panel discussion  Speakers to be confirmed
12:45 - 13:35	Lunch and networking
13:35 - 13:40	Welcome back from afternoon chair
13:40 - 14:15	Plenary: Looking at Quality in a Different Way - speaker to be confirmed
14:20 - 15:25	WORKSHOP ONE: Health - From Ward to Ward – Risk, Quality and Trust  WORKSHOP TWO: Policing – PCPs, to 2015 and beyond  WORKSHOP THREE: If this were my child? Scrutiny's role in keeping children safe
15:25- 16:25	WORKSHOPS REPEAT
16:30 - 16:50	Plenary: School improvement - Mike Cladingbowl - Director, Schools, Ofsted
16:50 - 17:15	Closing keynote - Whistleblowers: raising concerns & accountability Helen Donnelly, Ambassador for Cultural Change and former Mid Staffordshire nurse whistleblower
17:15 - 17:30	Summing up - Jessica Crowe, Executive Director, CfPS

## **SCRUTINY COMMITTEE**

**13 FEBRUARY 2014** 

#### NOTICE OF KEY DECISIONS

#### REPORT OF THE CHIEF EXECUTIVE

#### 1. PURPOSE OF THE REPORT

1.1 To provide Members with an opportunity to consider the items on the Executive's Notice of Key Decisions for the 28 day period from 11 February 2014.

#### 2. BACKGROUND INFORMATION

- 2.1 Holding the Executive to account is one of the main functions of Scrutiny. One of the ways that this can be achieved is by considering the forthcoming decisions of the Executive (as outlined in the Notice of Key Decisions) and deciding whether Scrutiny can add value in advance of the decision being made. This does not negate Non-Executive Members ability to call-in a decision after it has been made.
- 2.2 To this end, the most recent version of the Executive's Notice of Key Decisions is included on the agenda of this Committee. The Notice of Key Decisions for the 28 day period from 11 February 2014 is attached marked **Appendix 1**.

#### 3. CURRENT POSITION

- 3.1 In considering the Notice of Key Decisions, Members are asked to consider only those issues where the Scrutiny Committee or relevant Scrutiny Panel could make a contribution which would add value prior to the decision being taken.
- 3.2 In the event of Members having any queries that cannot be dealt with directly in the meeting, a response will be sought from the relevant Directorate.

#### 4. RECOMMENDATION

4.1 To consider the Executive's Notice of Key Decisions for the 28 day period from 13 February 2014.

#### 5. BACKGROUND PAPERS

Cabinet Agenda

Contact Officer: Helen Lancaster, Scrutiny Coordinator

0191 561 1233

helen.lancaster@sunderland.gov.uk

The Local Authorities (Executive Arrangements) (Meetings and Access to Information) (England) Regulations 2012

Notice is given of the following proposed Key Decisions (whether proposed to be taken in public or in private) and of Executive Decisions (including key decisions) intended to be considered in a private meeting:-

Item no.	Matter in respect of which a decision is to be made	Decision- maker (if individual, name and title, if body, its name and see below for list of members	Key Decision Y/N	Anticipated date of decision/ period in which the decision is to be taken	Private meeting Y/N	Reasons for the meeting to be held in private	Documents submitted to the decision- maker in relation to the matter	Address to obtain further information
140114/01	To approve the procurement of Independent Adults Advocacy Services for the period of 2014-2015	Cabinet	Y	12 February 2014	N	N/A	Cabinet Report	Governance Services Civic Centre PO Box 100 Civic Centre Sunderland SR2 7DN  committees@sunderland. gov.uk
131217/09	Approval to commission a Direct Payments Support Service.	Cabinet	Y	12 February 2014	N	N/A	Cabinet Report	Governance Services Civic Centre PO Box 100 Civic Centre Sunderland SR2 7DN  committees@sunderland. gov.uk
131217/11	To approve the Revenue Budget and Proposed Council Tax for 2014/2015 and Medium Term Financial Strategy for 2013/2014 to 2016/2017	Cabinet	Yes	12 February 2014	N		Cabinet Report	Governance Services Civic Centre PO Box 100 Civic Centre Sunderland SR2 7DN committees@sunderland.

Item no.	Matter in respect of which a decision is to be made	Decision- maker (if individual, name and title, if body, its name and see below for list of members	Key Decision Y/N	Anticipated date of decision/ period in which the decision is to be taken	Private meeting Y/N	Reasons for the meeting to be held in private	Documents submitted to the decision- maker in relation to the matter	Address to obtain further information
121218/12	To approve a policy to deal with horses tethered on Council land	Cabinet	Y	During the period 12 February 2014 – 12 March 2014	N	N/A	Cabinet Report	Governance Services Civic Centre PO Box 100 Civic Centre Sunderland SR2 7DN  committees@sunderland. gov.uk
131217/13	To approve policy to implement the Community Right to Bid provisions contained in the Localism Act 2011 and the Assets of Community Value (England) Regs 2012	Cabinet	Y	During the period 12 February 2014 – 12 March 2014	N	N/A	Cabinet Report	Governance Services Civic Centre PO Box 100 Civic Centre Sunderland SR2 7DN  committees@sunderland. gov.uk
131217/14	To seek approval to proceed with the delivery of a 26 Hectare serviced employed site and construction of a new link road from Nissan Way/Cherry Blossom Way to the A1290. Including associated improvements to existing Nissan Way and A1290 highways, utilities diversions and provision	Cabinet	Y	During the period 12 February 2014 – 12 March 2014	N	N/A	Cabinet Report	Governance Services Civic Centre PO Box 100 Civic Centre Sunderland SR2 7DN  committees@sunderland. gov.uk

Item no.	Matter in respect of which a decision is to be made	Decision- maker (if individual, name and title, if body, its name and see below for list of members	Key Decision Y/N	Anticipated date of decision/ period in which the decision is to be taken	Private meeting Y/N	Reasons for the meeting to be held in private	Documents submitted to the decision- maker in relation to the matter	Address to obtain further information
	of new water, gas and electricity infrastructure							
131217/15	To approve a proposed new lease of Unit 9, Mercantile Road, Rainton Bridge, Industrial Estate	Cabinet	Y	During the period 12 February 2014 – 12 March 2014	Y	The report is one which relates to an item during the consideration of which by Cabinet the public are likely to be excluded under Paragraph 3 of Schedule 12A of the Local Government Act 1972, as amended, as the report will contain information relating to the financial or business affairs of any particular person (including the authority holding that information). The public interest in maintaining this exemption outweighs the public interest in disclosing the information.	Cabinet Report	Governance Services Civic Centre PO Box 100 Civic Centre Sunderland SR2 7DN  committees@sunderland. gov.uk
131217/16	To seek approval to the	Cabinet	Υ	During the	Υ	The report is one	Cabinet report	Governance Services

Item no.	Matter in respect of which a decision is to be made	Decision- maker (if individual, name and title, if body, its name and see below for list of members	Key Decision Y/N	Anticipated date of decision/ period in which the decision is to be taken	Private meeting Y/N	Reasons for the meeting to be held in private	Documents submitted to the decision- maker in relation to the matter	Address to obtain further information
	transfer of land along the Riverside at Stadium Park from Homes and Communities Agency			period 12 February 2014 – 12 March 2014		which relates to an item during the consideration of which by Cabinet the public are likely to be excluded under Paragraph 3 of Schedule 12A of the Local Government Act 1972, as amended, as the report will contain information relating to the financial or business affairs of any particular person (including the authority holding that information). The public interest in maintaining this exemption outweighs the public interest in disclosing the information.	- transfer of land along the Riverside at Stadium Park from the Homes and Communities Agency	Civic Centre PO Box 100 Civic Centre Sunderland SR2 7DN  committees@sunderland. gov.uk
130806/05	To seek approval to a Council funded city centre office development scheme and associated pre-letting arrangements	Cabinet	Y	During the period 12 February 2014 – 12 March 2014	Y	The report is one which relates to an item during the consideration of which by Cabinet the public are likely	Cabinet Report	Governance Services Civic Centre PO Box 100 Civic Centre Sunderland SR2 7DN

Item no.	Matter in respect of which a decision is to be made	Decision- maker (if individual, name and title, if body, its name and see below for list of members	Key Decision Y/N	Anticipated date of decision/ period in which the decision is to be taken	Private meeting Y/N	Reasons for the meeting to be held in private	Documents submitted to the decision- maker in relation to the matter	Address to obtain further information
						to be excluded under Paragraph 3 of Schedule 12A of the Local Government Act 1972, as amended, as the report will contain information relating to the financial or business affairs of any particular person (including the authority holding that information). The public interest in maintaining this exemption outweighs the public interest in disclosing the information.		committees@sunderland.gov.uk
130910/10	To consider and approve the Housing Financial Assistance Policy	Cabinet	Yes	12 March 2014	N	N/A	Cabinet Report	Governance Services Civic Centre PO Box 100 Civic Centre Sunderland SR2 7DN  committees@sunderland. gov.uk
140114/02	To seek approval for the	Cabinet	Υ	12 March	N	N/A	Cabinet Report	Governance Services

Item no.	Matter in respect of which a decision is to be made	Decision- maker (if individual, name and title, if body, its name and see below for list of members	Key Decision Y/N	Anticipated date of decision/ period in which the decision is to be taken	Private meeting Y/N	Reasons for the meeting to be held in private	Documents submitted to the decision- maker in relation to the matter	Address to obtain further information
	proposed school admission arrangements for September 2015			2014				Civic Centre PO Box 100 Civic Centre Sunderland SR2 7DN  committees@sunderland. gov.uk

**Note**; Some of the documents listed may not be available if they are subject to an exemption, prohibition or restriction on disclosure.

Further documents relevant to the matters to be decided can be submitted to the decision-maker. If you wish to request details of those documents (if any) as they become available, or to submit representations about a proposal to hold a meeting in private, you should contact Governance Services at the address below. Subject to any prohibition or restriction on their disclosure, copies of documents submitted to the decision-maker can also be obtained from the Governance Services team PO Box 100, Civic Centre, Sunderland, or by email to <a href="mailto:committees@sunderland.gov.uk">committees@sunderland.gov.uk</a>

#### Who will decide:

Cabinet; Councillor Paul Watson; Councillor Henry Trueman; Councillor Mel Speding; Councillor Pat Smith: Councillor Graeme Miller; Councillor John Kelly; Councillor James Blackburn; Councillor Celia Gofton

Elaine Waugh Head of Law and Governance 14 January 2014

## **SCRUTINY COMMITTEE**

#### **ANNUAL WORK PROGRAMME 2013/14**

#### REPORT OF THE CHIEF EXECUTIVE

#### 1. PURPOSE OF THE REPORT

- 1.1 The report attaches, the work programme for the Committee's work during the 2013/14 council year.
- 1.2 In delivering its work programme, the Scrutiny Committee will support the council in achieving its Corporate Outcomes.

## 2. BACKGROUND

- 2.1 The work programme is a working document which the Committee can develop throughout the year. The work programme allows Members and officers to maintain an overview of work planned and undertaken during the Council year.
- 2.2 The policy review topics commissioned by the Scrutiny Committee to the Scrutiny Panels are underway as follows:-

Remit	Policy Review Topic
Health, Housing and Adult Services	Supporting Carers in the City
Public Health, Wellness and Culture	Patient Engagement
Responsive Services and Customer Care	Volunteering: Increasing Community Capacity
Skills, Economy and Regeneration	The Growth and Diversification of the Local Economy

## 3. CURRENT POSITION

3.1 The work programme reflects discussions that took place at the Scrutiny Committee meeting held on 16 January 2013. The current work programme is attached as **Appendix 1**.

3.2 To date, in 2013/14 the Committee has commissioned the following issues to the Scrutiny Panels:-

Item	Description	Date	Panel	Date of panel meeting(s)	Consideration by Scrutiny Committee	Progress
Integrated Wellness Model	Consultation on the redesign and re-commissioning of wellness services	7 November 2013	PHWC	23 January 2014	To be determined	First meeting held, further meeting to be scheduled
Housing Financial Assistance Policy	Consultation prior to approval by Cabinet on the revised Policy and implications	16 January 2014	HHAS	20 February 2014	13 March 2014	None to date
Children and Young People's Plan Refresh	Consultation on the streamlined CYPP	16 January 2014	Children's Services	11 February 2014	13 March 2014	Findings to Scrutiny Committee 13 March 2013

#### 4. **CONCLUSION**

4.1 The work programme developed from the meeting will form a flexible mechanism for managing the work of the Committee in 2013/14.

#### 5 **RECOMMENDATION**

5.1 That the Committee notes the information contained in the work programme and consider the inclusion of any proposals for the Committee into the work programme.

**Contact Officer:** Helen Lancaster, Scrutiny Coordinator

0191 561 1233 - Helen.lancaster@sunderland.gov.uk

REASON FOR	13 JUNE	11 JULY	12 SEPTEMBER	10 OCTOBER	7 NOVEMBER	5 DECEMBER	16 JANUARY	13 FEBRUARY	13 MARCH	17 APRIL
INCLUSION	D/L 04.06.13	D/L 02.07.13	D/L 03.09.13	D/L 01.10.13	D/L 29.10.13	D/L 26.11.13	D/L 07.01.14	D/L 04.02.14	D/L 04.03.14	D/L 11.04.14
Cabinet Referrals and Responses		Portfolio Holder Response to Policy Reviews 2012/13  Revenue Budget Outturn for 2012/2013 and First Revenue Review 2013/2014  Capital Programme Outturn 2012/2013 and First Capital Review 2013/2014 including Treasury Management	Portfolio Holder Response to Policy Reviews 2012/13 Youth Justice Plan 2013/14	Proposal for Budget Consultation 2014/15  Budget Planning Framework 2014/2015 and Medium Term Financial Strategy 2014/2015 – 2016/2017  Capital Programme Second Review 2013/14  Revenue Budget Second Review 2013/2014  Feed and Food Controls Service Plan 2013/14			Revenue Budget 2014/15 Proposals  Revenue Budget Third Review 2013/14  Capital Programme - Third Capital Review 2013/2014, Provisional Resources 2014/2015 And Treasury Management Review 2013/2014	Collection Fund 2013/14  Capital Programme 2014/2015 and Treasury Management Policy and Strategy 2014/2015  Revenue Budget and Proposed Council Tax for 2014/2015 and Medium Term Financial Strategy 2014/2015 to 2016/2017	Local Development Framework	
Scrutiny Business	Future Library Services Children's Services Scrutiny Panel: CAMHS Update Membership of Scrutiny Panels Commissioning the Annual Scrutiny Work Programme 2013/14 Notice of Key Decisions	Final Draft of the Health Protocol Notice of Key Decisions Scrutiny Work Programme 2013/14	Clinical Commissioning Group 'Better Health for Sunderland'  Urgent Care Service Reform – Update on Progress  Corporate Parenting Annual Report  Notice of Key Decisions  Scrutiny Work Programme 2013/14	Notice of Key Decisions Scrutiny Work Programme 2013/14	Sunderland Healthwatch Annual Audit Letter Integrated Wellness Notice of Key Decisions Scrutiny Work Programme 2013/14	Local Authority Trading Company  20mph Zones  Housing Financial Assistance Policy  CfPS Parliamentary Series  Notice of Key Decisions  Scrutiny Work Programme 2013/14	Children and Young People Plan Refresh  Council Annual Complaints Report  Children's Services Scrutiny Panel: Child and Adolescent Mental Health  Effective Health Scrutiny  Notice of Key Decisions  Scrutiny Work Programme 2013/14	Schools Performance Building Participation in Physical Activity, Leisure and Sport  Draft Final Policy Review Reports  Scrutiny Member Development  Notice of Key Decisions  Scrutiny Work Programme 2013/14	Joint Health & Wellbeing Strategy – Progress  Annual Report – Director of Public Health 2013  Safer Sunderland Partnership  Safeguarding and Looked After Children's Services Ofsted Inspection – Progress against Action Plan  Outcome of the Peer Challenge – Adult Social Care  Draft Final Policy Review Reports  HHAS Scrutiny Panel: Financial Assistance Policy  Children's Services Scrutiny Panel: CYPP Refresh	South Tyneside Foundation Trust Quality Account  Annual Monitoring the Delivery of Agreed Scrutiny Recommendations  Draft Final Policy Review Reports  Scrutiny Annual Report  Public Health Wellness and Culture Panel: Integrated Wellness  Notice of Key Decisions  Scrutiny Work Programme 2013/14

								Notice of Key Decisions Scrutiny Work Programme 2013/14	
Lead Scrutiny Member Update	Lead Scrutiny Member Update	Lead Scrutiny Member Update	Lead Scrutiny Member Update	Lead Scrutiny Member Update	Lead Scrutiny Member Update	Lead Scrutiny Member Update	Lead Scrutiny Member Update	Lead Scrutiny Member Update	Lead Scrutiny Member Update
Substantial Variations to Service - Health									
CCFA/Members items/Petitions				Veterans – Health Inequalities					

#### SCRUTINY COMMITTEE

#### **LEAD SCRUTINY MEMBER UPDATE: FEBRUARY 2014**

#### JOINT REPORT OF THE LEAD SCRUTINY MEMBERS

## 1. PURPOSE OF THE REPORT

1.1 To provide an update to the Scrutiny Committee regarding the work of each of the six Lead Scrutiny Members and supporting Panels.

#### 2. SCRUTINY LEAD MEMBER UPDATE

## Scrutiny Chair and Vice Chair (Cllrs David Tate and Norma Wright)

- 2.1 On 24 January, Cllr Tate chaired the Joint Member and Officer Regional Scrutiny Meeting at Gateshead Civic Centre. Members and officers heard from the Equalities Commission in regard to the human rights of those in receipt of home care services and the Care Quality Commission's revised approach to the inspection of adult social care providers and health services.
- 2.2 On 29 January, the Chair and Vice Chair met with Victoria French, Assistant Head of Community Services (Sport and Leisure), to discuss scrutiny's involvement in the design of the policy for Building Participation in Physical Activity and Sport.
- 2.3 On 12 February, the Chair, Vice Chair and Lead Member for Health Housing and Adult Services met with Neil Revely, Director of People Services and Karen Graham, Assistant Policy Lead for Health to discuss developments in regard to the Health and Wellbeing Board and the Joint Health and Wellbeing Strategy.

## Children's Services (Cllr Debra Waller)

- 2.4 In its final evidence gathering session the Children's Services Panel met a family who had undertaken the Lifestyle, Activity and Food (LAF) Programme. This was a good opportunity for the Panel to witness the positive impact the LAF programme can have on individuals and families. It also provided some fundamental evidence for the review. Members were impressed by the confidence exhibited by the young person and the responses provided to the questions the panel had asked. This clearly illustrated one of the other benefits of the LAF programme in developing a young person's confidence and self-esteem.
- 2.5 With evidence gathering completed the Panel have drawn together the main themes arising from their investigations and prepared a report which provides a clear summary of the review along with conclusions and the Panel's recommendations. It is fully acknowledged that the issue of

childhood obesity is a global situation and it would be foolish to think that the panel's investigation can turn this around. However, it does raise some important and issues and illustrates a lot of the positive work being done in and around Sunderland.

2.6 The next meeting of the Panel takes place in early February and will be to look at the Children and Young People's Plan as commissioned by the Scrutiny Committee. A full report will be provided to a future meeting of the Scrutiny Committee.

## City Services (Cllr Stephen Bonallie)

- 2.7 On 11 December, the Panel considered the draft policy review report into alcohol misuse and the development of licensing policy in the city.
- 2.8 A copy of the report is included on the agenda for this meeting. At the Panel meeting, Members emphasised that the council should continue to lobby the Government over the low unit price of alcohol in many supermarkets and off licenses. It also stressed the importance of raising awareness of the powers available to residents to object to licensing applications.
- 2.9 In December 2013, the Panel also began its review into the approach being taken to flood risk management in the city. The Panel was informed of the main causes flooding; including coastal, river, surface water and failure of infrastructure (eg sewer system). It was noted that historically flooding in the city has been a mix of coastal, surface water and sewer capacity issues.
- 2.10 The Panel was also informed about the respective roles of the key players; including the Council, Environment Agency and Northumbrian Water. During the next few months the Panel will be discussing flood risk planning with all of the above, as well contributing to the approach of the forthcoming Local Flood Risk Management Strategy.

## Health, Housing and Adult Services (Cllr Christine Shattock)

- 2.11 The HHAS Scrutiny Panel has concluded its evidence gathering by meeting representatives from Gentoo. The meeting provided an opportunity to discuss a number of initiatives and support that Gentoo have put in place to help their tenants, which will include carers, as a result of the implications emerging from welfare reforms.
- 2.12 The Panel are now beginning to develop themes from the evidence gathered and will be preparing their report, conclusions and recommendations. The final report will be presented to a future meeting of the Scrutiny Committee.

2.13 The Panel are to meet next on 20 February and will be receiving a report on the Housing Financial Assistance Policy Plan as commissioned to them by the Scrutiny Committee. A further update from the panel will be presented to the committee in due course.

## Public Health, Wellness and Culture (Cllr George Howe)

- 2.14 The Panel held a meeting on 23 January and was provided with an overview of a programme of service reform related to integrating wellness services. The Scrutiny Committee commissioned this item to the Panel at its meeting on 7 November 2013.
- 2.15 The Panel received information about the list of services to be commissioned to a new integrated service model including programmes such as physical activity, stop smoking, weight management and alcohol. More work will be done with communities to understand barriers and opportunities for people to make healthy choices in their lives. Services can then be developed which are aligned to the needs of local communities thereby beginning an approach to co-design and eventually a co-production model.
- 2.16 New services are due to be delivered from October 2014. Prior to that stage, the key work in defining the shape of services and the specifications to underpin those will take place. The Panel decided it would like the opportunity to hear more about the design of the service before feeding back its views to the Scrutiny Committee and will therefore schedule a further meeting when more information is available about the proposed service model.

## Skills, Economy and Regeneration (Cllr Tom Martin)

- 2.17 At its last meeting on 3 February, the Panel received a presentation from Jill Laverick, Corporate Affairs Manager on "Make it Sunderland" and its contribution to the diversification of the local economy.
- 2.18 MAKE it Sunderland is a new inward investment marketing campaign for the city that was launched in June 2012 and whose work has been informed by the Sunderland Economic Masterplan.
- 2.19 Make It Sunderland aims to raise the profile of Sunderland both nationally and internationally and help to create jobs and drive investment. Its work is focused on a number of key economic sectors; including automotive, manufacturing, software and offshore.
- 2.20 During the past year, Make It Sunderland has developed an extensive network and relationship base, exhibited at 15 national and international conferences and gained extensive press coverage for the city.

2.21 As part of its work programme, the Panel is also making arrangements for a tour of regeneration sites within the city such as St Mary's Way and the Vaux site. The visit will also include an opportunity to discuss the implications of the Business Improvement District. It is anticipated that the visit will take place during the first week in March.

## Responsive Services and Customer Care (Cllr lain Kay)

- 2.19 The Panel is carrying out a review of volunteering with a focus on unlocking capacity and met on 27 January to take evidence from the Sunderland Partnership on its strategic approach to working with VCS and from the Public Health team on community-based public health service delivery.
- 2.20 Through the Sunderland Partnership, a new Volunteering Strategy will be delivered. The strategic overview of the changing nature of volunteering in the city includes support to the voluntary sector for coordinating the expansion of food banks in the city and the 'one for the basket' initiative. This is one example of responsive targeting of voluntary activity when demand is created. There are plans to extend this way of working to the re-use of school uniforms. The Partnership is also linked into the University by supporting foreign students to engage in voluntary activity.
- 2.21 The Public Health Locality Team has been leading on the establishment of networks in local areas to bring voluntary sector organisations round the table on specific issues such as men's health and mental health. Students from the University link into local activities by volunteering for public health activities when this supports their studies. We heard that there is enough willingness to take part in volunteering but there is often a lack of leadership and direction to capitalise on the efforts.
- 2.22 In addition to the main policy review, the Panel took evidence on mechanisms for reporting incidents of hate crime. The ARCH system is currently being improved to be integrated with other sources of information which will allow for trends and patterns to be identified and will provide better support for the victim. Panel members will be seeing the new system in operation and will seek further information about the intended benefits of upgrading and improving the current system.

#### 3. CHANGES TO PANEL MEMBERSHIPS

- 3.1 Non-executive Members are allocated to a scrutiny panel; membership of the panels has been decided in accordance with current political arrangements.
- 3.2 Scrutiny Panels are informal; therefore there is flexibility within the arrangements to revise Panel memberships at any point in the municipal year to reflect changes to Member capacity and other commitments.

3.3 There are no changes to report; therefore the complete membership of the Scrutiny Panels is attached for information and consideration as **Appendix** 1 of this report.

## 4. DEDICATED SCRUTINY BUDGET

- 4.1 A small budgetary provision of £15,000 per annum is available to the Scrutiny Committee and the supporting Panels to deliver the agreed Annual Scrutiny Committee Work Programme.
- 4.2 As of 3 February 2014 the breakdown of the budget stood as follows:-

Description	£
Scrutiny Development	2,749.29
Member Development	5,154.74
Policy Review Development	0.00
Total Expenditure to Date	7,904.03
Budget	15,000.00
Remaining Budget	7,095.97

#### 5. **RECOMMENDATIONS**

5.1 It is recommended that the Scrutiny Committee notes and considers the update of the Lead Scrutiny Members.

#### 6. BACKGROUND PAPERS

Scrutiny Committee Agenda and Papers

Contact Officer: Helen Lancaster, Scrutiny Coordinator

Helen.lancaster@sunderland.gov.uk

0191 561 1233

# **APPENDIX 1**

## **SCRUTINY PANEL MEMBERSHIP**

City Services	Health, Housing & Adult Services
Scrutiny Lead Member: Cllr Stephen Bonallie	Scrutiny Lead Member: Cllr Christine Shattock
Cllr Neville Padgett Cllr Michael Essl Cllr Stuart Porthouse Cllr Lynda Scanlan Cllr Steven Foster Cllr Amy Wilson Cllr Dianne Snowdon	Cllr Jill Fletcher Cllr Ronny Davison Cllr Alan Emerson Cllr Rosalind Copeland Cllr Darryl Dixon Cllr Lisa Smiles Cllr Barbara McLennan Cllr Dorothy Trueman Cllr Mary Turton Cllr Gemma Taylor
Children's Services	Skills, Economy & Regeneration
Scrutiny Lead Member: Cllr Debra Waller	Scrutiny Lead Member: Cllr Tom Martin
Cllr Florence Anderson Cllr Linda Williams Cllr Doris MacKnight Cllr Anthony Farr Cllr Philip Tye Cllr Robert Oliver Cllr Bob Francis	Cllr Bob Price Cllr Christine Marshall Cllr David Snowdon Cllr Denny Wilson Cllr Len Lauchlan Cllr Tom Wright Cllr Peter Wood
Public Health, Wellness & Culture	Responsive Services & Customer Care
Scrutiny Lead Member: Cllr George Howe	Scrutiny Lead Member: Cllr lain Kay
Cllr Debra Waller Cllr Louise Farthing Cllr Fiona Miller Cllr Julia Jackson Cllr Rebecca Atkinson Cllr David Errington Cllr Paul Maddison	Cllr Bob Heron Cllr Betty Gibson Cllr Barry Curran Cllr Anne Lawson Cllr John Scott Cllr George Thompson Cllr John Wiper

Page 297 of 299

#### REQUEST FOR INCLUSION OF AN ITEM

#### REPORT OF THE CHIEF EXECUTIVE

## 1. Purpose of Report

1.1 To consider the inclusion of an additional item in the Scrutiny Committee work programme.

## 2. Background

2.1 Protocol 1 of the Scrutiny Handbook provides a procedure for Members to follow when requesting items to be considered by the Scrutiny Committee (see also the Council's Constitution Part 4 Section 5 Rules of Procedures Paragraph 9).

## 3. Item Requested

- 3.1 The Lead Member for Health, Housing and Adult Services has requested consideration of the following item:
  - 10 Sea View Road West Respite Centre
- 3.2 The Scrutiny Committee is asked to consider the proposals to reduce the operating times of 10 Sea View Road West Respite Centre, brought to the attention of the Lead Member for Health, Housing and Adult Services by colleagues from Washington East ward.
- 3.3 10 Sea View Road West provides short breaks, away from their families, for up to seven disabled children and young people at a time. Short breaks give parents and carers a chance to recharge their batteries or spend more time with other children in their family.
- 3.4 At the same time children and young people who stay there are encouraged to enjoy themselves by making new friends and trying new experiences, ultimately helping them develop toward independence as much as they are able to. There are a number of communal areas including a lounge, dining room, cinema room and games room as well as a large rear garden with play area which includes play equipment for wheelchair users.

## 4. Framework for Consideration of Submissions

4.1 In accordance with the council's Constitution and with Protocol 1, the Committee may choose to respond within the following framework:

- (1) The Scrutiny Committee may determine that the item is not relevant to the functions of the Committee. In these circumstances the Committee can resolve to take no action.
- (2) If the issue is linked to an existing work programme item (within the next two cycles) then it should be discussed as part of that item and included in any officer report.
- (3) If the issue is a new item of business, the Scrutiny Committee may:
  - (a) Request a response in writing (with copies to all Members of the Committee) or
  - (b) Request a presentation or report to a future Scrutiny Committee meeting, or
  - (c) Request a presentation or report to a future Panel meeting, or
  - (d) Decide that the issue raised does not merit any response beyond noting the matter, or
  - (e) Decide to express a view or make a recommendation if the Committee considers it has sufficient information to make a fully informed decision.

#### 5. Recommendation

The Committee is asked to consider the request and determine from the framework set out in Section 4 of this report which option to pursue.

## 6. Background Papers

Sunderland City Council Constitution and Scrutiny Handbook

Contact Officer: Helen Lancaster, Scrutiny Coordinator

Helen.lancaster@sunderland.gov.uk