


Pathway reform for acutely sick and injured children



Working together to make South of Tyne and Wear healthy for you

Gateshead Primary Care Trust • South Tyneside Primary Care Trust • Sunderland Teaching Primary Care Trust



'Getting Better Together'

commissioning
better services
for sick and
injured children.








Clinical Reference and Steering Group – March 2008

- Consultant Paediatricians
- Nurses (acute and community)
- Directors and business managers
- GP
- NHS Direct
- Local Authority
- NEAS
- NHS Institute for Innovation and Improvement





Options for the future

Option one:

Implementation of a range of service developments including:

- walk-in services available to children of all ages
- children's community nursing team support for acutely ill and injured children and young people
- children's short-stay assessment units in hospitals in Gateshead, Sunderland and South Tyneside, available for limited hours, eg 8.00am - 10.00pm
- inpatient care available at Sunderland Royal Hospital and the Great North Children's Hospital at the Royal Victoria Infirmary, Newcastle.

Option two:

Implementation of a range of service developments including:

- walk-in services available to children of all ages
- children's community nursing team support for acutely ill and injured children and young people
- children's short-stay assessment units in hospitals in Gateshead, Sunderland and South Tyneside, available for 24 hours each day
- inpatient care available at Sunderland Royal Hospital and the Great North Children's Hospital at the Royal Victoria Infirmary, Newcastle.



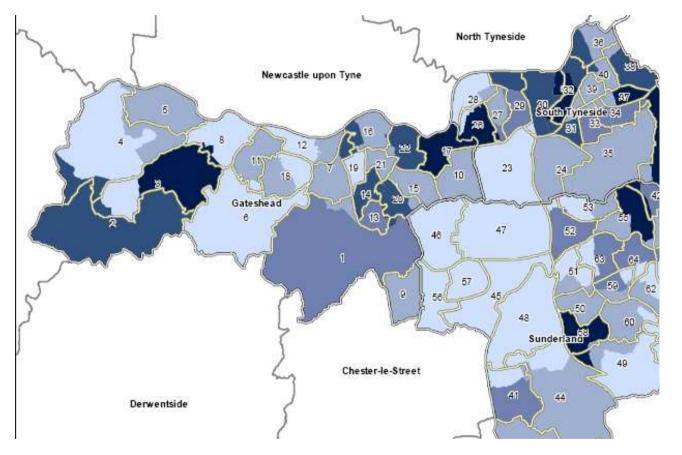
Why change?

- Nature of childhood illness has changed
- More children with long term conditions and complex needs
- Fragmentation of services and systems
- Changes in workforce
- Proposal is not about saving money



NHS South of Tyne and Wear

South of Tyne map & population figures




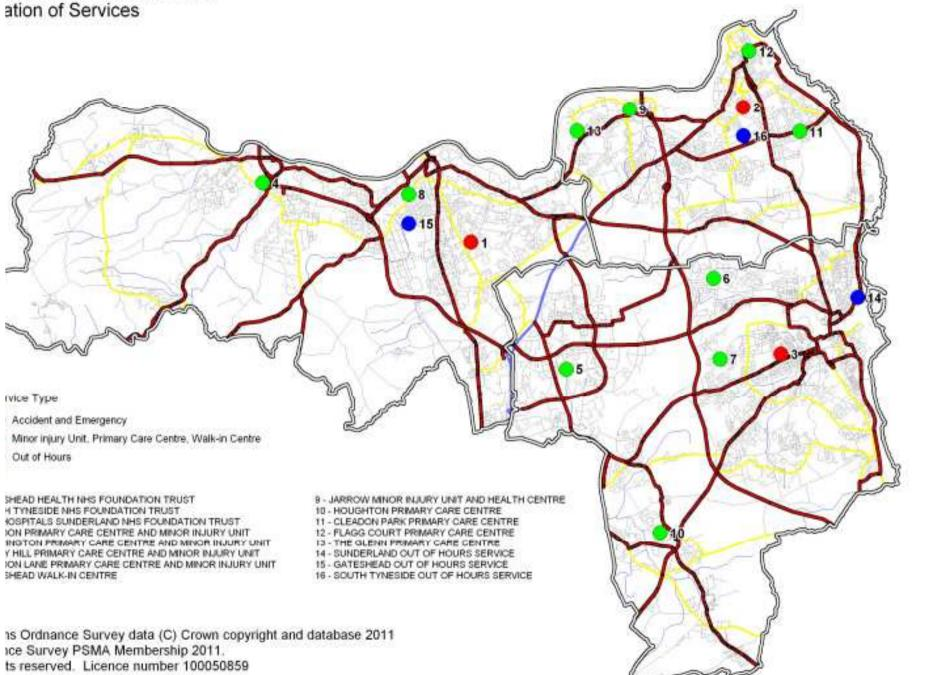
Sunderland Adults: 197,459 Children: 64,955

South Tyneside Adults: 121,838 Children: 34,826


Gateshead Adults: 161,308 Children: 46,631

SoTW Adults: 627,017 Children: 146,412





Engagement work with parents and young people



Comments cards – 7000 distributed across GP practices, schools, libraries and children's centres – few returned

Questionnaires – 250 distributed and 156 returned

Structured interviews – 141 in children's centres and healthcare settings

Focus groups – through existing youth parliaments



Feedback from parents and young people



- Many respondents were positive
 - Confident that they knew where to get advice
 - Generally satisfied with services
 - Confident with diagnosis and treatment
 - Pleased with friendliness and efficiency of staff
- Some respondents reported negative experiences with a small number of reporting very poor experiences
- Many identified areas for improvement



Themes from young people and parents – autumn 2008



- Better access to GP especially out of normal hours
- Better access when child is first ill
- Good communication between professionals
- To be kept informed about child's condition
- Staff competent to assess children in all parts of the pathway
- Child friendly environment in A&E/WIC/MIU
- Speedy diagnosis
- Services that meet needs of young people as well as children
- Services that meet the needs of children with special needs
- Timely feedback from NHS Direct and Out of Hours Services
- Reduction in waiting times in A&E and WIC/MIU




Data review - Sunderland




Sunderland TPCT Children's Activity Overview 10/11							
	First	Follow Up	Bective	Bective	Non Elective	Emergency	A&E
Provider	Outpatient	Outpatient	Inpatient	Daycase	Inpatient	Inpatients	Attendances
City Hospitals Sunderland NHS FT	11,146	30,859	705	1,625	119	3,916	20,337
	83%	86%	77%	65%	55%	85%	93%
Gateshead Health NHSFT	394	717	7	22	14	330	963
	3%	2%	1%	1%	6%	7%	4%
South Tyneside NHSFT	100	120	0	10	6	34	119
	1%	0%	0%	0%	3%	1%	1%
Newcastle Upon Tyne Hospitals NHS FT	1,084	3,004	191	749	72	234	77
	8%	8%	21%	30%	33%	5%	0%
County Durham and Darlington NHSFT	729	1,112	10	81	5	81	175
	5%	3%	1%	3%	2%	2%	1%
Other Providers	20	36	2	12	1	13	94
	0%	0%	0%	0%	0%	0%	0%
Total	13,473	35,848	915	2,499	217	4,608	21,765






Data review – South Tyneside

South Tyneside PCT Children's Activity Overview 10/11							
	First Outpatien t	Follow Up Outpatien t	Elective Inpatient	Elective Daycase	Non Elective Inpatient	Emergenc y Inpatients	A&E Attendanc e
Provider							
City Hospitals Sunderland NHS FT	951	1,610	166	263	13	101	660
	14%	14%	51%	21%	5%	3%	5%
Gateshead Health NHS FT	120	154	4	3	5	38	130
	2%	1%	1%	0%	2%	1%	1%
South Tyneside NHS FT	4,509	6,834	24	478	166	2,695	11,289
	64%	60%	7%	38%	68%	88%	92%
Newcastle Upon Tyne Hospitals NHS FT	1,149	2,439	128	484	53	180	57
	16%	21%	39%	38%	22%	6%	0%
County Durham and Darlington NHS FT	276	329	5	27	0	46	20
	4%	3%	2%	2%	0%	1%	0%
Other Providers	13	31	1	4	7	14	71
	0%	0%	0%	0%	3%	0%	1%
Total	7,018	11,397	328	1,259	244	3,074	12,227

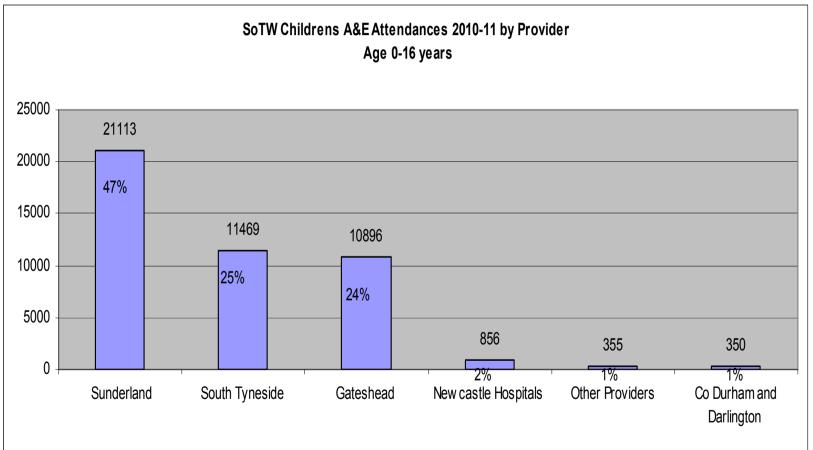


Data review – Gateshead


Gateshead PCT Children's Activity Overview 10/11							
	First Outpatien t	Follow Up Outpatien t	Elective Inpatient	Elective Daycase	Non Elective Inpatient	Emergenc y Inpatients	A&E Attendanc e
Provider							
City Hospitals Sunderland NHS FT	310	438	82	100	5	21	116
	4%	2%	23%	7%	2%	0%	1%
Gateshead Health NHS FT	4,599	12,519	33	169	121	3,694	9,803
	52%	59%	9%	11%	46%	85%	89%
South Tyneside NHS FT	37	43	0	2	0	11	61
	0%	0%	0%	0%	0%	0%	0%
Newcastle Upon Tyne Hospitals NHS FT	3,628	7,941	239	1,221	113	565	722
	41%	37%	67%	81%	43%	13%	7%
County Durham and Darlington NHS FT	178	219	1	12	5	32	155
	2%	1%	0%	0%	2%	1%	1%
Other Providers	14	22	1	1	20	15	190
	0%	0%	0%	0%	8%	0%	2%
Total	8,767	21,183	356	1,505	264	4,338	11,047



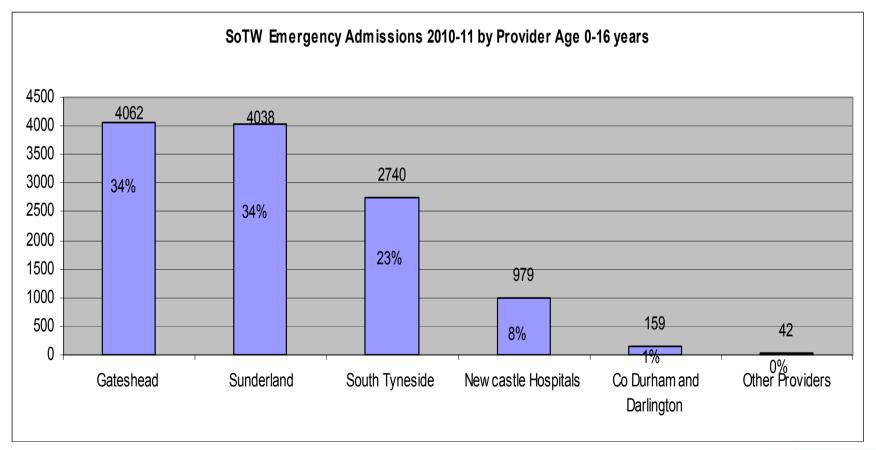
A&E attendances








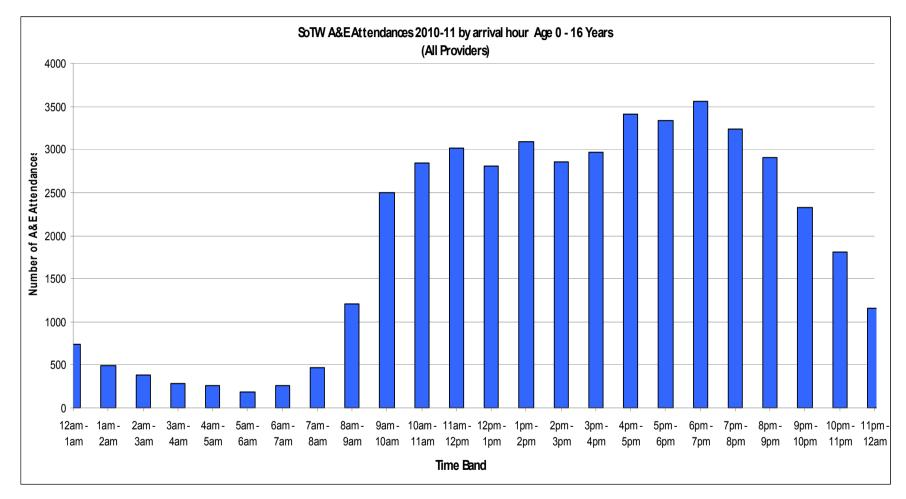
Emergency admissions



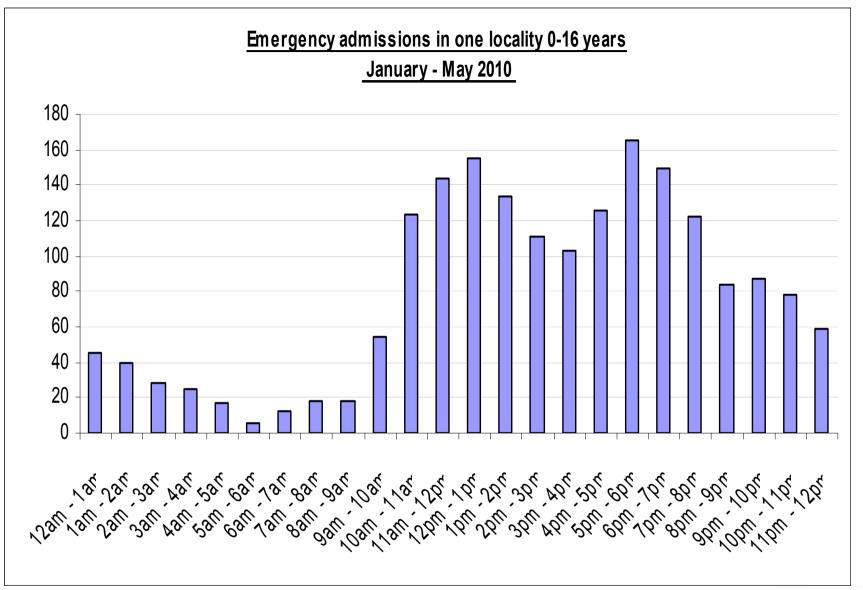


Most children's emergencies present between the hours of 8.00am and 11.00pm:

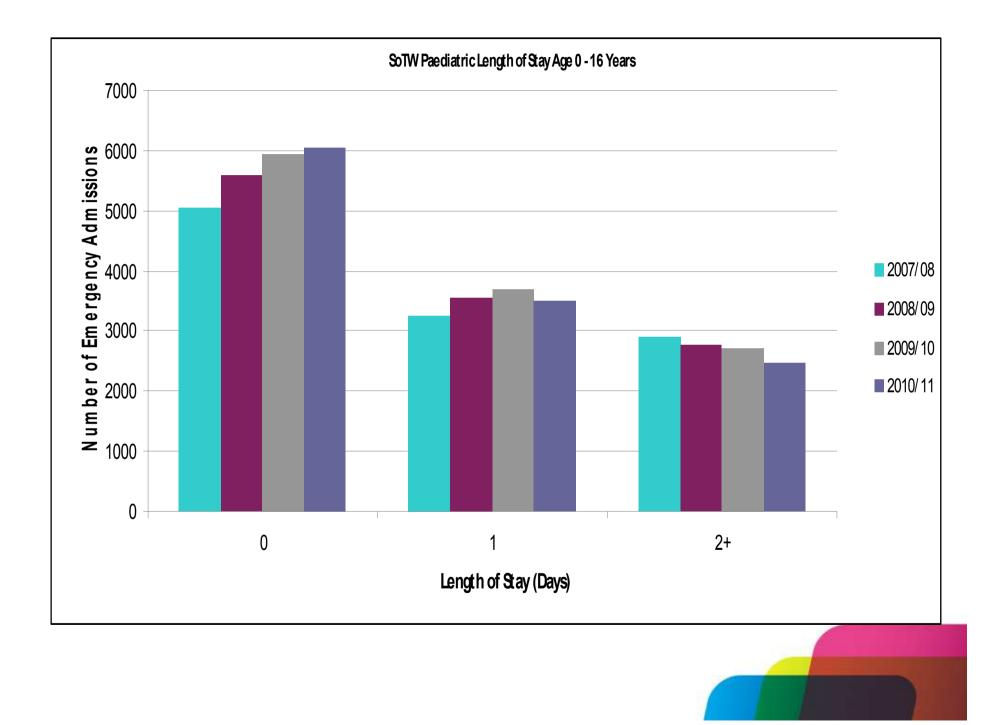


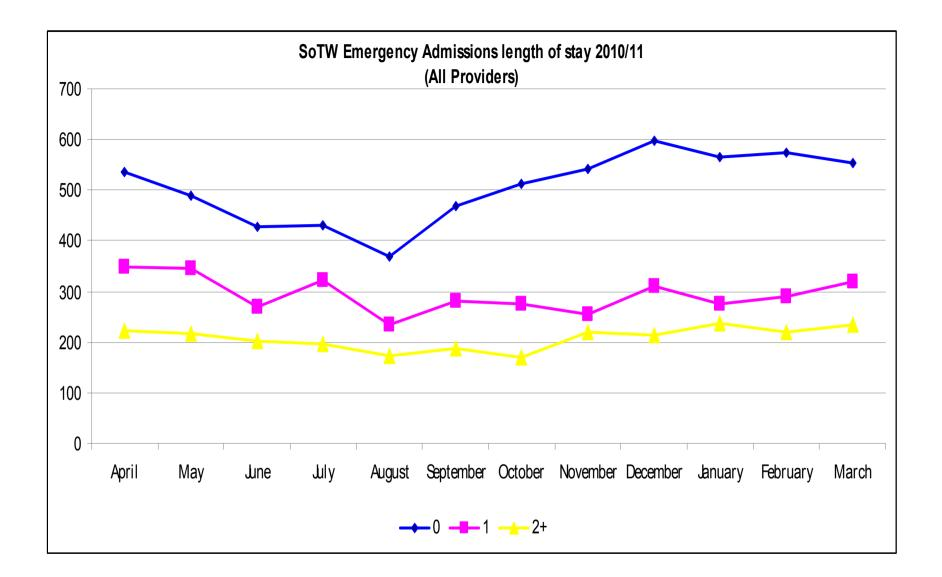




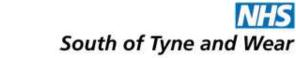












Ongoing developments

Financial support from PCT for:

- Children's community nursing teams enhanced service
- Walk in centres/minor injuries units children of all ages
- Continued 'testing' of paediatric short stay model of working






Clinical perspective

Rosemary Menzies, Consultant Paediatrician, Gateshead Health Foundation Trust.

Gabriel Okugbeni, Consultant Paediatrician, South Tyneside Foundation Trust.

Geoff Lawson, Consultant Paediatrician, City Hospitals Sunderland Foundation Trust.





Clinical evidence base

Royal College of Paediatrics and Child Health:

- Supporting Paediatric Reconfiguration A Framework for Standards (2008)
- Standards for Paediatric Services (April 2011)
- Modelling the Future I (2007), II (2008), III (2008)
- Facing the Future (2011)

External review - National Clinical Advisory Team (Nov 2011):

- Support the case for change and the need to concentrate resources for inpatient care within one hospital (City Hospitals Sunderland).
- Both options 1 and 2 will provide a high quality safe service for children with acute illness with the level of senior clinical presence incorporated into both options.







Community nursing services:


8 year old Ben has an infection and requires intravenous antibiotics three times each day for a number of days.



Assessment and short stay units – paediatric assessment early in pathway:

3 year old Jenny has been unsettled and crying for 24 hours. She has high temperature and appears distressed when passing urine. Her mum notices that she has become unresponsive and then begins to shake.






What will be different

Inpatient care:

Stacey is 9 years old and has been complaining of abdominal pain, a number of hours have passed and the pain is getting worse. Her parents take her to see the GP who is concerned that she has appendicitis.

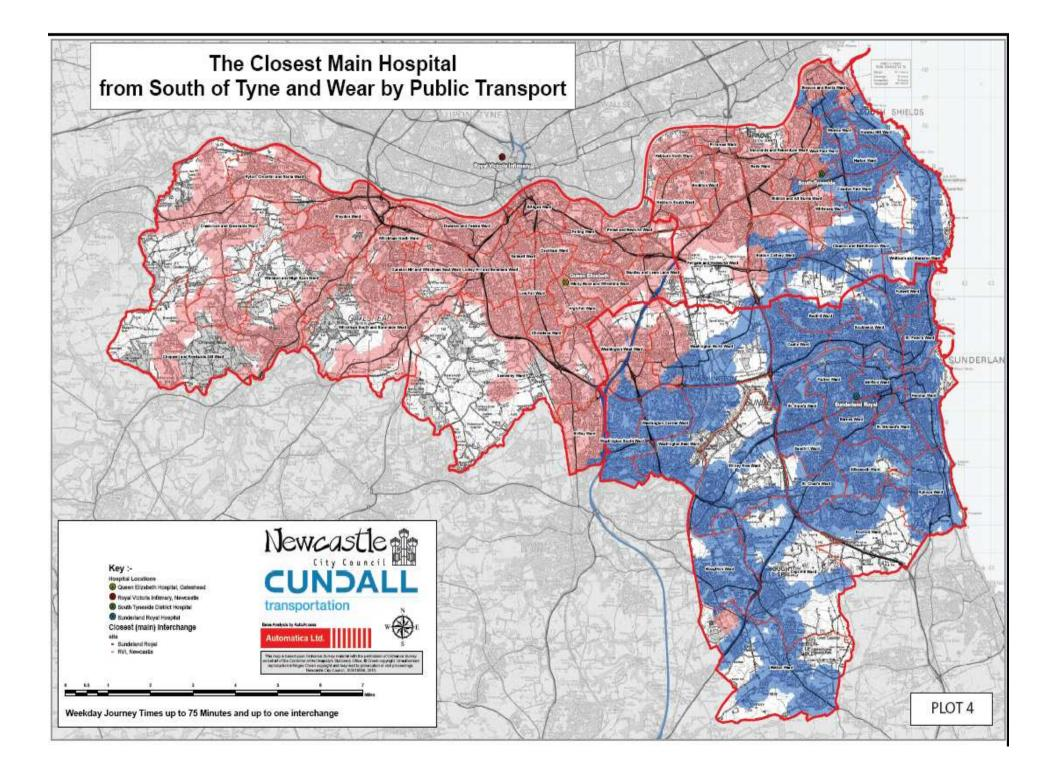





Travel implications

- Many children access elective care or outpatient care in Newcastle or Sunderland
- Access to services is often easier by car
- National statistics show that 75% of people report that they would use a car to get to their local hospital
- Local hospital survey indicated that only 7% of those patients that took part in survey had used public transport
- Small number of families would travel further
- Travel analysis completed and available on web site








Consultation

- Broad range of stakeholders identified and information distributed
- Public meetings January/February/March
- Informal meetings as requested
- Further engagement work with community groups





What happens next

- PCT led consultation
- North East Quality Observatory Independent review and analysis of feedback
- PCT Board will listen to and consider views of partners and the public in making a decision on the future pathway
- OSCs may refer to secretary of state

