

Bonfire Period Report

Incidents between 1st November and 6th November

Contents

Data contained in the following dashboards comes from the Incident Recording System which is transferred to a data warehouse at 09:00hrs every day. Changes made to the live IRS system before this time **will not be included** in the Power BI dashboards, changes made after this time will be picked up in the next data refresh the following morning.

Only IRS records that are marked as 'checked' are included in the dashboards; any IRS reports in the live IRS system with a status of 'not started', 'not complete', 'complete' or 'complete-non CLG' are excluded from the data so that only validated incidents are included for reporting purposes. This is to ensure decisions are based on accurate, validated data.

Please note: Some incidents may be 're-opened' (and therefore changed to 'not complete' status) in the live IRS system for amendments. This may mean that they are temporarily removed from the dashboard if they are not changed back to 'checked' before the 09:00 data transfer.

- 2022/2023
- O 2021/2022
- O 2020/2021
- O 2019/2020

District

- ✓ Gateshead
- ✓ Newcastle
- ✓ North Tyneside
- ✓ South Tyneside
- Sunderland

Station

- ✓ Select all
- ✓ Birtley (W)
- ✓ Byker (F)
- ✓ Chopwell (Z)
- ✓ Farringdon (Q)
- ✓ Gateshead (V)
- ✓ Gosforth (E)
- ✓ Hebburn (T)
- ✓ Marlev Park (M)

Ward

- ✓ Select all
- ✓ Arthur's Hill
- ✓ Barnes
- ✓ Battle Hill
- ✓ Beacon and Bents
- ✓ Bede
- ✓ Benton
- ✓ Benwell & Scotswood

Bonfire Period

Incidents between 1st November and 6th November

Injuries (LI05)

2

Deliberate Secondary Fires (LI16)

183

Deliberate Refuse Fires (LI18)

173

Wheelie Bin Fires

34

Primary Fires (LI29)

44

Firework Related Primary Fires (LI29)

2

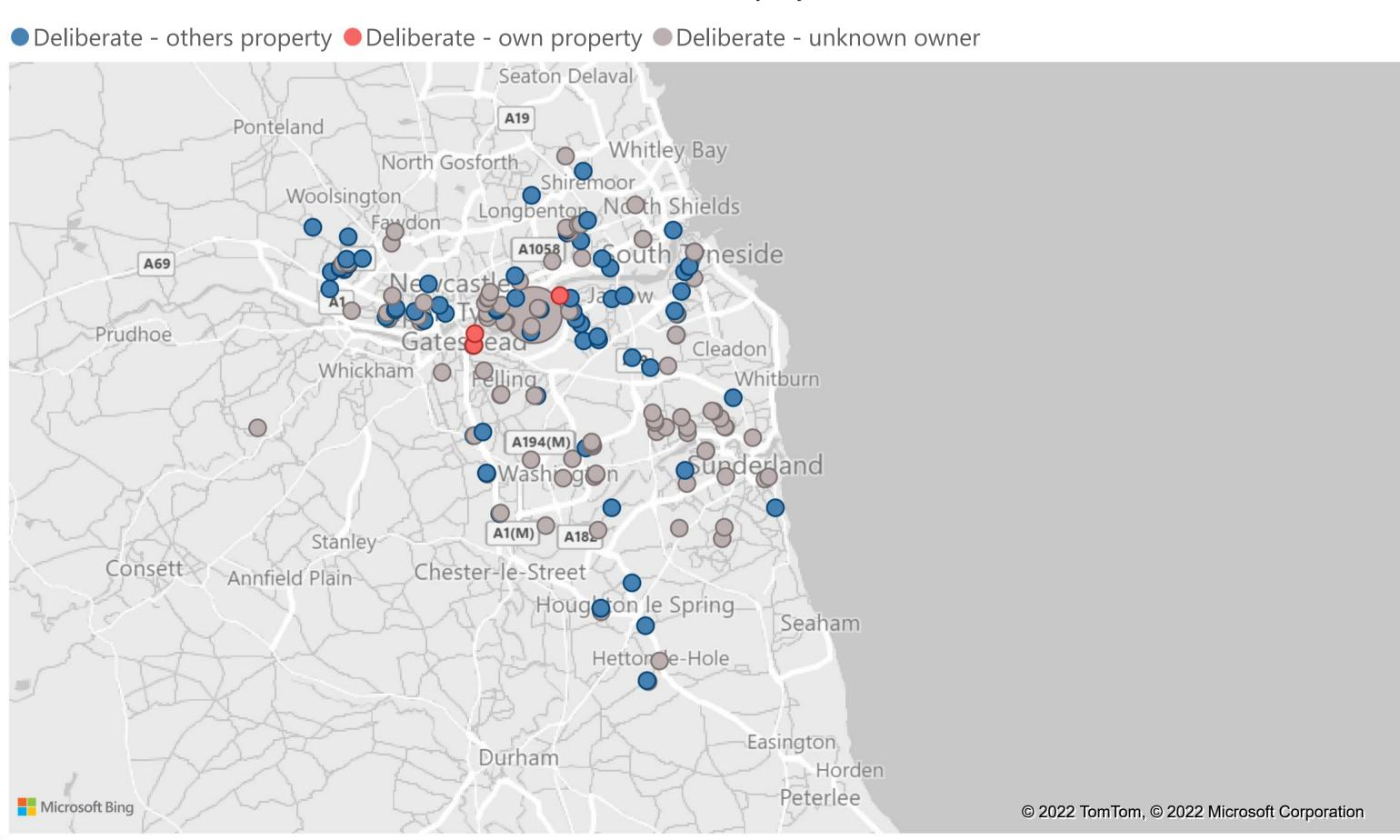
Firefighter Attacks

7

Total Number of Fires

245





- **2022/2023**
- O 2021/2022
- O 2020/2021
- O 2019/2020

District

- ✓ Gateshead
- ✓ Newcastle
- ✓ North Tyneside
- ✓ South Tyneside
- Sunderland

Station

- ✓ Select all
- ✓ Birtley (W)
- ✓ Byker (F)
- ✓ Chopwell (Z)
- Farringdon (Q)
- ✓ Gateshead (V)
- Gosforth (E)
- ✓ Hebburn (T)
- ✓ Marlev Park (M)

Ward

- ✓ Select all
- ✓ Arthur's Hill
- ✓ Barnes
- ✓ Battle Hill
- ✓ Beacon and Bents
- ✓ Bede
- ✓ Benton
- ✓ Benwell & Scotswood

Bonfire Period

Incidents between 1st November and 6th November

Injuries (LI05)

Victim Count ▼	Same Period Last Year	%	5 Change
2		2	0.0 %

Deliberate Secondary Fires (LI16)

Incident Count	Same Period Last Year	% Change ▼
183	178	2.8 %

Total Incidents

Incident Count	Same Period Last Year	Difference	% Change
432	437	-5	-1.1 %

Primary Fires (LI29)

Incident Count	Same Period Last Year	% Change
44	37	18.9 %

Firework Related Primary Fires (LI29)

Incident Count	Same Period Last Year		% Change
2		2	0.0 %

Total Incidents on 5th November

Incident Count	Same Period Last Year	Difference	% Change
149	182	-33	-18.1 %

Firefighter Attack

	Same Period Last Year		% Change
7		5	40.0 %

Wheelie Bin Fires

Incident Count	Same Period Last Year	% Change
34	26	30.8 %

Deliberate Refuse Fires (LI18)

Incident Count ▼	Same Period Last Year	% Change
173	157	10.2 %

Firework Related Primary Fires on 5th November

Incident Count	Same Period Last Year		% Change
1		1	0.0 %

- **2**022/2023
- **2**021/2022
- **2**020/2021
- **2**019/2020

District

- ✓ Gateshead
- ✓ Newcastle
- ✓ North Tyneside
- ✓ South Tyneside
- Sunderland

Station

- ✓ Select all
- ✓ Birtley (W)

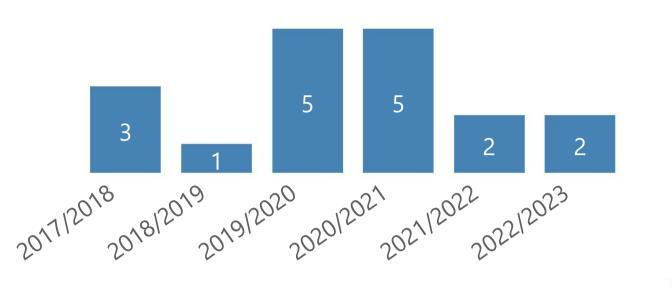
- Farringdon (Q)
- ✓ Gateshead (V)
- ✓ Gosforth (E)
- ✓ Hebburn (T)

- ✓ Select all
- ✓ Arthur's Hill
- ✓ Barnes
- ✓ Battle Hill
- ✓ Beacon and Bents
- ✓ Bede
- ✓ Benwell & Scotswood

Bonfire Period

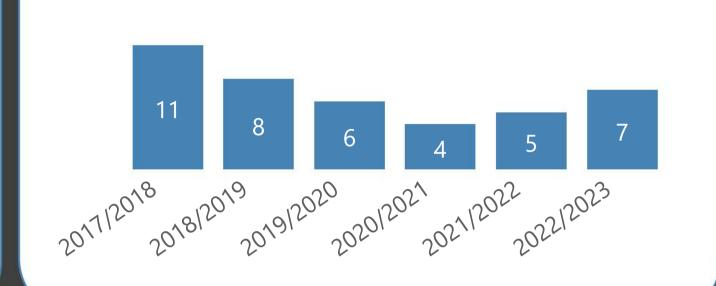
Incidents between 1st November and 6th November

Injuries (LI05)



Primary Fires (LI29)

Firefighter Attacks

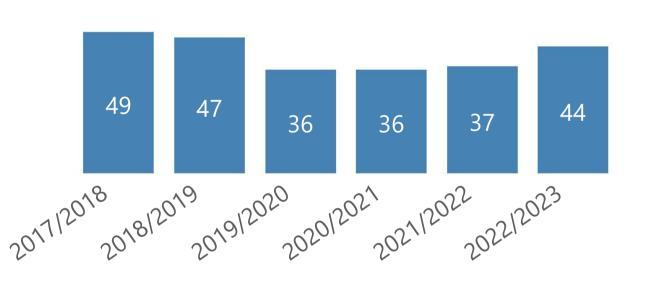


Deliberate Refuse Fires (LI18)

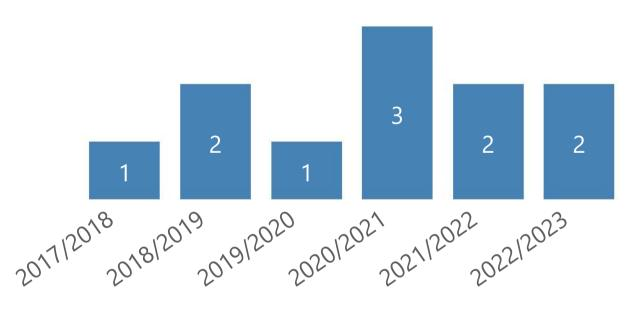


- ✓ Byker (F)
- ✓ Chopwell (Z)

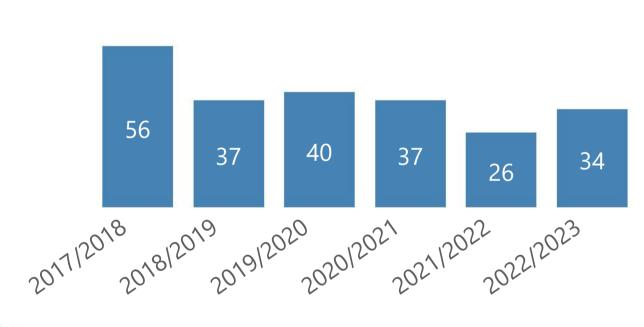
- ✓ Marlev Park (M)



Firework Related Primary Fires (LI29)



Wheelie Bin Fires



Ward

- ✓ Benton

Deliberate Secondary Fires (LI16)



Click here to see Number of Calls Per Day



Total Incidents (LI32)

Fiscal Year	1	2	3	4	5	6	Total	/
2022/2023	41	30	45	54	149	113	432	
2021/2022	42	40	35	42	182	96	437	
2020/2021	38	22	53	86	175	88	462	
2019/2020	42	62	44	42	163	71	424	
Total	251	278	296	415	1097	642	2979	

- 2022/2023
- O 2021/2022
- O 2020/2021
- O 2019/2020

District

- ✓ Gateshead
- ✓ Newcastle
- ✓ North Tyneside
- ✓ South Tyneside
- Sunderland

Station

- ✓ Select all
- ✓ Birtley (W)
- ✓ Byker (F)
- ✓ Chopwell (Z)
- ✓ Farringdon (Q)
- ✓ Gateshead (V)
- ✓ Gosforth (E)
- ✓ Hebburn (T)
- ✓ Marlev Park (M)

Ward

- ✓ Select all
- ✓ Arthur's Hill
- ✓ Barnes
- ✓ Battle Hill
- ✓ Beacon and Bents
- ✓ Bede
- ✓ Benton
- ✓ Benwell & Scotswood

5th November Data Only

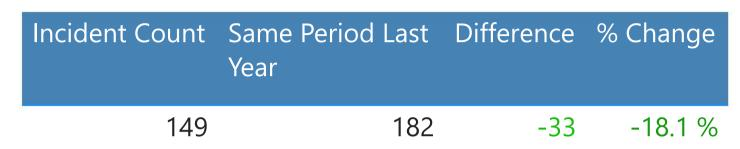
Injuries (LI05)

Victim Count	Same Period Last Year		% Change
0		1	-100.0 %

Deliberate Secondary Fires (LI16)

Incident Count	Same Period Last Year	% Change ▼
69	82	-15.9 %

Total Incidents



Primary Fires (LI29)

Incident Count	Same Period Last Year	% Change
13	11	18.2 %

Firefighter Attack

Incident Count Same Period Last % Change

Deliberate Refuse Fires (LI18)

Incident Count Same Period Last % Change

Year

66

-20.0 %

-10.8 %

Year

Firework Related Primary Fires (LI29)

Incident Count	Same Period Last Year		% Change
1		1	0.0 %

Incident Count	Same Period Last Year		% Change
13	1	1	18.2 %

Wheelie Bin Fires

Incident Count	Same Period Las ⁻ Year	t % (Change
13	•	11	18.2 %

Firework Related Primary Fires on 5th November

Incident Count	Same Period Last Year		% Change
1		1	0.0 %

LI 16 Incident Heatmap by Fire Cause

