

Report Settings Summary

Report Settings Summary

Event	Potential Merger of Pennywell Early Years
Total Responses	20
Total Respondents	1
Questions	All
Filter	(none)
Pivot	(none)
Document Name	Pennywell Early Years - 10 July 2019
Created on	2019-07-10 08:43:13
Created by	Victoria Moseley



Contents

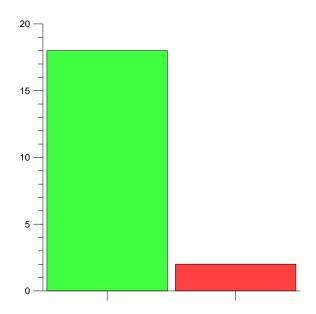
Question 1	3
Question 1 - If no	
Question 2	6
Are you responding as: -	8
Responding to consultation - other	9
Age	11
Sender	12
Prefer to self describe	13
Trans	14
Sexual orientation	15
Prefer to self describe	16
Ethnicity	17
Other ethnicity	19
Religious belief	20
Other religion	21
Disability	22
mpairment	23
mpairment other	24



Question 1

Question responses: 20 (100.00%)

Do you agree with the proposal to amalgamate Pennywell Early Years Centre and Academy 360?



		% Total	% Answer	Count
Yes		90.00%	90.00%	18
No		10.00%	10.00%	2
	otal	100 00%	100 00%	20

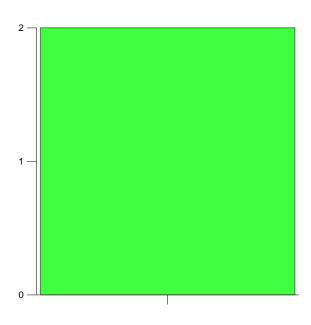


Question 1 - If no

Question 1 - If no

Question responses: 2 (10.00%)

Please tell us here why you do not agree with the proposal.



	% Total	% Answer	Count
[Responses]	10.00%	100.00%	2
[No Response]	90.00%		18
Total	100.00%	100.00%	20

ID	Consultation Point	Consultee	Agent	Answer	Date	Version	Status	Туре
4				This will lock out other schools from sharing the Early Years provisions and its services.	29/05/19 15:25	0.1	Submitted	web
5				There is no evidence presented of Academy 360's track record as an early years provider The benefits, as	29/05/19 15:39	0.1	Submitted	web



Question 1 - If no

ID	Consultation Point	Consultee	Agent	Answer	Date	Version	Status	Туре
				described, are all one way to Academy 360. There is no 'quid pro quo' or reciprocity highlighted within the deal. Who is funding this 'new' arrangement? SCC via a procurement to Academy 360? What financial input will the latter be providing? Its unclear. What are these 'wider savings' referred to? There is no guarantee that the 'outstanding provision' will be sustained particuarly to a provider with no track				

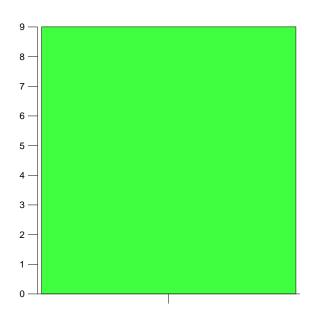


Question 2

Question 2

Question responses: 9 (45.00%)

Do you have any other comments regarding this proposal?



	% Total	% Answer	Count
[Responses]	45.00%	100.00%	9
[No Response]	55.00%		11
Total	100.00%	100.00%	20

ID	Consultation Point	Consultee	Agent	Answer	Date	Version	Status	Туре
2				no , sounds fine	29/05/19 12:14	0.1	Submitted	web
4				There should be fixed service level agreements made between the Council and the Trust with penalties for non conformance.	29/05/19 15:25	0.1	Submitted	web





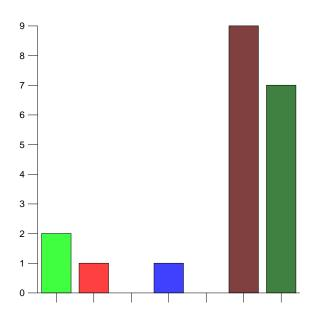
ID	Consultation Point	Consultee	Agent	Answer	Date	Version	Status	Туре
5				My response is based on the little information provided in the 'blurb' above. I'm intrigued as to whether any other options were provided as part of an options appraisal.	29/05/19 15:39	0.1	Submitted	web
9				No.	30/05/19 10:23	0.1	Submitted	web
11				A sensible proposal for her community	31/05/19 15:33	0.1	Submitted	web
17				I believe this would help the nursery to grow and meet the needs of all children within the local area. We can not afford to lose the early years centre	20/06/19 09:26	0.1	Submitted	web
18				would the staff maintain their length of service in the event of future redundancies? has there been sufficient consultation with staff about the implications for their jobs? is there any guarantee that the quality of provision will not be diminished?	23/06/19 22:56	0.1	Submitted	web
19				Would like clarification that all terms and conditions will definitely remain the same	02/07/19 19:43	0.1	Submitted	web
20				Would like clarification that all terms and conditions will definitely remain the same	02/07/19 19:43	0.1	Submitted	web



Are you responding as: -

Are you responding as: -

Are you responding to this consultation as a



Question responses: 20 (100.00%)

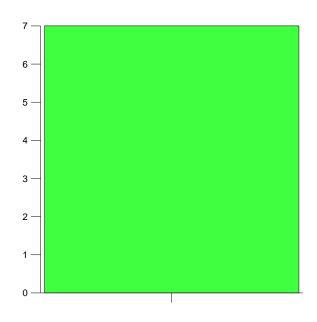
	% Iotai	% Answer	Count
Parent	10.00%	10.00%	2
Carer	5.00%	5.00%	1
School Teacher	0.00%	0.00%	0
Governor	5.00%	5.00%	1
Local Councillor	0.00%	0.00%	0
Local Resident	45.00%	45.00%	9
Other	35.00%	35.00%	7
Total	100.00%	100.00%	20



Responding to consultation - other

Question responses: 7 (35.00%)

Other, please tell us here



	% Total	% Answer	Count
[Responses]	35.00%	100.00%	7
No Response]	65.00%		
Total	100.00%	100.00%	20

ID	Consultation Point	Consultee	Agent	Answer	Date	Version	Status	Туре
2				local resident	29/05/19 12:14	0.1	Submitted	web
3				I'm an retired primary teacher from Broadway Junior school who has taught a large number of children who live in the Pennywell catchment area.	29/05/19 12:16	0.1	Submitted	web



Responding to consultation - other

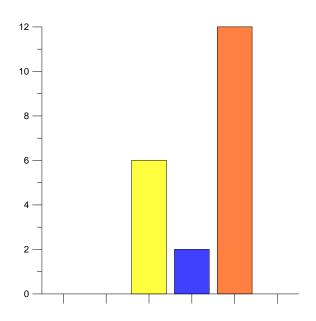
ID	Consultation Point	Consultee	Agent	Answer	Date	Version	Status	Туре
4				Governor of another School in the area	29/05/19 15:25	0.1	Submitted	web
12				Part of wider Sunderland Consultation Group	01/06/19 08:51	0.1	Submitted	web
18				concerned citizen	23/06/19 22:56	0.1	Submitted	web
19				Practitioner	02/07/19 19:43	0.1	Submitted	web
20				Practitioner	02/07/19 19:43	0.1	Submitted	web



Age

Question responses: 20 (100.00%)

Please specify your age group



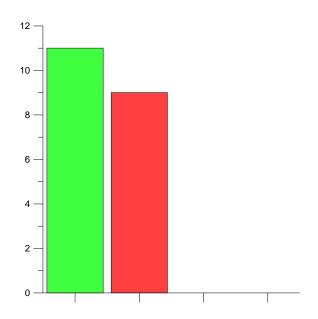
	% Total	% Answer	Count
17 or under	0.00%	0.00%	0
18-24	0.00%	0.00%	0
25-44	30.00%	30.00%	6
45-59	10.00%	10.00%	2
Over 60 years	60.00%	60.00%	12
Prefer not to say	0.00%	0.00%	0
Total	100.00%	100.00%	20



Gender

Gender

What best describes your gender



Question responses: 20 (100.00%)

	% Total	% Answer	Count
Female	55.00%	55.00%	11
Male	45.00%	45.00%	9
Prefer not to say	0.00%	0.00%	0
Prefer to self describe (please state below)	0.00%	0.00%	0
Total	100.00%	100.00%	20

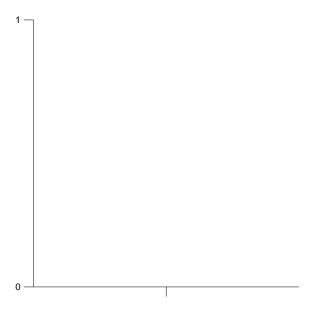




Prefer to self describe

Question responses: 0 (0.00%)

Prefer to self describe, please tell us here.



There is no data to display for this question

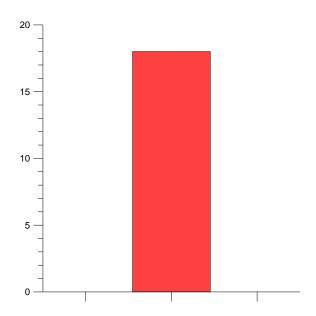
	% Total	% Answer	Count
[Responses]	0.00%	0%	0
[No Response]	100.00%		20
Total	100.00%	0%	20



Trans

Trans

Do you identify as Trans?



Question responses: 18 (90.00%)

	% Total	% Answer	Count
Yes	0.00%	0.00%	0
No	90.00%	100.00%	18
Prefer not to say	0.00%	0.00%	0
[No Response]	10.00%		2
Total	100.00%	100.00%	20

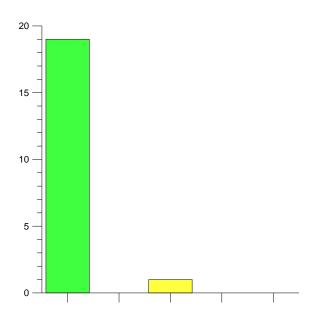




Sexual orientation

Question responses: 20 (100.00%)

How would you define your sexual orientation?



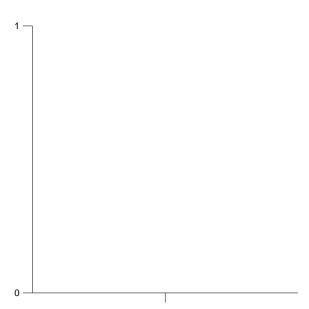
	% Total	% Answer	Count
Heterosexual/Straight	95.00%	95.00%	19
Lesbian or Gay	0.00%	0.00%	0
Bisexual	5.00%	5.00%	1
Prefer to self describe (please state below)	0.00%	0.00%	0
Prefer not to say	0.00%	0.00%	0
Total	100.00%	100.00%	20



Prefer to self describe

Prefer to self describe

Prefer to self describe, please tell us here.



There is no data to display for this question

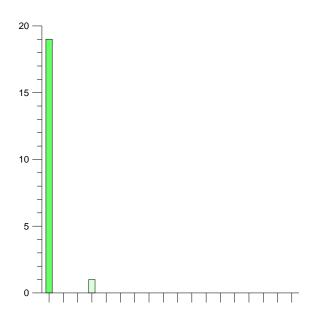
	% Total	% Answer	Count
[Responses]	0.00%	0%	0
[No Response]	100.00%		20
Total	100.00%	0%	20

Question responses: 0 (0.00%)



Ethnicity

What is your ethnic group



Question responses: 20 (100.00%)

	% Total	% Answer	Count
White			
English / Welsh / Scottish / Northern Irish / British	95.00%	95.00%	19
Irish	0.00%	0.00%	0
Gypsy or Irish Traveller	0.00%	0.00%	0
Any other White background	5.00%	5.00%	1
Mixed/Multiple Ethnic Groups			_
White and Black Caribbean	0.00%	0.00%	0
White and Black African	0.00%	0.00%	0
White and Asian	0.00%	0.00%	0
Any other Mixed background	0.00%	0.00%	0
Asian or Asian British			
Indian	0.00%	0.00%	0
Pakistani	0.00%	0.00%	0



Ethnicity

	% Total	% Answer	Count
Bangladeshi	0.00%	0.00%	0
Chinese	0.00%	0.00%	0
Any other Asian background	0.00%	0.00%	0
Black/African/Caribbean/Black British			
Caribbean	0.00%	0.00%	0
African	0.00%	0.00%	0
Any other Black background	0.00%	0.00%	0
Other Ethnic Group			
Arab	0.00%	0.00%	0
Any other ethnic group	0.00%	0.00%	0
Total	100.00%	100.00%	20

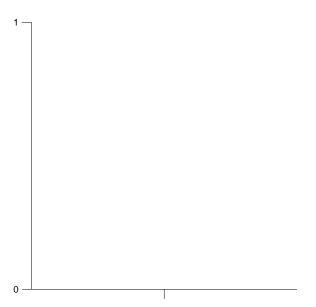


Other ethnicity

Question responses: 0 (0.00%)

The above ethnic groups are those categories used on the 2011 census. If you feel that these categories do not represent your ethnicity please use your preferred description here e.g. Polish

If you selected other, please write in your ethnic group in the box below



	% Total	% Answer	Count
[Responses]	0.00%	0%	0
[No Response]	100.00%		20
Total	100.00%	0%	20

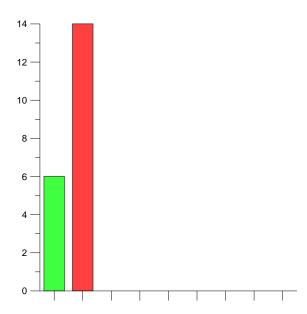
There is no data to display for this question



Religious belief

Religious belief

What is your religion?



Question responses: 20 (100.00%)

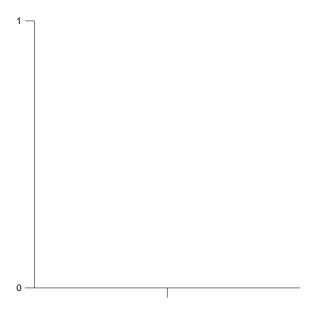
	% Total	% Answer	Count
No religion	30.00%	30.00%	6
Christian (including Church of England, Catholic, Protestant and all other Christian denominations)	70.00%	70.00%	14
Buddhist	0.00%	0.00%	0
Hindu	0.00%	0.00%	0
Jewish	0.00%	0.00%	0
Muslim	0.00%	0.00%	0
Sikh	0.00%	0.00%	0
Any other religion (please write your religion in the box below)	0.00%	0.00%	0
Prefer not to say	0.00%	0.00%	0
Total	100.00%	100.00%	20



Other religion

Question responses: 0 (0.00%)

Any other religion, please tell us here.



There is no data to display for this question

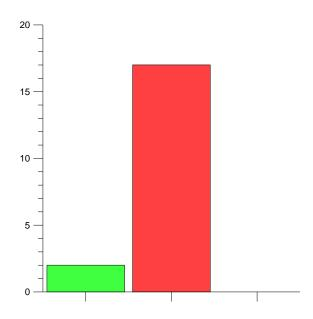
	% Total	% Answer	Count
[Responses]	0.00%	0%	0
No Response]	100.00%		20
Total	100.00%	0%	20



Disability

Disability

Do you consider yourself to have a disability?



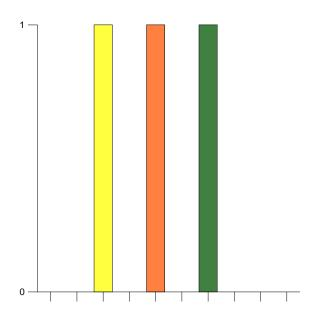
Question responses: 19 (95.00%)

	% Total	% Answer	Count
Yes	10.00%	10.53%	2
No	85.00%	89.47%	17
Prefer not to say	0.00%	0.00%	0
[No Response]	5.00%		1
Total	100.00%	100.00%	20



Impairment

How would you describe your disability?



Question responses: 2 (10.00%)

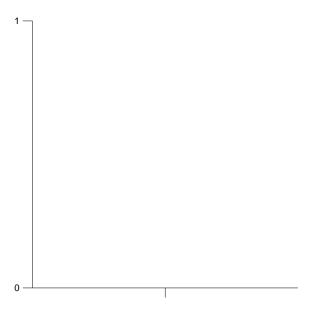
	% Total	% Answer	Frequency	Count
Visual impairment	0.00%	0.00%	0.00%	0
Speech impairment	0.00%	0.00%	0.00%	0
Hearing impairment	4.76%	33.33%	5.00%	1
Mobility (a wheelchair user)	0.00%	0.00%	0.00%	0
Mobility (not a wheelchair user)	4.76%	33.33%	5.00%	1
Mental health condition	0.00%	0.00%	0.00%	0
Long term medical condition	4.76%	33.33%	5.00%	1
Learning disability	0.00%	0.00%	0.00%	0
Hidden impairment	0.00%	0.00%	0.00%	0
Other	0.00%	0.00%	0.00%	0
[No Response]	85.71%		90.00%	18
Total	100.00%	100.00%	0%	21



Impairment other

Impairment other

Please specify disability



There is no data to display for this question

Question responses: 0 (0.00%)

	% Total	% Answer	Count
[Responses]	0.00%	0%	0
[No Response]	100.00%		20
Total	100.00%	0%	20